Title 40 CFR Part 191 Subparts B and C Compliance Recertification Application for the Waste Isolation Pilot Plant

## **Appendix SOTERM-2009 Actinide Chemistry Source Term**



## **United States Department of Energy** Waste Isolation Pilot Plant

Carlsbad Field Office Carlsbad, New Mexico

# Appendix SOTERM-2009 Actinide Chemistry Source Term

#### **Table of Contents**

SOTERM-1.0 Introduction	SOTERM-1
SOTERM-2.0 Expected WIPP Repository Conditions, Chemistry, and Processes	SOTERM-3
SOTERM-2.1 Ambient Geochemical Conditions	
SOTERM-2.2 Repository Conditions	SOTERM-3
SOTERM-2.2.1 Repository Pressure	SOTERM-5
SOTERM-2.2.2 Repository Temperature	
SOTERM-2.2.3 Water Content and Relative Humidity	SOTERM-5
SOTERM-2.2.4 Minimum Repository Brine Volume	
SOTERM-2.2.5 DRZ	
SOTERM-2.3 Repository Chemistry	
SOTERM-2.3.1 WIPP Brine	
SOTERM-2.3.2 Brine pH and pH Buffering	
SOTERM-2.3.3 Selected MgO Chemistry and Reactions	
SOTERM-2.3.4 Iron Chemistry and Corrosion	
SOTERM-2.3.5 Chemistry of Lead in the WIPP	
SOTERM-2.3.6 Organic Chelating Agents	
SOTERM-2.3.7 CPR in WIPP Waste	
SOTERM-2.4 Important Postemplacement Processes	
SOTERM-2.4.1 Microbial Effects in the WIPP	
SOTERM-2.4.2 Radiolysis Effects in the WIPP	SOTERM-23
SOTERM-2.5 Changes in WIPP Conditions since the CRA-2004 and the CRA-	
2004 PABC	
SOTERM-3.0 WIPP-Relevant Actinide Chemistry	
SOTERM-3.1 Actinide Inventory in the WIPP	
SOTERM-3.2 Thorium Chemistry	
SOTERM-3.2.1 Thorium Environmental Chemistry	SOTERM-33
SOTERM-3.2.2 WIPP-Specific Results since the CRA-2004 and the CRA-	
2004 PABC	
SOTERM-3.3 Uranium Chemistry	
SOTERM-3.3.1 Uranium Environmental Chemistry	SOTERM-38
SOTERM-3.3.2 WIPP-Specific Results since the CRA-2004 and the CRA-	
2004 PABC	
SOTERM-3.4 Neptunium Chemistry	
SOTERM-3.4.1 Neptunium Environmental Chemistry	.SOTERM-47
SOTERM-3.4.2 WIPP-Specific Results since the CRA-2004 and the CRA-	
2004 PABC	
SOTERM-3.5 Plutonium Chemistry	
SOTERM-3.5.1 Plutonium Environmental Chemistry	SOTERM-49
SOTERM-3.5.2 WIPP-Specific Results since the CRA-2004 and the CRA-	
2004 PABC	
SOTERM-3.6 Americium and Curium Chemistry	
SOTERM-3.6.1 Americium and Curium Environmental Chemistry	.SOTERM-55
SOTERM-3.6.2 WIPP-Specific Results since the CRA-2004 and the CRA-	
2004 PABC	
SOTERM-3.7 Complexation of Actinides by WIPP Organic Chelating Agents	.SOTERM-60

SOTERM-3.8 Actinide Colloids	.SOTERM-60
SOTERM-3.8.1 Actinide Colloids in the Environment	.SOTERM-61
SOTERM-3.8.2 WIPP-Specific Results since the CRA-2004 PABC	.SOTERM-63
SOTERM-3.9 Changes in Actinide Speciation Information since the CRA-2004	
and the CRA-2004 PABC	
SOTERM-4.0 Calculation of the WIPP Actinide Source Term	.SOTERM-66
SOTERM-4.1 Overview of WIPP Approach to Calculate Actinide Solubilities	SOTERM-67
SOTERM-4.2 Use of Oxidation-State-Invariant Analogs	
SOTERM-4.3 Actinide Inventory and Oxidation State Distribution in the WIPP.	SOTERM-69
SOTERM-4.4 Actinide Speciation Reactions Used in the FMT Model	SOTERM-70
SOTERM-4.4.1 The III Actinides: Pu(III), Am(III), Cm(III)	.SOTERM-71
SOTERM-4.4.2 The IV Actinides: Th(IV), U(IV), Pu(IV), Np(IV)	.SOTERM-71
SOTERM-4.4.3 The V Actinides: Np(V)	SOTERM-74
SOTERM-4.4.4 The VI Actinides: U(VI)	SOTERM-75
SOTERM-4.5 Calculations of Actinide Solubility Using the FMT Computer	
Code	
SOTERM-4.5.1 Pitzer Approach for High-Ionic-Strength Brines	SOTERM-76
SOTERM-4.5.2 Calculated Actinide Solubilities	SOTERM-77
SOTERM-4.6 Calculation of the Effects of Organic Ligands on Actinide	
Solubility	SOTERM-79
SOTERM-4.7 Calculation of Colloidal Contribution to Actinide Solution	
Concentrations	.SOTERM-80
SOTERM-5.0 Use of the Actinide Source Term in PA	.SOTERM-83
SOTERM-5.1 Simplifications	
SOTERM-5.1.1 Elements and Isotopes Modeled	
SOTERM-5.1.2 Use of Brine End Members	
SOTERM-5.1.3 Sampling of Uncertain Parameters	.SOTERM-85
SOTERM-5.1.4 Combining the Transport of Dissolved and Colloidal	
Species in the Salado	
SOTERM-5.2 Construction of the Source Term	
SOTERM-5.3 Example Calculation of Actinide Solubility	
SOTERM-5.4 Calculated Dissolved, Colloidal, and Total Actinide Solubilities	
SOTERM-6.0 References	.SOTERM-94

#### List of Figures

Figure SOTERM-1.	Molal H <sup>+</sup> Concentration Measured as a Function of Time	
	During the Solubility Experiments in 2.67 and 5.15 m	
	MgCl <sub>2</sub> Solution	SOTERM-12
Figure SOTERM-2.	Expected Dominant Actinide Oxidation States as a	
-	Function of the Standard Reduction Potential at $pH = 7$ in	
	Water That is in Equilibrium With Atmospheric CO <sub>2</sub>	SOTERM-23
Figure SOTERM-3.	NaCl Brine Radiolysis Species and Suggested Mechanism	
	of Production	SOTERM-25
Figure SOTERM-4.	Radiolytic Formation of Hypochlorite Ion in Solutions of	
-	Various NaCl Concentrations at a Constant Alpha Activity	

	of 37 GBq/L at pH~12 (Based on Data in Kelm, Pashalidis, and Kim 1999)	.SOTERM-25
Figure SOTERM-5.	Solubility of Amorphous Th(IV) Oxyhydroxide as a Function of Carbonate Concentration in 5 M for $pH = 2-8$	
	(A) and $pH = 8-13.5$ (B)	SOTERM-36
Figure SOTERM-6.	Solubility of $Th(OH)_4(am)$ Determined from	.501ERM-50
riguie SOTERNI-0.	Undersaturation in 0.5 NaCl, 5.0 M NaCl, and 2.5 M	
	MgCl <sub>2</sub>	SOTEDM 27
Figure SOTERM-7.	Reduction Potential Diagram for U at $pH = 0$ , 8, and 14	.501ERM-57
rigule SOTERNI-7.	(Based on Data in Morss, Edelstein, and Fuger 2006)	SOTEDM 29
Eiguro SOTEDM 8		.501EKW-50
Figure SOTERM-8.	Predominance Diagrams for U as a Function of Log $P_{O2}$	
	and pH: (A) Predominant Solid Phases; (B) Predominant	COTEDM 41
Electric COTEDM 0	Aqueous Species	.SOTERM-41
Figure SOTERM-9.	Solubility of UO <sub>2</sub> (s) as a Function of pH at 20–25 °C (68–	
	77 °F) in 1M NaCl (based on Neck and Kim 2001)	.501ERM-42
Figure SOTERM-10.	U(VI) Solubility in Carbonate-Free Brine Versus $pC_{H+}$ for	
	GWB (Top Curve) and ERDA-6 (Bottom Curve)	.SOTERM-45
Figure SOTERM-11.	Speciation Diagram for Plutonium in Carbonated Low-	
	Ionic-Strength Groundwater (Based on Data Presented in	
	Runde et al. 2002)	.SOTERM-50
Figure SOTERM-12.	Comparison of the Reactivity of Iron Powder and Iron	
	Coupon Towards Pu(VI)	.SOTERM-53
Figure SOTERM-13.	The Concentration of Pu as a Function of Time in the	
	Presence of Iron Powder, Iron Coupon, Ferric Oxide, and	
	Magnetite (Mixed Iron Oxide) (Reed et al. 2009)	.SOTERM-54
Figure SOTERM-14.	Redox Potential for Some Am Redox Couples (Silva et al.	
	1995, p. 74)	.SOTERM-55
Figure SOTERM-15.	Composite of Nd Solubility Trends Under All Conditions	
	Investigated (Borkowski et al. 2008)	.SOTERM-59
Figure SOTERM-16.	Predominant Am Species as a Function of pH and E <sub>h</sub> Based	
	on the Speciation Reactions (SOTERM.34) to	
	(SOTERM.47) (Richmann 2008)	.SOTERM-72
Figure SOTERM-17.	Predominant Species of Th as a Function of pH and Redox	
-	Conditions (Richmann 2008)	
Figure SOTERM-18.	Predominant Species Diagram for Np as a Function of pH	
C	and E <sub>h</sub> Based on the Np Speciation Data Reactions	
	(SOTERM.60) to (SOTERM.70) (Richmann 2008)	.SOTERM-75
Figure SOTERM-19.	Frequency Distribution of the Deviation of Experimental	
	log Solubility from Model-Predicted Value for all An(III)	
	Comparisons	SOTERM-86
Figure SOTERM-20	Frequency Distribution of the Deviation of Experimental	
1 15010 50 121011 201	log Solubility from Model-Predicted Value for all An(IV)	
	Comparisons	SOTERM-87
Figure SOTERM-21	Cumulative Distribution Function for the Humic-Acid	
1 15010 50 1 Little 21.	Proportionality Constant	SOTERM-88
	roportionanty Constant	.501 LIXIVI-00

#### List of Tables

Table SOTERM-1.	Summary of Current WIPP Chemistry Model Assumptions	
	(Leigh et al. 2005)	SOTERM-4
Table SOTERM-2.	Compositions of GWB and ERDA-6 Prior To and After	
	Equilibration with MgO (Brush et al. 2006)	SOTERM-8
Table SOTERM-3.	Redox Half-Reaction Potentials for Key Fe, Pb, Pu, and U	
	Reactions at 25 °C and I<1 (Morss, Edelstein, and Fuger	
	2006, Chapter 23)	SOTERM-15
Table SOTERM-4.	Concentrations of Organic Ligands in WIPP Brine	
	Calculated for Use in the CRA-2004 PABC (Brush and	
	Xiong 2005a)	SOTERM-18
Table SOTERM-5.	Apparent Stability Constants for Organic Ligands with	
	Selected Metals (National Institute of Standards and	
	Technology 2004)	SOTERM-18
Table SOTERM-6.	Overview of the WIPP PA View/Role and Relevant	
	Environmental Chemistry of the Key Actinide Species in	
	the WIPP (References for Each Actinide are Provided in	
	the Following Sections)	SOTERM-31
Table SOTERM-7.	WIPP Radionuclide Inventory (U.S. Department of Energy	
	2006) Decay-Corrected to 2002	SOTERM-32
Table SOTERM-8.	Total Amount (in Kilograms) of Key Waste Package	
	Components and Actinides Present in WIPP Panels 1 and 2	
	(Based on Data in Lucchini et al. 2007)	SOTERM-33
Table SOTERM-9.	Thermodynamic Stability Constants for Key Th Hydrolytic	
	Species	SOTERM-34
Table SOTERM-10.	Complexation Constants for Binary U(VI) Carbonate	
Table SOTERM-10.	1	
Table SOTERM-10. Table SOTERM-11.	Complexation Constants for Binary U(VI) Carbonate	SOTERM-43
	Complexation Constants for Binary U(VI) Carbonate Complexes at I = 0 M and 25 °C (Guillaumont et al. 2003) Solubility of U(VI) in High-Ionic-Strength Media Hydrolysis Constants of Am(III) (in Logarithmic Units)	.SOTERM-43 .SOTERM-46
Table SOTERM-11.	Complexation Constants for Binary U(VI) Carbonate Complexes at I = 0 M and 25 °C (Guillaumont et al. 2003) Solubility of U(VI) in High-Ionic-Strength Media	.SOTERM-43 .SOTERM-46
Table SOTERM-11.	Complexation Constants for Binary U(VI) Carbonate Complexes at I = 0 M and 25 °C (Guillaumont et al. 2003) Solubility of U(VI) in High-Ionic-Strength Media Hydrolysis Constants of Am(III) (in Logarithmic Units) Corresponding to Equation (SOTERM.30)	.SOTERM-43 .SOTERM-46
Table SOTERM-11. Table SOTERM-12.	Complexation Constants for Binary U(VI) Carbonate Complexes at I = 0 M and 25 °C (Guillaumont et al. 2003) Solubility of U(VI) in High-Ionic-Strength Media Hydrolysis Constants of Am(III) (in Logarithmic Units) Corresponding to Equation (SOTERM.30)	.SOTERM-43 .SOTERM-46
Table SOTERM-11. Table SOTERM-12. Table SOTERM-13.	Complexation Constants for Binary U(VI) Carbonate Complexes at I = 0 M and 25 °C (Guillaumont et al. 2003) Solubility of U(VI) in High-Ionic-Strength Media Hydrolysis Constants of Am(III) (in Logarithmic Units) Corresponding to Equation (SOTERM.30) Apparent Stability Constants for the Complexation of Organic Ligands with Actinides in NaCl Media (Choppin et al. 1999)	.SOTERM-43 .SOTERM-46 .SOTERM-57 .SOTERM-60
Table SOTERM-11. Table SOTERM-12. Table SOTERM-13.	Complexation Constants for Binary U(VI) Carbonate Complexes at I = 0 M and 25 °C (Guillaumont et al. 2003) Solubility of U(VI) in High-Ionic-Strength Media Hydrolysis Constants of Am(III) (in Logarithmic Units) Corresponding to Equation (SOTERM.30) Apparent Stability Constants for the Complexation of Organic Ligands with Actinides in NaCl Media (Choppin et	.SOTERM-43 .SOTERM-46 .SOTERM-57 .SOTERM-60
Table SOTERM-11. Table SOTERM-12. Table SOTERM-13.	Complexation Constants for Binary U(VI) Carbonate Complexes at I = 0 M and 25 °C (Guillaumont et al. 2003) Solubility of U(VI) in High-Ionic-Strength Media Hydrolysis Constants of Am(III) (in Logarithmic Units) Corresponding to Equation (SOTERM.30) Apparent Stability Constants for the Complexation of Organic Ligands with Actinides in NaCl Media (Choppin et al. 1999) List of Documents and Reports that Support the CRA-2004	.SOTERM-43 .SOTERM-46 .SOTERM-57 .SOTERM-60
Table SOTERM-11. Table SOTERM-12. Table SOTERM-13.	Complexation Constants for Binary U(VI) Carbonate Complexes at I = 0 M and 25 °C (Guillaumont et al. 2003) Solubility of U(VI) in High-Ionic-Strength Media Hydrolysis Constants of Am(III) (in Logarithmic Units) Corresponding to Equation (SOTERM.30) Apparent Stability Constants for the Complexation of Organic Ligands with Actinides in NaCl Media (Choppin et al. 1999) List of Documents and Reports that Support the CRA-2004 PABC	.SOTERM-43 .SOTERM-46 .SOTERM-57 .SOTERM-60
Table SOTERM-11. Table SOTERM-12. Table SOTERM-13. Table SOTERM-14.	Complexation Constants for Binary U(VI) Carbonate Complexes at I = 0 M and 25 °C (Guillaumont et al. 2003) Solubility of U(VI) in High-Ionic-Strength Media Hydrolysis Constants of Am(III) (in Logarithmic Units) Corresponding to Equation (SOTERM.30) Apparent Stability Constants for the Complexation of Organic Ligands with Actinides in NaCl Media (Choppin et al. 1999) List of Documents and Reports that Support the CRA-2004 PABC	.SOTERM-43 .SOTERM-46 .SOTERM-57 .SOTERM-60 .SOTERM-66
Table SOTERM-11. Table SOTERM-12. Table SOTERM-13. Table SOTERM-14.	Complexation Constants for Binary U(VI) Carbonate Complexes at I = 0 M and 25 °C (Guillaumont et al. 2003) Solubility of U(VI) in High-Ionic-Strength Media Hydrolysis Constants of Am(III) (in Logarithmic Units) Corresponding to Equation (SOTERM.30) Apparent Stability Constants for the Complexation of Organic Ligands with Actinides in NaCl Media (Choppin et al. 1999) List of Documents and Reports that Support the CRA-2004 PABC WIPP Radionuclide Inventory at Closure (in 2033) Used in	.SOTERM-43 .SOTERM-46 .SOTERM-57 .SOTERM-60 .SOTERM-66
Table SOTERM-11. Table SOTERM-12. Table SOTERM-13. Table SOTERM-14. Table SOTERM-15.	Complexation Constants for Binary U(VI) Carbonate Complexes at I = 0 M and 25 °C (Guillaumont et al. 2003) Solubility of U(VI) in High-Ionic-Strength Media Hydrolysis Constants of Am(III) (in Logarithmic Units) Corresponding to Equation (SOTERM.30) Apparent Stability Constants for the Complexation of Organic Ligands with Actinides in NaCl Media (Choppin et al. 1999) List of Documents and Reports that Support the CRA-2004 PABC WIPP Radionuclide Inventory at Closure (in 2033) Used in PABC-2005 Calculations (Leigh, Trone, and Fox 2005) Oxidation States of the Actinides in the WIPP as Used in	.SOTERM-43 .SOTERM-46 .SOTERM-57 .SOTERM-60 .SOTERM-66 .SOTERM-69
Table SOTERM-11. Table SOTERM-12. Table SOTERM-13. Table SOTERM-14. Table SOTERM-15.	Complexation Constants for Binary U(VI) Carbonate Complexes at I = 0 M and 25 °C (Guillaumont et al. 2003) Solubility of U(VI) in High-Ionic-Strength Media Hydrolysis Constants of Am(III) (in Logarithmic Units) Corresponding to Equation (SOTERM.30) Apparent Stability Constants for the Complexation of Organic Ligands with Actinides in NaCl Media (Choppin et al. 1999) List of Documents and Reports that Support the CRA-2004 PABC WIPP Radionuclide Inventory at Closure (in 2033) Used in PABC-2005 Calculations (Leigh, Trone, and Fox 2005) Oxidation States of the Actinides in the WIPP as Used in the CRA-2004 PABC	.SOTERM-43 .SOTERM-46 .SOTERM-57 .SOTERM-60 .SOTERM-66 .SOTERM-69
Table SOTERM-11. Table SOTERM-12. Table SOTERM-13. Table SOTERM-14. Table SOTERM-15. Table SOTERM-16.	Complexation Constants for Binary U(VI) Carbonate Complexes at I = 0 M and 25 °C (Guillaumont et al. 2003) Solubility of U(VI) in High-Ionic-Strength Media Hydrolysis Constants of Am(III) (in Logarithmic Units) Corresponding to Equation (SOTERM.30) Apparent Stability Constants for the Complexation of Organic Ligands with Actinides in NaCl Media (Choppin et al. 1999) List of Documents and Reports that Support the CRA-2004 PABC WIPP Radionuclide Inventory at Closure (in 2033) Used in PABC-2005 Calculations (Leigh, Trone, and Fox 2005) Oxidation States of the Actinides in the WIPP as Used in the CRA-2004 PABC Solubilities of the Oxidation-State Analogs (M) with MgO	SOTERM-43 SOTERM-46 SOTERM-57 SOTERM-60 SOTERM-66 SOTERM-69 SOTERM-70
Table SOTERM-11. Table SOTERM-12. Table SOTERM-13. Table SOTERM-14. Table SOTERM-15. Table SOTERM-16.	Complexation Constants for Binary U(VI) Carbonate Complexes at I = 0 M and 25 °C (Guillaumont et al. 2003) Solubility of U(VI) in High-Ionic-Strength Media Hydrolysis Constants of Am(III) (in Logarithmic Units) Corresponding to Equation (SOTERM.30) Apparent Stability Constants for the Complexation of Organic Ligands with Actinides in NaCl Media (Choppin et al. 1999) List of Documents and Reports that Support the CRA-2004 PABC WIPP Radionuclide Inventory at Closure (in 2033) Used in PABC-2005 Calculations (Leigh, Trone, and Fox 2005) Oxidation States of the Actinides in the WIPP as Used in the CRA-2004 PABC Solubilities of the Oxidation-State Analogs (M) with MgO Backfill Calculated for the CRA-2004 PABC (Brush 2005)	SOTERM-43 SOTERM-46 SOTERM-57 SOTERM-60 SOTERM-66 SOTERM-69 SOTERM-70
Table SOTERM-11. Table SOTERM-12. Table SOTERM-13. Table SOTERM-14. Table SOTERM-15. Table SOTERM-16. Table SOTERM-17.	Complexation Constants for Binary U(VI) Carbonate Complexes at I = 0 M and 25 °C (Guillaumont et al. 2003) Solubility of U(VI) in High-Ionic-Strength Media Hydrolysis Constants of Am(III) (in Logarithmic Units) Corresponding to Equation (SOTERM.30) Apparent Stability Constants for the Complexation of Organic Ligands with Actinides in NaCl Media (Choppin et al. 1999) List of Documents and Reports that Support the CRA-2004 PABC WIPP Radionuclide Inventory at Closure (in 2033) Used in PABC-2005 Calculations (Leigh, Trone, and Fox 2005) Oxidation States of the Actinides in the WIPP as Used in the CRA-2004 PABC Solubilities of the Oxidation-State Analogs (M) with MgO Backfill Calculated for the CRA-2004 PABC (Brush 2005) Historical Actinide Solubilities (M) Calculated (III, IV, and	SOTERM-43 SOTERM-46 SOTERM-57 SOTERM-60 SOTERM-66 SOTERM-69 SOTERM-70
Table SOTERM-11. Table SOTERM-12. Table SOTERM-13. Table SOTERM-14. Table SOTERM-15. Table SOTERM-16. Table SOTERM-17.	Complexation Constants for Binary U(VI) Carbonate Complexes at I = 0 M and 25 °C (Guillaumont et al. 2003) Solubility of U(VI) in High-Ionic-Strength Media Hydrolysis Constants of Am(III) (in Logarithmic Units) Corresponding to Equation (SOTERM.30) Apparent Stability Constants for the Complexation of Organic Ligands with Actinides in NaCl Media (Choppin et al. 1999) List of Documents and Reports that Support the CRA-2004 PABC WIPP Radionuclide Inventory at Closure (in 2033) Used in PABC-2005 Calculations (Leigh, Trone, and Fox 2005) Oxidation States of the Actinides in the WIPP as Used in the CRA-2004 PABC Solubilities of the Oxidation-State Analogs (M) with MgO Backfill Calculated for the CRA-2004 PABC (Brush 2005) Historical Actinide Solubilities (M) Calculated (III, IV, and V) or Estimated (VI) for the CRA-2004 PA, the CCA	SOTERM-43 SOTERM-46 SOTERM-57 SOTERM-60 SOTERM-66 SOTERM-69 SOTERM-70 SOTERM-78
Table SOTERM-11. Table SOTERM-12. Table SOTERM-13. Table SOTERM-14. Table SOTERM-15. Table SOTERM-16. Table SOTERM-17. Table SOTERM-17.	Complexation Constants for Binary U(VI) Carbonate Complexes at I = 0 M and 25 °C (Guillaumont et al. 2003) Solubility of U(VI) in High-Ionic-Strength Media Hydrolysis Constants of Am(III) (in Logarithmic Units) Corresponding to Equation (SOTERM.30) Apparent Stability Constants for the Complexation of Organic Ligands with Actinides in NaCl Media (Choppin et al. 1999) List of Documents and Reports that Support the CRA-2004 PABC WIPP Radionuclide Inventory at Closure (in 2033) Used in PABC-2005 Calculations (Leigh, Trone, and Fox 2005) Oxidation States of the Actinides in the WIPP as Used in the CRA-2004 PABC Solubilities of the Oxidation-State Analogs (M) with MgO Backfill Calculated for the CRA-2004 PABC (Brush 2005) Historical Actinide Solubilities (M) Calculated (III, IV, and V) or Estimated (VI) for the CRA-2004 PA, the CCA PAVT and the CCA PA (U.S. Department of Energy 2004)	SOTERM-43 SOTERM-46 SOTERM-57 SOTERM-60 SOTERM-66 SOTERM-69 SOTERM-70 SOTERM-78
Table SOTERM-11. Table SOTERM-12. Table SOTERM-13. Table SOTERM-14. Table SOTERM-15. Table SOTERM-16. Table SOTERM-17.	Complexation Constants for Binary U(VI) Carbonate Complexes at I = 0 M and 25 °C (Guillaumont et al. 2003) Solubility of U(VI) in High-Ionic-Strength Media Hydrolysis Constants of Am(III) (in Logarithmic Units) Corresponding to Equation (SOTERM.30) Apparent Stability Constants for the Complexation of Organic Ligands with Actinides in NaCl Media (Choppin et al. 1999) List of Documents and Reports that Support the CRA-2004 PABC WIPP Radionuclide Inventory at Closure (in 2033) Used in PABC-2005 Calculations (Leigh, Trone, and Fox 2005) Oxidation States of the Actinides in the WIPP as Used in the CRA-2004 PABC Solubilities of the Oxidation-State Analogs (M) with MgO Backfill Calculated for the CRA-2004 PABC (Brush 2005) Historical Actinide Solubilities (M) Calculated (III, IV, and V) or Estimated (VI) for the CRA-2004 PA, the CCA	SOTERM-43 SOTERM-46 SOTERM-57 SOTERM-60 SOTERM-66 SOTERM-69 SOTERM-70 SOTERM-78

Table SOTERM-20.	Classification of Four Colloid Types Considered by WIPP	
	PA	.SOTERM-80
Table SOTERM-21.	Material and Property Names for Colloidal Parameters	.SOTERM-81
Table SOTERM-22.	Colloid Concentration Factors (The CRA-2004, Appendix	
	PA, Attachment SOTERM)	.SOTERM-82
Table SOTERM-23.	Actinide Concentration or Maximum Concentration Due to	
	Colloidal Enhanced Solution Concentrations (Garner and	
	Leigh 2005)	.SOTERM-82
Table SOTERM-24.	WIPP PA Modeling Scenarios for the CRA-2004 PABC	
	(Garner and Leigh 2005; Leigh et al. 2005)	.SOTERM-84
Table SOTERM-25.	Concentrations (M) of Dissolved, Colloidal, and Total	
	Mobile Actinides Obtained Using Median Parameter	
	Values for the CCA PAVT and CRA-2004 PABC <sup>a</sup>	.SOTERM-92

#### Acronyms and Abbreviations

%	percent
α	alpha particle
a <sub>c</sub>	activity of a chemical species
μm	micrometer, micron
ACP	LANL-CO Actinide Chemistry Project
am	amorphous
AP	Analysis Plan
aq	aqueous
ASTP	Actinide Source Term Program
atm	atmosphere
β	(apparent) stability constant, or beta particle
Bq	becquerel
BRAGFLO	Brine and Gas Flow code
CAPHUM	maximum (cap) concentration of actinide associated with mobile humic colloids
CAPMIC	maximum concentrations of actinides that could be associated with microbes
CCA	Compliance Certification Application
Ci	Curie
$cm^{-1}$	per centimeter
CN	coordination number
coll	colloid
conc	concentration
CONCINT	concentration of actinide associated with mobile actinide intrinsic colloids
CONCMIN	concentration of actinide associated with mobile mineral fragment colloids
CPR	cellulosic, plastic, and rubber
$C_{Pu}$	maximum concentration of all combined isotopes of Pu
cr	crystalline phase
CRA	Compliance Recertification Application
DBR	direct brine release
D-H	Debye-Hückel theory
DOE	U.S. Department of Energy
DRZ	disturbed rock zone

EDTA	ethylenediaminetetraacetic acid
EPA	U.S. Environmental Protection Agency
EQ3/6	software package for geochemical modeling of aqueous systems
eV	electron volt
EXAFS	Extended X-Ray Absorption Fine Structure
$f_{\text{CO}_2}$	fugacity of carbon dioxide
FMT	Fracture-Matrix Transport
ft	feet
γ	gamma radiation or activity coefficient
g	gaseous, or gram
g/mL	gram per milliliter
GBq	giga becquerel
GWB	Generic Weep Brine, a synthetic brine representative of fluids in Salado brine reservoirs
h	hours
Ι	ionic strength
Κ	degree Kelvin or stability constant
kg	kilogram
K <sub>sp</sub>	solubility product
L	liter
LANL	Los Alamos National Laboratory
LET	Linear Energy Transfer
log	logarithm
$\log_{10}$	logarithm base 10
m	meter, molal
М	mole per liter
$m^2$	square meter
$m^3$	cubic meter
mg/L	milligram per liter
mL	milliliter
mM	millimole per liter
mol	mole
molec	molecule

MPa	megapascal
Ν	degree of polymerization number
N <sub>A</sub>	Avogadro's number
NIST	National Institute of Standards and Technology
nm	nanometer
NUTS	Nuclide Transport System code
orgs	organics
OXSTAT	oxidation state parameter
PA	Performance Assessment
PABC	Performance Assessment Baseline Calculation
PAVT	Performance Assessment Verification Test
$pC_{H^+}$ or $pcH$	Negative logarithm of $H^+$ concentration in moles per liter
pCO <sub>2</sub>	Partial pressure of carbon dioxide
pН	negative logarithm of $H^+$ activity
$pH_{obs}$	negative logarithm of $H^+$ activity measured
PHUMCIM	Proportionality constant for concentration of actinides associated with mobile humic colloids, in Castile brine
PHUMOXn	Proportionality constant for humic colloids and actinides in the +n oxidation state
PHUMSIM	Proportionality constant for concentration of actinides associated with mobile humic colloids, in Salado brine
pK <sub>a</sub>	negative logarithm of the dissociation constant of an acid
pm	picometer
pmH	negative logarithm of $H^+$ concentration in molal
P <sub>O2</sub>	partial pressure of molecular oxygen
PROPMIC	proportionality constant describing the amount of actinide element bound to mobile microbes
RH	relative humidity
S	solid or second
SECOTP2D	computer program that simulates single or multiple component radionuclide transport in fractures or granular aquifers
SEM	scanning electron microscope
SNL	Sandia National Laboratories
SOTERM	WIPP Actinide Source Term
SPC	Salado Primary Constituents

t <sub>1/2</sub>	half-life
TDS	total dissolved solid
TRU	transuranic
TWBIR	Transuranic Waste Baseline Inventory Report
V	volt, or vanadium
W	with
WIPP	Waste Isolation Pilot Plant
WWIS	WIPP Waste Information System
XANES	X-Ray Absorption Near Edge Structure
XRD	X-Ray Diffraction
yr	year

#### **Elements and Chemical Compounds**

Am	Americium
Am(III)	Americium in the +3 oxidation state
Am(IV)	Americium in the +4 oxidation state
Am(V)	Americium in the +5 oxidation state
Am(VI)	Americium in the +6 oxidation state
Am <sup>2+</sup>	Americium cation - Aqueous form of the americium in the +2 oxidation state that only exists as a transient
Am <sup>3+</sup>	Americium cation - Aqueous form of the americium in the +3 oxidation state
Am <sup>4+</sup>	Americium cation - Aqueous form of the americium in the +4 oxidation state
$\operatorname{Am}(\operatorname{CO}_3)_n^{(3-2n)}$	Americium (III) carbonate complex with n=1, 2, or 3
AmCO <sub>3</sub> OH	Americium (III) carbonato hydroxide
$\text{AmO}_2^+$	Americium oxo-cation – Aqueous form of the americium in the +5 oxidation state
$\text{AmO}_2^{2+}$	Americium oxo-cation – Aqueous form of the americium in the +6 oxidation state
AmO <sub>2</sub> OH	Americium (V) oxide hydroxide
AmOH <sup>2+</sup>	Americium (III) hydroxide cation – (1:1) complex
$Am(OH)_2^+$	Americium (III) hydroxide cation $-(1:2)$ complex
Am(OH) <sub>3</sub>	Americium hydroxide
AmPO <sub>4</sub>	Americium (III) phosphate
Am(SO <sub>4</sub> ) <sub>n</sub> <sup>(3-2n)</sup>	Americium (III) sulfate complex with $n = 1$ or 2
[An] <sub>p</sub>	Concentration of an adsorbed actinide element (mol/particle)
An	Actinide
An(III)	General actinide in the +3 oxidation state
An(IV)	General actinide in the +4 oxidation state
An(V)	General actinide in the +5 oxidation state
An(VI)	General actinide in the +6 oxidation state
An <sup>3+</sup>	Aqueous form of the actinide in the +3 oxidation state
An <sup>4+</sup>	Aqueous form of the actinide in the +4 oxidation state
An <sup>n+</sup>	Aqueous form of the actinide in the +n oxidation state
$An_2(CO_3)_3$	Actinide (III) carbonate – (2:3) complex

$An_2(CO_3)_2^{2+}$	Actinide (III) carbonate iaon – (2:2) complex	
$AnB_4O_7^+$	Actinide (III) tetraborate ion $-(1:1)$ complex	
$AnCl^{2+}$	Actinide (III) chloride ion $-(1:1)$ complex	
$An(CO_3)^+$	Actinide (III) carbonate ion $-(1:1)$ complex	
$An(CO_3)_2$	Actinide (III) carbonate ion $-(1:2)$ complex	
$An(CO_3)_3^{3-}$	Actinide (III) carbonate ion $-(1:3)$ complex	
AnCO <sub>3</sub> OH	Actinide (III) carbonate hydroxide	
AnL <sup>(n+m)</sup>	Complex of an actinide with a charge n and an organic ligand L with a charge m	
$An(V)O_2^+$ or $AnO_2^+$	Aqueous form of the actinide in the +5 oxidation state	
$An(VI)O_2^{2+} \text{ or } AnO_2^{2+}$	Aqueous form of the actinide in the +6 oxidation state	
AnOH <sup>2+</sup>	Actinide (III) hydroxide cation – (1:1) complex	
An(OH) <sub>3</sub>	Hydroxide of the actinide (III)	
AnPO <sub>4</sub>	Actinide (III) phosphate	
$AnSO_4^+$	Actinide (III) sulfate ion $-(1:1)$ complex	
B <sub>3</sub> O <sub>3</sub> (OH) <sub>4</sub>	Hydroxy polynuclear form of boric acid	
$B_4O_7^{2-}$	Tetraborate anion	
$B(OH)_{x}^{3-x}$	Hydroxyborate ions	
Ba <sup>2+</sup>	Barium cation	
Br	Bromide anion	
[C]	Concentration of species C in solution	
$[C_{\theta}]$	Concentration of a chosen standard state	
С	Carbon or concentration	
$C_{6}H_{10}O_{5}$	Cellulose	
$CH_4$	Methane	
CH <sub>3</sub> CO <sub>2</sub>	Acetate anion	
$(CH_2CO_2)_2C(OH)(CO_2)^{3-}$ Citrate anion		
$(CH_2CO_2)_2N(CH_2)N(CH_2)N(C$	$CH_2CO_2)_2^{4-}$ Ethylenediaminetetraacetate (EDTA) anion	
$C_2O_4^{2-}$	Oxalate anion	
Ca <sup>2+</sup>	Calcium cation	
CaCl <sub>2</sub>	Calcium chloride	
CaCO <sub>3</sub>	Calcium carbonate	
$CaMg(CO_3)_2$	Dolomite, calcium magnesium carbonate	

CaO	Calcium oxide	
$Ca_4[Pu(OH)_8]^{4+}$	Calcium plutonium (IV) hydroxide cation complex	
CaSO <sub>4</sub>	Anhydrite, calcium sulfate	
CaSO <sub>4</sub> ·2H <sub>2</sub> O	Gypsum, hydrated calcium sulfate	
$\operatorname{Ca}_4[\operatorname{Th}(\operatorname{OH})_8]^{4+}$	Calcium thorium (IV) hydroxide cation complex	
CeO <sub>2</sub>	Cerium dioxide	
Cl	Chlorine	
Cl	Chloride ion	
$Cl_2$	Chlorine	
$Cl_2^-$	Chlorine free radical	
Cl <sub>3</sub>	Chlorine anion	
ClBr	Chloride bromide radical	
ClO	Hypochlorite anion	
ClO <sub>2</sub>	Chlorite anion	
ClO <sub>3</sub>	Chlorate anion	
ClO <sub>4</sub>	Perchlorate anion	
Cm	Curium	
Cm(III)	Curium in the +3 oxidation state	
Cm(IV)	Curium in the +4 oxidation state	
Cm <sup>3+</sup>	Curium cation – Aqueous form of the curium at the +3 oxidation state	
$CO_2$	Carbon dioxide	
CO <sub>3</sub> <sup>2-</sup>	Carbonate anion	
Cr	Chromium	
Cs	Cesium	
Cu	Copper	
F	Fluoride	
Fe	Iron	
Fe(0)	Zero-valent iron	
FeCl <sub>4</sub> <sup>2-</sup>	Iron (II) tetrachloride anion	
FeCO <sub>3</sub>	Iron (II) carbonate, ferrous carbonate	
Fe <sub>3</sub> O <sub>4</sub>	Magnetite, iron (II,III) oxide	
Fe <sup>2+</sup>	Aqueous form of the iron in the +2 oxidation state, ferrous anion	

Fe <sup>3+</sup>	Aqueous form of the iron in the +3 oxidation state, ferric anion		
Fe(II)	Iron in the +2 oxidation state		
Fe(III)	Iron in the +3 oxidation state		
Fe(OH) <sub>3</sub>	Ferric hydroxide		
$Fe(OH)_2 \cdot (x-2)H_2O$	Hydrated ferrous hydroxide		
FeOOH	Goethite, iron oxide hydroxide		
FeS	Iron (II) sulfide		
Н	Hydrogen		
$\mathrm{H}^+$	Hydrogen cation		
H <sub>2</sub>	Hydrogen		
HA	Humic acid		
HAal-LBr	Aliphatic humic acid isolated from sediments collected from Lake Bradford, Florida, prepared by Florida State University		
HAar-Gor	Aromatic humic acid isolated from groundwaters near Gorleben, Germany, obtained from Professor JI. Kim, Institut für Radiochemie, München		
HClO <sub>4</sub>	Perchloric acid		
hmag.	Hydromagnesite		
HPO <sub>4</sub> <sup>2-</sup>	Hydrogenphosphate anion		
HCO <sub>3</sub>	Bicarbonate anion, hydrogen carbonate anion		
H <sub>2</sub> O	Water		
$H_2O_2$	Hydrogen peroxide		
HOBr	Hypobromous acid		
HOCI	Hypochlorous acid		
$H_2PO_4^-$	Dihydrogen phosphate anion		
H <sub>2</sub> S	Hydrogen sulfide		
Κ	Potassium		
$\mathbf{K}^+$	Potassium cation		
K <sub>2</sub> MgCa <sub>2</sub> (SO <sub>4</sub> ) <sub>4</sub> ·2H <sub>2</sub> O	Polyhalite		
KNpO <sub>2</sub> CO <sub>3</sub> ·2H <sub>2</sub> O	Hydrated potassium neptunium (V) carbonate – (1:1:1) complex		
K <sub>3</sub> NpO <sub>2</sub> (CO <sub>3</sub> ) <sub>2</sub> ·0.5H <sub>2</sub> O	Hydrated potassium neptunium (V) carbonate – (3:1:2) complex		
K <sub>2</sub> SO <sub>4</sub>	Potassium sulfate		
$K_2U_2O_7$	Potassium diuranate		

mag.	Magnesite
Mg	Magnesium
$Mg^{2+}$	Magnesium cation
MgCl <sub>2</sub>	Magnesium chloride
Mg <sub>3</sub> (OH) <sub>5</sub> Cl·4H <sub>2</sub> O	Magnesium chloride hydroxide hydrate
MgCO <sub>3</sub>	Magnesite, magnesium carbonate
$Mg_5(CO_3)_4(OH)_2 \cdot 4H_2C$	) Hydromagnesite
Mg <sub>2</sub> (OH) <sub>3</sub> Cl·4H <sub>2</sub> O	Magnesium chloride hydroxide hydrate, magnesium oxychloride
MgO	Periclase, magnesium oxide
Mg(OH) <sub>2</sub>	Brucite, magnesium hydroxide
Mn	Manganese
$N_2$	Nitrogen
Na	Sodium
Na <sup>+</sup>	Sodium cation
$Na_2SO_4$	Sodium sulfate
$Na_2S_2O_4$	Sodium hydrosulfite
NaAm(CO <sub>3</sub> ) <sub>2</sub>	Sodium americium (III) carbonate
NaCl	Halite, sodium chloride
NaNpO <sub>2</sub> CO <sub>3</sub> ·3.5H <sub>2</sub> O	Hydrated sodium neptunium (V) carbonate – (1:1:1) complex
Na <sub>3</sub> NpO <sub>2</sub> (CO <sub>3</sub> ) <sub>2</sub>	Sodium neptunium (V) carbonate – (3:1:2) complex
NaOH	Sodium hydroxide
NaUO <sub>2</sub> O(OH) H <sub>2</sub> O	Clarkeite, sodium uranate
$Na_2U_2O_7 \cdot xH_2O$	Sodium diuranate hydrate
Nd	Neodymium
Nd(III)	Neodymium in the +3 oxidation state
Nd(OH) <sub>3</sub>	Neodymium (III) hydroxide
Ni	Nickel
Ni <sup>2+</sup>	Nickel (II) cation
Np	Neptunium
Np(IV)	Neptunium in the +4 oxidation state
Np(V)	Neptunium in the +5 oxidation state
Np(VI)	Neptunium in the +6 oxidation state

Np <sup>4+</sup>	Neptunium cation – Aqueous form of the neptunium at the +4 oxidation state	
$NpO_2^+$ or $Np(V)O_2^+$	Neptunyl cation – Aqueous form of the neptunium at the +5 oxidation state	
$NpO_2^{2+}$ or $Np(VI)O_2^{2+}$	<sup>+</sup> Neptunyl cation – Aqueous form of the neptunium at the +6 oxidation state	
NpO <sub>2</sub> CO <sub>3</sub>	Neptunium (V) carbonate ion $-(1:1)$ complex	
$NpO_2(CO_3)_2^{3-1}$	Neptunium (V) carbonate ion $-(1:2)$ complex	
NpO <sub>2</sub> (CO <sub>3</sub> ) <sub>3</sub> <sup>5-</sup>	Neptunium (V) carbonate ion $-(1:3)$ complex	
NpO <sub>2</sub> OH	Neptunium (V) hydroxide	
NpO <sub>2</sub> (OH) <sub>2</sub>	Neptunium (V) hydroxide ion $-(1:2)$ complex	
NO <sub>3</sub> <sup>-</sup>	Nitrate anion	
Ns	Adsorption site density (sites/nm <sup>2</sup> )	
0	Oxygen	
$O_2$	Molecular oxygen	
OBr⁻	Hypobromite anion	
OCl	Hypochlorite anion	
OH	Hydroxide anion	
OH·	Hydroxyl radical	
Pb	Lead	
Pb(0)	Zero-valent lead	
Pb(II)	Lead in the +2 oxidation state	
$Pb^{2+}$	Lead cation – Aqueous form of the lead at the +2 oxidation state	
$Pb^{4+}$	Lead cation – Aqueous form of the lead at the +4 oxidation state	
PbCl <sub>2</sub>	Lead (II) chloride	
PbCO <sub>3</sub>	Lead (II) carbonate	
$[Pb_6O(OH)_6]^{4+}$	Lead (II) polyoxyhydroxide cation	
PbO	Lead (II) oxide	
PO4 <sup>3-</sup>	Phosphate anion	
(PbOH) <sub>2</sub> CO <sub>3</sub>	Lead (II) hydroxide carbonate	
PbS	Lead (II) sulfide	
PbSO <sub>4</sub>	Lead (II) sulfate	
Pu	Plutonium	

Pu(III)	Plutonium in the +3 oxidation state
Pu(IV)	Plutonium in the +4 oxidation state
Pu(V)	Plutonium in the +5 oxidation state
Pu(VI)	Plutonium in the +6 oxidation state
Pu(VII)	Plutonium in the +7 oxidation state
Pu <sup>3+</sup>	Plutonium cation – Aqueous form of the plutonium at the +3 oxidation state
Pu <sup>4+</sup>	Plutonium cation – Aqueous form of the plutonium at the +4 oxidation state
$Pu(CO_3)^+$	Plutonium (III) carbonate ion $-(1:1)$ complex
$Pu(CO_3)_2$	Plutonium (III) carbonate ion $-(1:2)$ complex
$Pu(CO_3)_3^{3-1}$	Plutonium (III) carbonate ion $-(1:3)$ complex
$PuF_2^{2+}$	Plutonium (IV) fluoride cation
PuO <sub>2</sub>	Plutonium (IV) dioxide
$PuO_{2+x}$	Oxidized plutonium (IV) dioxide
PuO <sub>2</sub> CO <sub>3</sub>	Plutonium (VI) carbonate
$PuO_2CO_3^-$	Plutonium (V) carbonate ion $-(1:1)$ complex
$PuO_2(CO_3)_2^{3-}$	Plutonium (V) carbonate ion $-(1:2)$ complex
$PuO_2(CO_3)_2^{2-}$	Plutonium (VI) carbonate ion $-(1:2)$ complex
$PuO_2(CO_3)_3^{4-}$	Plutonium (VI) carbonate ion $-(1:3)$ complex
$PuO_2F^+$	Plutonium (VI) oxofluoride cation
$PuO_2^+$ or $Pu(V)O_2^+$	Plutonyl cation – Aqueous form of the plutonium at the +5 oxidation state
$PuO_2^{2+}$ or $Pu(VI)O_2^{2+}$	Plutonyl cation – Aqueous form of the plutonium at the +6 oxidation state
PuO <sub>3</sub> ·xH <sub>2</sub> O	Plutonium (VI) trioxide-hydrate
PuOH <sup>3+</sup>	Plutonium (IV) hydroxide cation – (1:1) complex
$Pu(OH)_2^{2+}$	Plutonium (IV) hydroxide cation – (1:2) complex
$Pu(OH)_3^+$	Plutonium (IV) hydroxide cation – (1:3) complex
Pu(OH) <sub>4</sub>	Plutonium (IV) hydroxide
$\left[Pu(H_2O)_m\right]^{n+}$	Hydrolysis complex of plutonium
$[Pu(O)Pu(O)Pu(O)]_n$	Plutonium polymer
Ra	Radium
S <sup>2-</sup>	Sulfide anion

SO4 <sup>2-</sup>	Sulfate anion	
Sr	Strontium	
Tc(IV)	Technetium in the +4 oxidation state	
Th	Thorium	
Th(IV)	Thorium in the +4 oxidation state	
Th <sup>3+</sup>	Thorium cation – Aqueous form of the thorium at the +3 oxidation state	
$\mathrm{Th}^{4+}$	Thorium cation – Aqueous form of the thorium at the +4 oxidation state	
$Th(CO_3)_5^{6-}$	Thorium (IV) pentacarbonyl ion complex	
ThO <sub>2</sub>	Thorium dioxide	
Th(OH) <sub>4</sub>	Thorium hydroxide	
Th(OH)(CO <sub>3</sub> ) <sub>4</sub> <sup>5-</sup>	Thorium (IV) hydroxide carbonate ion – (1:1:4) complex	
$Th(OH)_2(CO_3)_2^{2-}$	Thorium (IV) hydroxide carbonate ion $-(1:2:2)$ complex	
Th(OH) <sub>3</sub> CO <sub>3</sub>	Thorium (IV) hydroxide carbonate ion $-(1:3:1)$ complex	
Th(OH) <sub>2</sub> SO <sub>4</sub>	Thorium (IV) hydroxide sulfate ion – (1:2:1) complex	
$\text{Th}(\text{SO}_4)_3^{2-}$	Thorium (IV) sulfate ion $-(1:3)$ complex	
$Th(SO_4)_2$	Thorium (IV) sulfate	
U	Uranium	
U(III)	Uranium in the +3 oxidation state	
U(IV)	Uranium in the +4 oxidation state	
U(V)	Uranium in the +5 oxidation state	
U(VI)	Uranium in the +6 oxidation state	
$U^{3+}$	Uranium cation – Aqueous form of the uranium at the +3 oxidation state	
$\mathrm{U}^{4+}$	Uranium cation – Aqueous form of the uranium at the +4 oxidation state	
$U_3O_7$	Triuranium heptaoxide	
$U_4O_9$	Tetrauranium nonaoxide	
$UO_2$	Uraninite, uranium (IV) dioxide	
${\rm UO_2}^{2+} {\rm ~or~} {\rm U(VI)O_2}^{2+}$	Uranyl cation – Aqueous form of the uranium at the +6 oxidation state	
UO <sub>2</sub> CO <sub>3</sub>	Rutherfordine, uranium (VI) carbonate	
$UO_2(CO_3)_2^{2-}$	Uranium (VI) carbonate ion $-(1:2)$ complex	
$UO_2(CO_3)_3^{4-}$	Uranium (VI) carbonate ion $-(1:3)$ complex or triscarbonato complex	
(UO <sub>2</sub> ) <sub>3</sub> (CO <sub>3</sub> ) <sub>6</sub> <sup>6-</sup>	Uranium (VI) carbonate ion – (3:6) complex	
$(UO_2)_2(CO_3)(OH)_3^{-1}$	Uranium (VI) carbonate hydroxide ion – (2:1:3) complex	
$(UO_2)_{11}(CO_3)_6(OH)_{12}^{2-}$	Uranium (VI) carbonate hydroxide ion – (11:6:12) complex	

DOE/WIPP-09-3424

$UO_2OH^+$	Uranium (VI) hydroxide ion – (1:1) complex		
(UO <sub>2</sub> ) <sub>3</sub> (OH) <sub>5</sub> <sup>+</sup>	Uranium (VI) hydroxide ion – (3:5) complex		
UO <sub>2</sub> (OH) <sub>3</sub> <sup>-</sup>	Uranium (VI) hydroxide ion – (1:3) complex		
UO <sub>2</sub> (OH) <sub>4</sub> <sup>2-</sup>	Uranium (VI) hydroxide ion – (1:4) complex		
$U(OH)_3^+$	Uranium (IV) hydroxide ion – (1:3) complex		
U(OH) <sub>4</sub>	Uranium (IV) hydroxide		
UO <sub>2</sub> .xH <sub>2</sub> O	Hydrous uranium (IV) dioxide		
(UO <sub>2</sub> )(OH) <sub>2</sub> ·xH <sub>2</sub> O or U	JO <sub>3</sub> ·xH <sub>2</sub> O Schoepite, hydrated uranium trioxide		
V	Vanadium		
ZrO <sub>2</sub>	Zirconium dioxide		

### 1 SOTERM-1.0 Introduction

- 2 Appendix SOTERM-2009 (Actinide Chemistry Source Term) is a summary of the U.S.
- 3 Department of Energy's (DOE's) understanding of the Waste Isolation Pilot Plant (WIPP)
- 4 chemical conditions, assumptions, and processes; the underlying actinide chemistry; and the
- 5 resulting dissolved actinide concentrations that were calculated based on this repository
- 6 chemistry. This appendix supplements Appendix PA-2009 in the 2009 Compliance
- 7 Recertification Application (CRA-2009). The calculational results summarized here are based
- 8 on the 2004 Performance Assessment (PA) Baseline Calculations (PABC) (Leigh et al. 2005),
- 9 and hence on the various assumptions about chemical conditions in the repository that were
- 10 included in the formulation of that baseline. WIPP-related geochemical experimental results
- 11 obtained within and outside of the WIPP project since these calculations were performed are also
- 12 summarized.
- 13 Actinide release from the WIPP is a critical performance measure for the WIPP as a transuranic
- 14 (TRU) repository. There are a number of potential pathways for actinide release considered by
- 15 the WIPP PA, and these are discussed in detail in Appendix PA-2009. Quantifying the impact of
- 16 these releases contributes directly to assessing compliance with 40 CFR Part 191 (U.S.
- 17 Environmental Protection Agency 1993).
- 18 In the undisturbed scenario for PA, actinide releases up the shafts or laterally through the marker
- 19 beds are physically insignificant in all realizations and have no impact on compliance (Appendix
- 20 PA-2009, Section PA-7.2). The self-sealing of the salt and the reducing anoxic environment in
- 21 the repository provide the primary mechanisms for geologic isolation of the TRU waste in the
- 22 undisturbed scenario. For the disturbed scenarios, actinide releases can occur primarily as a
- 23 result of inadvertent human intrusions (i.e., boreholes drilled into or through the repository). For
- example, direct brine release (DBR) to the accessible environment may occur during a drilling
- 25 intrusion, or actinides may be transported up a borehole to the Culebra Formation and then move
- 26 laterally through the Culebra to the land withdrawal boundary (LWB). The potential for human
- 27 intrusions makes it important to assess the range of possible repository conditions and associated
- 28 dissolved actinide concentrations associated with the disturbed scenarios.
- 29 This appendix focuses on the actinide source term used to calculate actinide release from the
- 30 WIPP for the DBR release and transport through the Salado and Culebra Formations. This
- 31 actinide source term is the sum of the soluble and colloidal species in brine. Direct release of
- 32 actinide particulates to the surface resulting from cuttings, cavings, and spallings is not
- 33 considered part of the actinide source term because these particulate releases do not depend on
- 34 the mobilized actinide concentrations in brine.
- 35 The relative importance of radioelements that significantly contribute to the actinide source term,
- and consequently impact the long-term performance of the WIPP, as established in the 2004
- 37 Compliance Recertification Application (CRA-2004) (U.S. Department of Energy 2004),
- 38 Appendix SOTERM, and the CRA-2004 PABC is:

39

 $Pu \approx Am >> U > Th >> Np, Cm, and fission products.$  (SOTERM.1)

- 1 The TRU components for this list of radionuclides are the  $\alpha$ -emitting isotopes of plutonium (Pu),
- 2 americium (Am), neptunium (Np), and curium (Cm) with half-lives greater than 20 years. These
- 3 TRU actinides make up the waste unit factor used to calculate the normalized release from the
- 4 WIPP in U.S. Environmental Protection Agency (EPA) units, as required by Part 191. In
- 5 SOTERM, the chemistry of thorium (Th) and uranium (U) is also discussed, since these actinides
- 6 are present in the WIPP waste and their chemistry is analogous to the TRU components.
- 7 This appendix has the following overall organization:
- An overview of key near-field conditions and biogeochemical processes is presented in
   Section SOTERM-2.0.
- An updated literature review and summary of WIPP-relevant results for the key actinides
   is given in Section SOTERM-3.0.
- A summary of the WIPP actinide PA approach and assumptions, along with the calculated actinide solution concentrations, are provided in Section SOTERM-4.0.
- The PA implementation of the dissolved and colloidal components of the source term is described in Section SOTERM-5.0.
- 16 Each of these sections identifies important changes and/or new information since the CRA-2004
- 17 and the CRA-2004 PABC (Leigh et al. 2005).

### SOTERM-2.0 Expected WIPP Repository Conditions, Chemistry, and Processes

The preemplacement and postemplacement near-field processes and conditions that could affect actinide concentrations in the WIPP are discussed in this section. An up-front summary of the current WIPP chemistry model assumptions is given in Table SOTERM-1, with a more detailed discussion of each assumption presented in the following sections. Emphasis is placed on how these processes and conditions in the repository could affect the concentrations of dissolved and colloidal actinide species in brine.

#### 9 SOTERM-2.1 Ambient Geochemical Conditions

- 10 The ambient geochemical conditions are discussed in detail in the CRA-2004, Chapter 6.0. The
- 11 Salado, which is the repository horizon, is predominantly pure halite (NaCl), with interbeds
- 12 (marker beds) consisting mainly of anhydrite (CaSO<sub>4</sub>). The nearly pure halite contains accessory
- 13 evaporite minerals such as anhydrite (CaSO<sub>4</sub>), gypsum (CaSO<sub>4</sub>·2H<sub>2</sub>O), polyhalite
- 14 (K<sub>2</sub>MgCa<sub>2</sub>(SO<sub>4</sub>)<sub>4</sub>·2H<sub>2</sub>O), magnesite (MgCO<sub>3</sub>), and clays. Small quantities of intergranular
- 15 (grain-boundary) brines and intragranular brines (fluid inclusions) are associated with the salt at
- 16 the repository horizon. These brines are highly concentrated solutions (ionic strength up to 8
- 17 moles per liter [M]) of predominantly sodium (Na<sup>+</sup>), magnesium (Mg<sup>2+</sup>), potassium (K<sup>+</sup>),
- 18 chloride (Cl<sup>-</sup>), and sulfate (SO<sub>4</sub><sup>2-</sup>), with smaller amounts of calcium (Ca<sup>2+</sup>), carbonate (CO<sub>3</sub><sup>2-</sup>),
- 19 and borate  $(B(OH)_4$  and/or  $B_4O_7^2$ ). These brines have been in contact with the Salado evaporite
- 20 minerals since their deposition (estimated to be 250 million years) and are saturated with respect
- to these minerals.
- 22 Underlying the Salado Formation is the Castile, composed of alternating units of interlaminated
- carbonate, anhydrite, and nearly pure halite. The Castile in the vicinity of the WIPP site is
- 24 known to contain localized brine reservoirs with sufficient pressure to force brine to the surface
- 25 if penetrated by a borehole. Castile brines are predominantly saturated NaCl solutions
- 26 containing  $Ca^{2+}$  and  $SO_4^{2-}$ , as well as small concentrations of other elements, and are about eight
- times more concentrated than seawater. Overlying the Salado in the vicinity of the WIPP site is the Calabara of the Parentine of fractional data with  $(C_{1})$  (C2) because It is given by the fraction of the parentine of the p
- the Culebra of the Rustler Formation, a fractured dolomite  $(CaMg(CO_3)_2)$  layer. It is significant because it is expected to be the most transmissive geologic pathway to the accessible
- because it is expected to be the most transmissive geologic pathway to the accessible environment. Culebra brines are generally more dilute than the Salado and Castile brin
- environment. Culebra brines are generally more dilute than the Salado and Castile brines, and are predominantly NaCl with  $K^+$ ,  $Mg^{2+}$ ,  $Ca^{2+}$ ,  $SO_4^{2-}$ , and  $CO_3^{2-}$ . More detailed information on
- 31 are predominantly NaCl with K, Mg, Ca,  $SO_4$ , and  $CO_3$ . More detailed information of 32 the distribution of Culebra brine salinity in the WIPP site and vicinity can be found in Appendix
- the distribution of Culebra brine salinity in the WIPP site and vicinity can be found in Appendix HVDBO 2000
- 33 HYDRO-2009.

#### 34 SOTERM-2.2 Repository Conditions

- 35 Repository conditions that could potentially affect actinide solubility are briefly summarized in
- 36 this section. These include: repository pressure, repository temperature, water content and
- 37 relative humidity, the minimum free volume for actinide release (effective porosity), and the
- 38 extent of the disturbed rock zone (DRZ).

# 1Table SOTERM-1.Summary of Current WIPP Chemistry Model Assumptions2(Leigh et al. 2005)

Repository Condition or Parameter	Condition or CRA-2004/CRA-2004 PABC Assumptions	
Ambient Geochemistry	Predominantly halite of the Salado Formation, with anhydrite interbeds and inclusions.	SOTERM-2.1
Temperature	Ambient temperature is 28 °C (82 °F). An increase of up to 3 °C (5.4 °F) is possible as a result of the emplacement of TRU waste.	SOTERM-2.2.2
Humidity	~70 percent (%) relative humidity (RH) at the repository temperature.	SOTERM-2.2.3
Water Content	Host rock is groundwater-saturated with inclusions in the salt that range from 0.057% to 3% by mass. Repository is unsaturated for up to 1000 years (yr) depending on pressure and intrusion scenarios.	SOTERM-2.2.3
Pressure	A lithostatic pressure of about 15 megapascals (MPa) (148 atmospheres [atm]) at repository depth; a hydrostatic pressure of about 8 MPa (79.0 atm) at the bottom of an intrusion borehole at repository depth.	SOTERM-2.2.1
Gas Phase	Initially air/oxic at repository closure, but rapidly transitions to an anoxic atmosphere dominated by hydrogen with smaller amounts of methane and nitrogen. Trace amounts of carbon dioxide, hydrogen sulfide, and other microbially produced gases may be present.	SOTERM-2.2.3 SOTERM-2.4.1
DRZ	RZ Upper bound of 12 meter (m) above the repository and 2 m below the repository horizon.	
Minimum Brine Volume for DBR	The calculated minimum volume of brine from any source needed for DBR release is 10011 cubic meters $(m^3)$ .	SOTERM-2.2.4
WIPP Brine	High-ionic-strength brine bracketed by Generic Weep Brine (GWB) and ERDA-6 brine formulations	SOTERM-2.3.1
pH	pH of about 9 and controlled by MgO, borate, and carbonate.	
MgO	Engineered barrier for the WIPP that will sequester carbon	
Microbial Effects	Gas generation, primarily carbon dioxide and hydrogen sulfide, resulting from the biodegradation of cellulosic, plastic, and rubber (CPR) materials and creation of reducing conditions, including bioreduction of actinide elements from higher oxidation states.	SOTERM-2.4.1
Corrosion	rrosion Container steel and metals in WIPP waste will react to remove oxygen and produce hydrogen.	
Radiolysis Localized oxidizing effects possible near high-activity actinides, but overall radiolytic processes are overwhelmed by the in-room chemistry.		SOTERM-2.4.2

3

#### 1 SOTERM-2.2.1 Repository Pressure

- 2 The preexcavation lithostatic pressure (Stein 2005, CRA-2004 PABC, Section 4.1.1) in the
- 3 WIPP at repository depth is about 15 MPa (148 atm). This pressure can be reestablished after
- 4 repository closure due to salt creep and gas generation, but there are a number of PA vectors that
- 5 predict pressure may not be fully restored even by the end of the 10,000-yr period of WIPP
- 6 performance, and final pressures may range from 6 to 15 MPa (in the undisturbed scenario) and
- 7 from 0.1 to 15 MPa (in the disturbed scenarios) considered in the CRA-2004 PABC. In this
- 8 context, the pressure in the repository after closure cannot significantly exceed the far-field
- 9 confining stress of about 15 MPa.
- 10 DBR can occur when the pressure in the repository at the time of a drilling intrusion exceeds 8
- 11 MPa and a sufficient amount of brine has already flowed into the repository (see related
- 12 discussions in Section SOTERM-2.2.4 and Stein 2005). Eight MPa is the pressure exerted by a
- 13 column of brine-saturated drilling fluid at the depth of the repository (Stoelzel and OBrien 1996).
- 14 For repository pressures less than 8 MPa, no DBRs are assumed to occur because the fluid
- 15 pressure in the repository cannot eject the drilling fluid from the borehole. There is also no DBR
- 16 release until the brine volume exceeds the minimum brine volume (see Section SOTERM-2.2.4)
- 17 needed to fill the effective porosity present in the compacted TRU waste.
- 18 When discussing the possible range of brine pressure to the source term, it is important to assess
- 19 the possibility that the pressures experienced in the WIPP could impact actinide solubilities. In
- 20 this context, the maximum pressure possible (~15 MPa) is well below pressures needed to affect
- 21 the solution chemistry, and is not expected to have a significant effect on actinide solubilities or
- 22 processes that lead to the association of actinides with colloidal particles. For these reasons, the
- 23 effect of pressure on actinide solubility is not considered in the WIPP PA.

### 24 SOTERM-2.2.2 Repository Temperature

- 25 The ambient preemplacement temperature at the WIPP repository horizon was established to be
- 26 28 °C (82 °F) (Munson et al., 1987). The emplacement of TRU waste in the WIPP is expected to
- 27 increase the ambient temperature by only a few degrees Celsius at most (Sanchez and Trellue
- 28 1996, Wang and Brush 1996a). For the purposes of PA, the temperature of the WIPP
- 29 underground repository is assumed to be constant with time at 300 Kelvin (K) (27 °C [80 °F])
- 30 (Appendix PA-2009).
- 31 Actinide solubilities were calculated in WIPP PA using thermodynamic and laboratory data
- 32 measured at 25 °C [77 °F]. The expected effect of the slightly elevated temperature in the WIPP
- 33 on actinide concentrations is relatively small, especially when compared to other uncertainties
- 34 inherent in the measurement and calculation of the actinide solubilities and colloidal
- 35 concentrations. For this reason, the very small effect of temperature on actinide solubility was
- 36 not considered in WIPP PA calculations.

### 37 SOTERM-2.2.3 Water Content and Relative Humidity

- 38 A key argument for the WIPP as a TRU waste repository is that the self-sealing of the salt will
- 39 limit the availability and transport of water into and through the repository, and correspondingly

- 1 minimize the potential release of TRU from the repository. In all the undisturbed repository
- 2 scenarios considered by PA, no actinide release from the WIPP is predicted (Leigh et al. 2005).
- 3 There is, however, groundwater in the WIPP, even in undisturbed scenarios, that is potentially
- 4 available to interact with the TRU waste. The salt surrounding waste is groundwater-saturated
- 5 with both intergranular and intragranular water. The amount of water present as inclusions in the
- 6 salt was used as a random variable in PA calculations (Leigh et al. 2005) with a range of 0.057 to
- 7 3 mass % based on what was measured in preexcavation salt (Skokan et al. 1987 and Powers et
- al. 1978). This brine can seep into the repository horizon and fill the excavated areas (TRU
  waste). Brine saturation of the repository is estimated to occur in less than 1000 years after
- 9 waste). Brine saturation of the repository is estimated to occur in less than 1000 years after
- 10 repository closure.
- 11 The presence of some brine in the WIPP prior to brine saturation leads to an environment that
- 12 will contain an atmosphere of up to about 70% RH, defined by the vapor pressure of saturated
- 13 brine at the repository temperature. This water vapor pressure will be present, at least in part,
- 14 until brine saturation occurs as a result of some human intrusions or brine seepage into the
- 15 excavated area.
- 16 The presence of a humid environment in the WIPP prior to brine saturation may have a transitory
- 17 effect on actinide solubilities. These transitory/temporary phases are not considered in WIPP PA
- 18 because they will be rapidly overwhelmed by the in-room chemistry and higher reactivity of the
- 19 waste components should brine inundation or saturation occur.

### 20 SOTERM-2.2.4 Minimum Repository Brine Volume

21 The minimum brine volume is the volume of brine needed for a DBR to occur during an

22 intrusion scenario. There have been two calculational efforts to estimate this volume in the

23 compacted TRU waste for the WIPP. Prior to the 1996 Compliance Certification Application

24 (CCA) (U.S. Department of Energy 1996), Larson (1996) estimated this volume, calculated at

25 2000 years after repository closure with an assumption of no gas generation, to be 343 m<sup>3</sup> per
 26 room and a minimum brine saturation of 0.75 for 116 equivalent rooms. This led to a repository-

26 room and a minimum brine saturation of 0.75 for 116 equivalent rooms. This led to a repository 27 scale volume of 29,841 m<sup>3</sup>. Under these assumptions, this was the minimum brine volume

- 28 needed for DBR.
- 29 Since this initial calculation, new information has led to a reassessment of this minimum volume
- 30 (Stein 2005). The most important changes in this new calculation were: (1) it was based on the
- 31 structural results used in the most current PA, (2) the time of the calculation was extended from
- 32 2000 to 10,000 years after repository closure, (3) a corrected waste-filled repository volume was
- 33 used, and (4) the calculation was made to be more in line with the DBR conceptual model that
- 34 requires a hydrostatic pressure of about 8 MPa. These changes led to a calculated per-room
- volume of  $301.5 \text{ m}^3$ , a reduction in the minimum brine saturation value to 0.276, and 120.3
- 36 equivalent rooms. This led to an overall repository-scale volume of  $10,011 \text{ m}^3$ .
- 37 The minimum repository brine volume has two important potential impacts on calculating
- 38 actinide concentrations in the WIPP. The first is that the predicted inventory of some actinides,
- 39 when fully dissolved in this brine volume, lead to concentrations that are below their predicted
- 40 solubility, most importantly Np and Cm. In this context, they are assumed to be fully dissolved
- 41 in the brine and may have an insignificant impact on the calculated actinide release in WIPP PA

- 1 based on inventory arguments alone. The second impact is on the predicted concentration of key
- 2 organic and inorganic complexants that coexist with the TRU species in WIPP waste. The
- 3 maximum concentrations of acetate, citrate, and ethylenediaminetetraacetic acid (EDTA) (see
- 4 Section SOTERM-2.3.6) are defined by their fully dissolved concentration in the minimum brine
- 5 volume.

#### 6 SOTERM-2.2.5 DRZ

- 7 More detailed discussions of the DRZ can be found in Appendix PA-2009. The DRZ is a zone
- 8 immediately surrounding the excavated repository that has been altered by the construction of
- 9 the repository. In the Brine and Gas Flow (BRAGFLO) code, the Upper DRZ has a height of
- 10 about 12 m (39 feet [ft]) and the Lower DRZ has a depth of about 2.2 m (7.2 ft) (Leigh et al.
- 11 2005, Figure 4-1). The creation of this DRZ disturbs the anhydrite layers and marker beds and
- 12 alters the permeability and effective porosity of the rock around the excavated areas, providing
- 13 enhanced pathways for the flow of gas and brine between the waste-filled rooms and the nearby
- 14 interbeds.
- 15 The DRZ is important to the calculation of dissolved actinide concentrations because it
- 16 potentially makes the minerals in the interbeds "available" for reaction with the TRU and
- 17 emplaced waste components. The most important of these minerals is the calcium sulfate
- 18 (anhydrite) that could function as a source of sulfate for processes in the repository subsequent to
- brine inundation. Currently, sulfate is assumed to be available from the DRZ into the waste area,
- 20 which prolongs microbial sulfate reduction processes in the WIPP.

### 21 SOTERM-2.3 Repository Chemistry

- 22 Brine present in the WIPP will react with emplaced TRU waste, waste components, and
- 23 engineered barrier materials to establish the brine chemistry that will define actinide solubilities
- 24 and colloid formation. In this context, the composition of the brine in the repository horizon will
- 25 be defined by a combination of factors, including the initial composition of the in-flow brine;
- reactions that control pH; and the extent to which this brine is altered by equilibration with the
- waste components, emplaced container materials, and the waste-derived organic chelating agents
- that can dissolve in the brine. An overview of this repository chemistry is given in this section.

### 29 SOTERM-2.3.1 WIPP Brine

- 30 The composition of brine in and around the WIPP site prior to waste emplacement was
- 31 established by sampling the groundwater and intergranular inclusions in the Salado and Castile
- 32 (Popielak et al. 1983, Snider 2003a). Synthetic brines that simulate these compositions were
- 33 developed and have been used for WIPP laboratory studies. The two simulated brines that best
- 34 represent these repository-relevant, end-member brines are: (1) GWB, which simulates
- 35 intergranular (grain-boundary) brines from the Salado at or near the stratigraphic horizon of the
- repository (Snider 2003a); and (2) ERDA-6, which simulates brine from the ERDA-6 well,
- 37 typical of fluids in Castile brine reservoirs (Popielak et al. 1983). The concentrations of key
- 38 inorganic species in these two brines, along with some brine properties, are listed in Table
- 39 SOTERM-2.

# 1Table SOTERM-2.Compositions of GWB and ERDA-6 Prior To and After Equilibration2with MgO (Brush et al. 2006)

Ion or Property <sup>a</sup>	GWB <sup>b</sup> Before Reaction with MgO, Halite, and Anhydrite	GWB After Reaction with MgO, Halite, and Anhydrite <sup>c</sup>	ERDA-6 <sup>d</sup> Before Reaction with MgO, Halite, and Anhydrite	ERDA-6 After Reaction with MgO, Halite, and Anhydrite <sup>c</sup>
$B(OH)_x^{3-x}$ (see Footnote e)	158 mM	166 mM	63 mM	62.4 mM
Na <sup>+</sup>	3.53 M	4.35 M	4.87 M	5.24 M
Mg <sup>2+</sup>	1.02 M	0.578 M	19 mM	157 mM
<b>K</b> <sup>+</sup>	0.467 M	0.490 M	97 mM	96.1 mM
Ca <sup>2+</sup>	14 mM	8.95 mM	12 mM	10.7 mM
<b>SO</b> <sub>4</sub> <sup>2-</sup>	177 mM	228 mM	170 mM	179 mM
Cl	5.86 M	5.38 M	4.8 M	5.24 M
Br	26.6 mM	27.8 mM	11 mM	10.9 mM
Total Inorganic C (as HCO <sub>3</sub> <sup>-</sup> )	Not reported	0.35 mM	16 mM	0.428 mM
рН	Not reported	8.69	6.17	8.94
Relative Density	1.2	1.23	1.22	1.22
Ionic Strength (m)	7.56	7.66	6.05	6.80

<sup>a</sup> Ions listed represent the total of all species with this ion.

<sup>b</sup> From Snider (2003a)

<sup>c</sup> From Brush et al. (2006)

<sup>d</sup> From Popielak et al. (1983)

<sup>e</sup> Boron species will be present in brine as boric acid, hydroxy polynuclear forms (B<sub>3</sub>O<sub>3</sub>(OH)<sub>4</sub>, and/or borate forms (e.g., B<sub>4</sub>O<sub>7</sub><sup>2-</sup>)

3

4	At the time of the CCA, Brine A (Molecke 1983) and Salado Primary Constituents (SPC) Brine,
5	a version of Brine A from which trace elements had been removed, were used to simulate Salado
6	brines for laboratory and modeling studies. Since the CCA, however, GWB has been shown to
7	be more representative of intergranular Salado brines than either Brine A or SPC Brine (Brush
8	and Xiong 2003a, Snider 2003a). This brine formulation is currently used to represent Salado
9	brines in PA. In particular, the magnesium concentration of GWB (1.0 M) simulates the average
10	concentration of this element in Salado brines more closely than Brine A (1.44 M).
11	The reaction with MgO based on the modeling calculations performed leads to some potentially.

11 The reaction with MgO, based on the modeling calculations performed, leads to some potentially 12 significant changes in the composition of the brine (see Table SOTERM-2). The most important

13 of these changes for GWB brine is the lowering of the magnesium concentration from 1.02 to

14 0.578 M, a decrease in calcium concentration from 14 to 8.95 mM, and a pH of 8.69. For

14 0.578 M, a decrease in calcium concentration from 14 to 8.95 mM, and a pri of 8.09. For 15 EDDA ( there is a significant increase in the mean ative sequentiation from 10 to 157 m)

15 ERDA-6, there is a significant increase in the magnesium concentration from 19 to 157 mM, a

decrease in total inorganic carbon from 16 to 0.428 mM, and an increase of the pH to 8.94 from
 6.17. The pH associated with these MgO-reacted brines established the range of expected pH

6.17. The pH associated with these MgO-reacted brines established the range of expected pHvalues in the WIPP for the calculation of actinide solubilities, and the composition of these

reacted brines were used in PA to calculate actinide solubility in brine (Brush 2005).

DOE/WIPP-09-3424

- 1 Salado brine will enter the repository after closure, and can be supplemented by Castile brine in
- 2 some human intrusion scenarios. It is also possible that groundwater from the Rustler and
- 3 Dewey Lake Formation could flow down the borehole into the repository, mix with the waste,
- 4 and then be forced back up a borehole. The majority of WIPP-specific solubility studies since
- 5 the CRA-2004 were performed using GWB or ERDA-6 brines, since these brines bracket the
- 6 expected range in brine composition. Including brine mixing in PA has been considered and
- 7 rejected because using the end member brines (i.e., GWB or ERDA-6 brines) brackets the
- 8 median values and uncertainties for the solubility calculations.
- 9 In addition to using these end-member brines in PA, other simplifying assumptions were also10 made:
- 11 1. Any brine present in the repository is well mixed with waste.
- Equilibria with halite and anhydrite, the most abundant Salado minerals at or near the stratigraphic horizon of the repository, are rapidly established.
- 14 3. Oxidation-reduction (redox) equilibria with waste materials were not assumed.
- Brine compositions attained after equilibration of GWB or ERDA-6 with the MgO
   engineered barrier exist for the entire 10,000-year regulatory period.
- 17 Brine composition is important to the calculation of actinide concentrations. The inorganic
- 18 complexants, ionic strength, and pH are direct inputs needed to calculate actinide solubilities for
- 19 a given brine composition. These species and properties are also important in defining the
- 20 potential for colloid formation in the WIPP.

### 21 SOTERM-2.3.2 Brine pH and pH Buffering

- 22 The brine pH is a very critical parameter in defining the solubility of actinides under conditions
- 23 where brine-mediated releases (DBR and transport through the Culebra) would be important in
- the WIPP. The brine pH is established by a number of highly coupled processes that will occur
- 25 when the emplaced WIPP waste is inundated with brine. The most important of these are the
- 26 potential buffering capacity of the brine coming into the WIPP, the reactions of this brine with
- 27 emplaced waste components (most notably reduced metals and MgO), and microbial processes.
- 28 The reactions of the emplaced MgO barrier material are expected to sufficiently control and
- 29 define the pH when the repository is saturated with brine.
- 30 The range of brine composition that is likely to be present in the WIPP repository was discussed
- 31 in Section SOTERM-2.3.1 (see also Table SOTERM-2). These brines have an intrinsic
- 32 buffering capacity that is highest at pH 8.5-9. ERDA-6 brine, although it has an ambient pH of
- 6.2, contains a number of constituents that, in the pH range of 8-10, add buffer capacity to the
- 34 reacted brine: Carbonate/bicarbonate (16 mM), borate (63 mM), and divalent cations that tend to
- react with hydroxide or carbonate to influence pH ( $Ca^{2+}$  at 12 mM, and  $Mg^{2+}$  at 19 mM). The
- $^{36}$  pK<sub>a</sub> for boric acid and dissolved carbonate/bicarbonate species are 9.0 and 9.67, respectively,
- which explains the tendency of this brine to maintain the pH in the range of 8-10. Operationally,
- 38 the simulated ERDA-6 brines prepared in the laboratory have relatively high buffering capacity,

- 1 and significant changes in brine concentrations and pH are not routinely observed once the pH is
- 2 experimentally defined (Borkowski et al. 2008, Lucchini et al. 2009). An operational pH range
- 3 for ERDA-6 has been defined as having an upper limit of  $pH \sim 10$ , which is the pH at which a
- 4 cloud point (indicating Mg precipitation) is observed. The preexcavation ambient ERDA-6-like
- 5 brine will naturally add to the buffering capacity of WIPP brine due to its acid-base components
- 6 and will establish a relatively high buffer capacity at the mildly alkaline conditions expected in
- 7 the WIPP.

8 The expected pH in the WIPP in the event of brine saturation, however, will be defined by the

9 reaction of the Castile ERDA-6-like brine with the waste components and barrier material. This

10 was evaluated as part of the documentation for the CRA-2004 PABC (Leigh et al. 2005, Brush et

- 11 al. 2006, and Table SOTERM-2).
- 12 Under these repository-relevant conditions, the expected pH, when little or no carbonate is
- 13 present, is 8.69 in GWB brine and 8.94 for ERDA-6 brine. In both cases, this pH is
- 14 established/buffered by the brucite dissolution reaction. The presence of microbial activity will
- 15 potentially contribute significant amounts of carbon dioxide and leads to a model-predicted pH
- 16 of 8.69 and 9.02 for GWB and ERDA-6 brine, respectively.
- 17 The key role MgO has in the buffering of pH at 8 to 9 under WIPP-relevant conditions is the
- 18 basis of current WIPP actinide solubility calculations. In the absence of significant amounts of
- 19 CO<sub>2</sub>, the following carbonation reaction will buffer the fugacity of carbon dioxide ( $f_{CO_2}$ ) at a
- 20 value of  $10^{-5.48}$  atm in GWB and  $10^{-6.15}$  atm in ERDA-6:

21 
$$Mg(OH)_2 + Ca^{2+} + CO_2(aq \text{ or } g) \leftrightarrows CaCO_3 + Mg^{2+} + H_2O(aq \text{ or } g) \quad (SOTERM.2)$$

Under these conditions, the following brucite dissolution/precipitation reaction will buffer pH in
 the WIPP at a value of 8.69 in GWB and 8.94 in ERDA-6 (Brush et al. 2006).

 $Mg(OH)_2 \leftrightarrows Mg^{2+} + 2OH^{-}$  (SOTERM.3)

25 The potential for significant  $CO_2$  formation as the result of microbial activity changes the

- 26 mechanism by which pH is buffered, but causes a relatively small change in the calculated pH
- 27 for ERDA-6-like brines. Microbial consumption of CPR materials could produce significant
- 28 quantities of CO<sub>2</sub>, which could in turn acidify any brine present in the repository and increase the
- 29 solubility of the actinides relative to that predicted for near-neutral and mildly basic conditions.
- 30 Under these conditions, both laboratory and modeling studies predict that the following
- 31 carbonation reaction:
- 32

24

$$5Mg(OH)_2 + 4CO_2(aq \text{ or } g) \leftrightarrows Mg_5(CO_3)_4(OH)_2 \cdot 4H_2O \qquad (SOTERM.4)$$

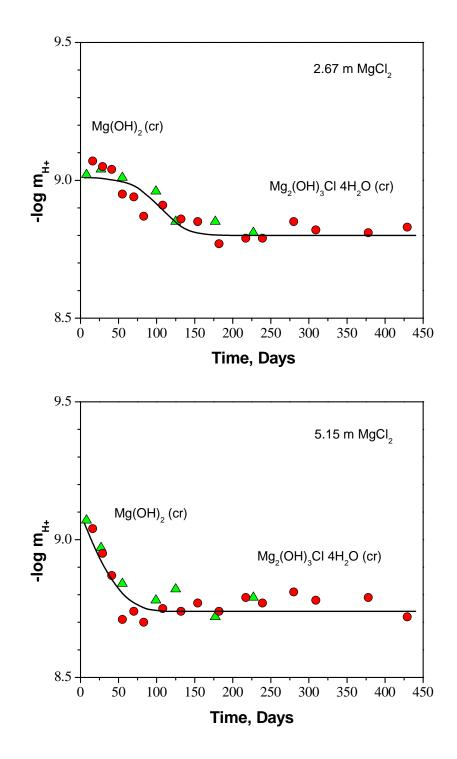
- 33 will buffer  $f_{CO_2}$  at a value of  $10^{-5.50}$  atm in both GWB and ERDA-6. In this reaction, Mg(OH)<sub>2</sub> is
- 34 the brucite, which is the main hydration product of the periclase (MgO) expected in the WIPP;
- 35  $Mg_5(CO_3)_4(OH)_2 \cdot 4H_2O$  is the form of the hydromagnesite expected in the repository.
- 36 Consideration of the possibility of high  $CO_2$  levels leads to a calculated pH of 8.69 and 9.02 for
- 37 GWB and ERDA-6 brine, respectively. This is a relatively small change in the predicted pH
- 38 with no change predicted in GWB brine and only a 0.08 pH shift in ERDA-6 brine. These values

1 of  $f_{CO_2}$  and pH were used in the actinide speciation and solubility calculations for all CRA-2004

2 PABC vectors (Brush 2005).

Experiments that are relevant to the chemistry and pH buffering capacity of MgO, but not
reflected in the CRA-2004 PABC, were performed by investigators at Karlsruhe (Schuessler et
al. 2001 and Altmaier et al. 2003). This research was done to support the development of the
German salt-based repository where MgO, calcium oxide (CaO), and clays are being evaluated

- 7 as potential backfill material. Equilibration experiments with 2.67 and 5.15 molal magnesium
- 8 chloride with excess magnesium hydroxide present were conducted for durations of over 400
- 9 days and show the establishment of a stable magnesium solution concentration with a pH of 8.7
- 10 to 8.8, which is in excellent agreement with current WIPP model predictions (see Figure
- 11 SOTERM-1). This equilibration was also modeled using the Pitzer formulation in the software
- 12 package for geochemical modeling of aqueous systems (EQ3/6), and excellent agreement was
- 13 obtained. In this study, a change in magnesium (Mg) concentration was not noted during the
- 14 equilibration with MgO, even though cement was dissolved in brine.
- 15 Based on Figure SOTERM-1, the dissolution of MgO in brine, when high chloride
- 16 concentrations are present (> 2 m), demonstrates the self-buffering property of the brine-MgO
- 17 system. The pH does not increase when MgO is dissolved. Moreover, with time, the system
- 18 counteracts the potential decrease in pH that could result from solid phase transformations. To
- 19 illustrate this better, the dissolution of 1 mole of MgO introduces 1 mol of  $Mg^{2+}$  and 2 moles of
- 20 OH<sup>-</sup> to the brine, which should increase the pH. To counter this and maintain pH, the
- 21 magnesium chloride hydroxide hydrate ( $Mg_2(OH)_3Cl \cdot 4H_2O$ ) phase precipitates to reduce the pH.
- For the data shown in Figure SOTERM-1, the pH is reduced slowly as a consequence of
- equilibration with MgO. In this context, more hydroxide ions are precipitated than are
   introduced to the brine during the MgO dissolution step. There will also be more magnesium
- 24 Introduced to the orme during the NgO dissolution step. There will also be more magness
  25 precipitated from the brine, resulting in a lower magnesium concentration in the brine.
- 26 There are no new WIPP-specific results to report that explicitly address the MgO buffering of
- 27 WIPP brine since the CRA-2004. Some WIPP-specific experiments using simulated GWB and
- 28 ERDA-6 brine, however, indirectly provide some information on this subject (Xiong and Lord
- 29 2008, Lucchini et al. 2009, Borkowski et al. 2008, Reed et al. 2009). A considerable number of
- 30 the solubility experiments were performed in the pH range of 8-10 (below the cloud point of
- either ERDA-6 or GWB brine) and reflect strong buffering with no pH drift over the greater
   than 2-year duration of the experiments. Additionally, no significant Mg precipitation was noted
- than 2-year duration of the experiments. Additionally, no significant Mg precipitation was noted
   in this pH range. The brines in these solubility studies were not equilibrated with MgO, but in
- 34 some cases had excess iron in the system. Several experiments were performed outside of this
- 35 pH range; in the presence of high carbonate (10 mM), a slow, downward pH drift was observed
- that was as much as 2 pH units over the duration of the experiments, even through
- 37 preequilibration at the desired higher experimental pH was initially performed. In Xiong and
- 38 Lord (2008), where the MgO and brucite reaction paths in GWB, ERDA-6 brine, and simplified
- brines were investigated, the equilibrium pH values measured were pH about 9 and were
- 40 established by the reaction/dissolution of the MgO or Mg(OH)<sub>2</sub>. Slightly higher pH was noted
- 41 (up to pH 9.7) in some simplified brines when no carbonate or other brine components were
- 42



2

6

1

3 4 5

Figure SOTERM-1. Molal H<sup>+</sup> Concentration Measured as a Function of Time During the Solubility Experiments in 2.67 and 5.15 m MgCl<sub>2</sub> Solution. The Filled Circles and Triangles Show the Two Experiment Runs (Based on Data in Altmaier et al. 2003, Figure 3).

- 1 present. All of these data, although indirect, suggest that the MgO controls the pH to a  $pH = 9 \pm$
- 2 1. In this context, it is predicted that brine pH will remain in the range of 8-10 under a wide
- 3 range of expected conditions. These experimental observations are also consistent with the
- 4 experimental results and model predictions reported by Altmaier et al. (2003).

### 5 SOTERM-2.3.3 Selected MgO Chemistry and Reactions

- 6 MgO is the bulk, granular material emplaced in the WIPP as an engineered barrier. The MgO
- 7 currently being placed in the WIPP contains  $96 \pm 2 \mod \%$  reactive constituents (i.e., periclase
- 8 and lime) (Deng et al. 2006). The amount of MgO emplaced in the WIPP is currently calculated
- 9 based on the estimated CPR content with an excess factor of 1.2, and it is estimated that in
- 10 excess of 75,000 metric tons will be emplaced in the WIPP by the time of repository closure.
- 11 The chemistry of MgO is critical to the overall performance of the WIPP and is discussed in
- 12 detail in Appendix MgO-2009 and in Xiong and Lord (2008). The MgO, as an engineered
- 13 barrier in the WIPP repository design, has two important functions that directly support the PA
- 14 calculation of actinide concentrations in brine. These are:
- Sequester the excess CO<sub>2</sub> produced by the microbial consumption of CPR material and establish/maintain a low f<sub>CO2</sub> in the repository. This is currently estimated to be 10<sup>-5.5</sup> atm for GWB and ERDA-6 brine.
- Establish and buffer the brine pH by maintaining a magnesium solution concentration that
   reacts with CO<sub>2</sub> and hydroxide (see reaction SOTERM.2 and SOTERM.3) to buffer the pH at
   about 9. This was part of the pH discussion in Section SOTERM-2.3.2. This buffering
   removes uncertainty from the actinide concentration calculations.
- 22 Initially, MgO will undergo hydration to generate brucite (Mg(OH)<sub>2</sub>). In time, brucite will react
- further to form magnesium chloride hydroxide hydrate ( $Mg_3(OH)_5Cl\cdot 4H_2O$ ) in Salado brine

24 (Appendix MgO-2009, Section MgO-4.1). These phases combine to control the concentration of

- 25 magnesium in high-magnesium brine (for example, GWB). The existence of magnesium as an
- aqueous cation in equilibrium with excess magnesium minerals helps to establish the solution pH.
- 27 For the reaction of MgO with GWB brine, PA uses a magnesium concentration of ~0.6 M (see
- Table SOTERM-2), which is supported by experimental results showing a magnesium
- 29 concentration ~0.7 M (Snider 2003b). This reaction was also investigated by Altmaier et al.
- 30 (2003) and Harvie, Møller, Weare (1984). Snider noted that the rate of MgO hydration is most
- 31 likely linked to mineral phase changes between hydrated magnesium oxychloride and brucite.
- 32 The existence of the hydrated magnesium oxychloride phase was inferred from scanning electron
- 33 microscope (SEM) images, coupled with an energy dispersive x-ray spectroscopy system (EDS),
- 34 to identify Mg–Cl phases. The Altmaier and Harvie studies showed that the hydration reaction
- was a solid-phase transformation between brucite and hydrated magnesium oxychloride that
   depends not on magnesium concentration, but on chloride concentration, with an invariant point
- predicted at 1.8 m MgCl concentration and a  $-\log m_{H^+} = 8.95$ .
- 38 The most important role of the MgO engineered barrier is to sequester carbon dioxide to
- 39 maintain a low  $f_{CO_2}$  in the repository. Microbial consumption of CPR materials could produce

DOE/WIPP-09-3424

- 1 significant quantities of CO<sub>2</sub>. Under these conditions, brucite and magnesium chloride hydroxide
- hydrate will react with the CO<sub>2</sub> generated. Both laboratory and modeling studies predict that the 2
- following carbonation reaction will buffer  $f_{CO_2}$  at a value of  $10^{-5.50}$  atm in both GWB and 3
- 4 ERDA-6:

5

- $5Mg(OH)_2 + 4CO_2(aq \text{ or } g) \leftrightarrows Mg_5(CO_3)_4(OH)_2 \cdot 4H_2O$ (SOTERM.5)
- 6 This reaction effectively removes excess CO<sub>2</sub> from the repository and bicarbonate/carbonate
- 7 from the brine. The initial product of MgO carbonation reaction is  $Mg_5(CO_3)_4(OH)_2 \cdot 4H_2O$ . This
- 8 is converted into MgCO<sub>3</sub>, which is the expected stable mineral form of magnesium carbonate in
- 9 the WIPP, according to Reaction (SOTERM.6).
- 10  $Mg_5(CO_3)_4(OH)_2 \cdot 4H_2O + CO_2(aq or g) + 10 H_2O \leftrightarrows 5MgCO_3 \cdot H_2O$ (SOTERM.6)
- 11 Reaction (SOTERM.6) is slow and it is estimated that hundreds to thousands of years (Appendix
- 12 MgO-2009) are needed for the conversion of hydromagnesite to magnesite. Consumption of  $CO_2$
- 13 will prevent the brine acidification, and magnesium carbonate precipitation will maintain low
- carbonate concentration in the WIPP brine to avoid the formation of highly soluble actinide 14
- 15 species with carbonate complexes. Although MgO will consume essentially all CO<sub>2</sub>, residual
- 16 quantities in equilibrium with magnesite under the WIPP conditions will persist in the aqueous and
- 17 gaseous phases.
- 18 The importance of magnesium chemistry, and correspondingly the chemistry associated with the
- 19 emplaced MgO on the calculation of actinide concentrations in brine is clear. MgO sequesters
- 20 CO<sub>2</sub> and minimizes the buildup of carbonate in brine. At the expected pH, carbonate forms
- 21 strong complexes with the An(III), An(IV), and An(VI) oxidation states. An increased carbonate
- 22 concentration in brine would significantly increase actinide solubilities. Additionally, MgO
- 23 helps establish the pH in brine. The removal of CO<sub>2</sub> prevents a decrease in the pH that could
- 24 also significantly increase actinide solubility. An additional beneficial effect of MgO is to maintain a solution concentration of  $Mg^{2+}$  that will precipitate as brucite to keep the pH in the 8-
- 25 10 range. The presence of MgO leads to a more predictable chemistry that lowers the
- 26 27 uncertainty when calculating actinide concentrations in WIPP brine (see Borkowski et al. 2008
- 28 for data on An(III) and Altmaier et al. 2005 for data on An(IV)).

#### **SOTERM-2.3.4** Iron Chemistry and Corrosion 29

- 30 The WIPP repository will contain a large quantity of reduced iron due to the use of iron-based
- 31 containers for much of the emplaced TRU waste. Currently, it is estimated that the WIPP will
- 32 contain upwards of 51,000 metric tons of iron (U.S. Department of Energy 2006) when all the
- 33 waste is emplaced. The presence of this reduced metal will have an important role in the
- 34 establishment of reducing conditions in the WIPP by removing oxygen. Reduced iron species
- 35 (aqueous Fe(II) and Fe(0, II)-valent minerals) are important because they will reduce higher-valent
- 36 actinides in the WIPP, leading to lower actinide solubilities (Reed et al. 2009, Reed et al. 2006).
- 37 It is expected that oxic corrosion of steels and aerobic microbial consumption of CPR materials
- 38 will quickly consume the limited amount of oxygen  $(O_2)$  trapped within the repository at the time
- 39 of closure. After O<sub>2</sub> is consumed, anoxic corrosion of metals will occur (Brush 1990, Brush

1	1995, Wang and Brush 1996a).	In all of the vectors for the 2004 PA, the EPA's CCA 1997
---	------------------------------	---

2 Performance Assessment Verification Test (PAVT), the CCA PA, and the CRA-2004 PABC,

3 there were significant amounts of uncorroded steels and other Fe-base alloys in the repository

4 throughout the 10,000-yr regulatory period. WIPP-specific experiments (Telander and

5 Westerman 1993 and 1997) showed that steels and other Fe-based alloys will corrode by the

6 following reactions:

7	$Fe + (x)H_2O \leftrightarrows Fe(OH)_2 \cdot (x-2)H_2O + H_2;$	(SOTERM.7)
8	$3\text{Fe} + 4\text{H}_2\text{O} \leftrightarrows \text{Fe}_3\text{O}_4 + 4\text{H}_2;$	(SOTERM.8)

9 
$$Fe + H_2O + CO_2 \rightleftharpoons FeCO_3 + H_2$$
; and (SOTERM.9)

 $Fe + H_2S \leftrightarrows FeS + H_2.$  (SOTERM.10)

11 In reducing environments, reduced iron phases (Fe(II) oxides and zero valent iron) and aqueous

12 ferrous iron will be present. These are all reducing agents towards key actinide species (see

13 Table SOTERM-3) and will help establish the predominance of lower-valent actinides in the

14 WIPP. The concentration of ferrous iron could be relatively high in the WIPP brine, although its

15 solubility has not yet been explicitly determined. There are also many potential reactions that

16 could control and/or define the iron chemistry. The expectation is that ferrous hydroxide will

17 control the solubility of iron, leading to a predicted solubility in the range of  $10^{-6}$  M to  $10^{-4}$  M for 18 pH between 8.5 and 10.5 (Refait and Génin 1994).

# 19Table SOTERM-3. Redox Half-Reaction Potentials for Key Fe, Pb, Pu, and U Reactions at2025 °C and I<1 (Morss, Edelstein, and Fuger 2006, Chapter 23)</td>

Metal Species Reduced	E <sub>o</sub> (Acidic) in V	$E_o$ at pH = 8 in V
$Pb^{4+} \rightarrow Pb^{2+}$	1.69	2.47
$PuO_2^+ \rightarrow Pu^{4+}$	1.170	0.70
$PuO_2^{2+} \rightarrow PuO_2^{+}$	0.916	0.60
$Fe(OH)_3(s) \rightarrow Fe^{2+}$	Not Applicable	0.1
FeOOH (s) $\rightarrow$ FeCO <sub>3</sub> (s)	Not Applicable	-0.05
$UO_2^{2+} \rightarrow U^{4+}$	0.338	-0.07
$Pu^{4+} \rightarrow Pu^{3+}$	0.982	-0.39
$Pb^{2+} \rightarrow Pb$	-0.1251	-0.54
$Fe^{3+} \rightarrow Fe^{2+}$	0.77	-0.86
$Fe(II)(OH)_2 \rightarrow Fe(0)$	-0.44	-0.89
$U^{4+} \rightarrow U^{3+}$	-0.607	-1.95

21

10

22 Three important reactions of iron are considered for the WIPP PA. The first is the reaction of

23 metallic iron with carbon dioxide to form strongly insoluble ferrous carbonate. The solubility

24 product of this salt is  $\log K = -10.8$  at I = 0 (National Institute of Standards and Technology

25 [NIST] 2004), and it is much smaller than magnesium carbonate. This suggests that the presence

DOE/WIPP-09-3424

- 1 of iron will likely remove CO<sub>2</sub> from the repository more effectively than MgO due to its lower
- 2 solubility product. This reaction is not included in the WIPP PA because the  $CO_2$  reacts with
- 3 MgO before the iron.
- 4 The second is the reaction of iron and ferrous ions with the hydrogen sulfide that could be
- 5 generated in the repository by sulfate-reducing microbes. This will lead to a very insoluble
- 6 ferrous sulfide precipitate with a solubility product of log  $K_s = -17.2$  (NIST 2004). This helps
- 7 remove sulfide, which can complex actinides, from brine. This reaction is assumed to occur
- 8 instantaneously in the PA.
- 9 Finally, iron species form strong complexes with organic ligands. The strongest of these
- 10 complexes is EDTA. The net effect is that dissolved iron species will compete with actinides for
- 11 organic ligands, and in many cases out-compete the actinides to counteract the potential
- 12 enhancement of actinide solubility that would otherwise occur. This reaction is not currently
- 13 included in the PA.
- 14 The chemistry of iron will have a pronounced effect on WIPP-relevant actinide chemistry in
- 15 many ways. The linkages of iron chemistry to the redox chemistry are well-established in the
- 16 literature (Farrell et al. 1999, Fredrickson et al. 2000, Qui et al. 2001, Nakata et al. 2004, and

17 Behrends and Van Cappellen 2005). Iron will establish reducing conditions conducive to the

18 overall reduction of higher-valent actinide species and precipitate an iron sulfide phase that

- 19 removes sulfide from solution. Additionally, iron species could sequester carbon dioxide and
- 20 compete with actinides for organic and inorganic complexants, although there is no explicit
- 21 credit taken for this in the WIPP PA.

### 22 SOTERM-2.3.5 Chemistry of Lead in the WIPP

- 23 Lead is present in the repository in the metallic form as part of the waste. The reactivity of zero-
- 24 valent lead is greatly mitigated by the formation of a thin, coherent, protective oxide,

25 oxycarbonate, chloride, or sulfate protective layer. Metallic lead also reacts slowly with water at

room temperature and undergoes corrosion to form oxides and oxyhydroxides. Under slightly

alkaline conditions, the hydrolysis of lead leads to formation of a poly-oxyhydroxide cation,

28  $[Pb_6O(OH)_6]^{4+}$ . The following reactions are possible under WIPP-relevant conditions:

29	$2Pb + O_2 \rightleftharpoons 2PbO$	(SOTERM.11)
30	$2PbO + H_2O + CO_2 \rightleftharpoons (PbOH)_2CO_3$	(SOTERM.12)
31	$Pb + H_2O + CO_2 \rightleftharpoons PbCO_3 + H_2$	(SOTERM.13)
32	$Pb + H_2S \rightleftharpoons PbS + H_2$	(SOTERM.14)
33	$Pb^{2+} + 2Cl^{-} \leftrightarrows PbCl_2$	(SOTERM.15)

- 34  $Pb^{2+} + SO_4^{2-} \leftrightarrows PbSO_4$  (SOTERM.16)
- 35  $5Pb^{2+} + PbO + 6OH^{-} \leftrightarrows [Pb_6O(OH)_6]^{4+}$  (SOTERM.17)

- 1 The solubility of lead in WIPP brine is expected to be low, due in part to the passivation process,
- 2 but also because of insoluble solids formation. Strong oxidants, e.g., radiolysis products, may
- 3 locally enhance the dissolution of lead, but alkaline brine, which contains chlorides and
- 4 carbonate/bicarbonate species, will overwhelm radiolytic effects to maintain a low concentration
- 5 of lead in the brine. In solution, lead will exist as  $Pb^{2+}$  species that are redox-active toward high-
- 6 valent actinides (see Table SOTERM-3) and will help establish and maintain reducing conditions
- 7 in the brine.

8 Lead, as was the case with iron, can influence the redox chemistry (see Table SOTERM-3) and

9 precipitate carbonate and sulfide from the WIPP brine. This leads to a redox chemistry that will

10 help maintain reducing conditions and effectively lower carbonate concentration. Both of these

- 11 will potentially lower actinide solubility in the WIPP. These impacts are not considered in the
- 12 WIPP PA.

### 13 SOTERM-2.3.6 Organic Chelating Agents

14 Organic chelating agents are used in the processing and cleanup/decontamination of actinides

15 throughout the DOE complex. For this reason, they are often present as cocontaminants with the

16 TRU component in the WIPP waste. Some of these chelating agents strongly complex actinides

17 and could have a significant effect on their solubility in brine. In this context, four organic

18 chelating agents–oxalate, acetate, citrate, and EDTA–are tracked as part of the WIPP inventory

19 process, and the potential effects of these complexants on the calculated actinide solubilities are

20 evaluated as part of the WIPP PA (Leigh et al. 2005, Brush and Xiong 2005a).

21 The potential concentrations of the key organic ligands in the WIPP were calculated a number of

times (Brush and Xiong 2003b, Leigh, Trone, and Fox 2005) and are based on the inventory

23 provided by Crawford and Leigh (2003). The potential concentrations of these organics used in

the CRA-2004 PABC were calculated by Brush and Xiong (2005a) and are based on the best

understanding of the WIPP inventory data available at that time. These concentrations are summarized in Table SOTERM-4, where the potential maximum organic concentration in the

WIPP is defined as the inventory of the organic ligand divided by the minimum free volume of

28 brine needed for brine release (see Section SOTERM-2.2.4).

29 Dissolved metals will compete with the actinides to form organic complexes. As the metals in

30 the repository corrode, additional transition metal ions will dissolve into the brine. These ionic

31 species include iron (Fe) and lead (Pb). Other steel constituents, such as nickel (Ni), chromium

32 (Cr), vanadium (V), and manganese (Mn), may also be present. Additionally, divalent cations in

- 33 the brine, most importantly  $Mg^{2+}$  and  $Ca^{2+}$ , will also form complexes with these chelating agents
- 34 and compete with the actinide species. The stability constants for  $Mg^{2+}$ ,  $Ca^{2+}$ ,  $Fe^{2+}$ ,  $Pb^{2+}$ , and
- 35 Ni<sup>2+</sup> and deprotonation constants for the organic acids are shown in Table SOTERM-5 (National
- 36 Institute of Standards and Technology 2004). These formation constants, in many respects,
- 37 follow the same trends as the actinide species and, when present in high enough concentrations,
- 38 will compete with the actinide to form complexes and effectively lower the effect of organic
- 39 complexation on actinide solubility. However, this is not included in the PA.

### 1Table SOTERM-4.Concentrations of Organic Ligands in WIPP Brine Calculated for Use2in the CRA-2004 PABC (Brush and Xiong 2005a)

Organic Ligand	Compound	Inventory Amount (g)	Molecular Weight <sup>a</sup> (g/mol)	Potential Concentration <sup>c</sup> (M)	Total Potential Concentration <sup>c</sup> (M)
Acetate	Acetic acid Sodium acetate	$1.42 \times 10^{5}$ $8.51 \times 10^{6}$	60.05 82.03	$2.36 \times 10^{-4}$ $1.04 \times 10^{-2}$	$1.06  imes 10^{-2}$
Oxalate	Oxalic acid Sodium oxalate	$1.38 \times 10^{7}$ $3.39 \times 10^{7}$	90.03 112.0	$1.53 \times 10^{-2}$ $3.02 \times 10^{-2}$	$4.55\times10^{-2b}$
Citrate	Citric acid Sodium citrate	$1.19 \times 10^{6}$ $4.00 \times 10^{5}$	192.1 214.1	$6.19 \times 10^{-4}$ $1.87 \times 10^{-4}$	$8.06  imes 10^{-4}$
EDTA	Sodium salt	$2.56 \times 10^4$	314.2	$8.14 \times 10^{-6}$	$8.14  imes 10^{-6}$

<sup>a</sup> Molecular weight was calculated for monosodium salts to be conservative.

 $^{\rm b}$   $\,$  Inventory, in moles, of the organic chelating agent divided by 10,011  $\rm m^3$ 

<sup>c</sup> Concentration of oxalate will be limited by solubility, not inventory, in ERDA-6-like brine

#### 3

### Table SOTERM-5. Apparent Stability Constants for Organic Ligands with Selected Metals (National Institute of Standards and Technology 2004)

Organic Ligand	pKa	Metal	Ionic Strength (m)	$\log_{10}\beta_1$
	k <sub>1</sub> 8.86-9.05	Fe <sup>2+</sup>	0.1	14.3
EDTA	k <sub>2</sub> 6.10-7.02	Ni <sup>2+</sup>	0.1	18.4
EDIA	k <sub>3</sub> 2.79-2.54	$Pb^{2+}$	0.1	18
	k <sub>4</sub> 2.05-2.20	$Mg^{2+}$	1	8.61
		Ca <sup>2+</sup>	1	9.68
	1 5 5 9 5 20	Fe <sup>2+</sup>	0.1	4.4
	k <sub>1</sub> 5.58-5.30		0.1	4.4
Citrate	k <sub>2</sub> 4.25-4.38	Ni <sup>2+</sup>	0.1	5.18
	k <sub>3</sub> 2.85-3.06	Pb <sup>2+</sup>	1.0	4.44
		Mg <sup>2+</sup>	0.1	3.43
		Ca <sup>2+</sup>	0.1	3.48
	k <sub>1</sub> 3.74-4.23	Fe <sup>2+</sup>	1.0	3.05
	$k_1 3.74-4.23$ $k_2 1.15-1.43$	Ni <sup>2+</sup>	0.1	4.16
Oxalate	K <sub>2</sub> 1.13-1.43	$Pb^{2+}$	1.0	4.10
		$Mg^{2+}$	0.1	2.75
		$Ca^{2+}$	0.1	2.46
		Cu	0.1	2.10
	k1 4.52-4.99	Fe <sup>2+</sup>	3.0	0.54
		Ni <sup>2+</sup>	0.1	0.88
Acetate		$Pb^{2+}$	0.1	2.15
		$Mg^{2+}$	0.1	0.51
		$Ca^{2+}$	0.1	0.55

- 1 There are two final, but important, observations about the organic chelating agents present in the
- 2 WIPP. First, they are expected to have very different tendencies toward biodegradation, based
- 3 on extensive experience with soil bacteria in the literature (Banaszak, Rittmann, and Reed 1999).
- 4 Microbial activity, based on many general observations with soil bacteria, will likely readily
- 5 degrade citrate, oxalate, and acetate to very low (submicromolar) steady-state concentrations.
- 6 This important degradation pathway is not as certain for EDTA, which tends to resist
- 7 biodegradation in most groundwaters. These degradation pathways have, however, not been
- 8 demonstrated for the halophiles typically present in the WIPP, and it is currently assumed in the
- 9 WIPP PA that no degradation pathways for these organic complexants, microbiological or
- 10 chemical, exist.
- 11 The second important observation is that these chelating agents, under WIPP-relevant conditions,
- 12 are expected to help establish reducing conditions in the WIPP because they tend to reduce
- 13 higher-valent actinides. This has been demonstrated in WIPP brine for Np(V) and Pu(V/VI), but
- 14 was not observed for U(VI) (Reed et al. 1998). These chelating agents also tend to oxidize III
- 15 actinides to IV, which would have a beneficial effect on actinide solubility in the WIPP because
- 16 the actinides in the IV oxidation state are approximately 10 times less soluble than actinides in
- 17 the III oxidation state. These potentially beneficial effects of organic chelating agents on
- 18 actinide speciation are also currently not included in the WIPP PA.

### 19 SOTERM-2.3.7 CPR in WIPP Waste

- 20 The WIPP waste contains a relatively high amount of organic material, since much of the waste
- 21 is residue from laboratory operations where CPR materials were widely used. Current estimates
- 22 project over 10,000 metric tons of plastic and cellulosic materials with a much lower amount of
- rubber material in the WIPP. This organic material is important from the perspective of
- 24 repository performance in that it provides an organic "feedstock" for microbial activity that
- could lead to gas generation (carbon dioxide, hydrogen, hydrogen sulfide, and possibly
- 26 methane), as well as degradation products that can complex actinides or form pseudocolloids.
- 27 CPR degradation is represented in the PA to evaluate these potential impacts on the actinide
- concentrations and release.

### 29 SOTERM-2.4 Important Postemplacement Processes

- 30 There are three important postemplacement processes that take place in the WIPP after
- 31 repository closure. These are metal corrosion, microbiological effects, and radiolysis. Metal
- 32 corrosion was already discussed as part of the iron chemistry section (Section SOTERM-2.3.4).
- 33 Microbiological effects and radiolysis are briefly discussed in this section.

### 34 SOTERM-2.4.1 Microbial Effects in the WIPP

- 35 Microbiogical processes can have a significant effect on many aspects of subsurface chemical
- 36 and geochemical processes. This, particularly as it relates to contaminant transport and
- 37 remediation, has been well established for soil bacteria in low-ionic-strength and near-surface
- 38 groundwaters (Banaszak, Rittmann, and Reed 1998). In the WIPP, as a result of the high-ionic-
- 39 strength brines present, halophiles (rather than soil bacteria) will predominate. What is
- 40 understood about halophiles under WIPP-relevant conditions was established through a series of

- 1 long-term studies conducted as part of the Actinide Source Term Program (ASTP) project by
- 2 researchers at Brookhaven (Brush 1990; Francis and Gillow 1994; Brush 1995; Wang and Brush
- 3 1996a). The important and potential effects of microbial activity on the WIPP PA are also
- 4 discussed extensively (Leigh et al. 2005, U.S. Environmental Protection Agency 2006).
- 5 In the WIPP repository, many of the co-contaminants present (e.g., sulfates, phosphates,
- 6 organics, nitrate) are important nutrients that drive microbial activity and, in part, select the
- 7 primary degradation and growth pathways taken. There are WIPP-specific data which
- 8 demonstrate that microbial processes can occur under humid and saturated conditions in the
- 9 laboratory (Francis 1998). In the CRA-2004 PABC, a longer-term rate for microbial gas
- 10 generation was implemented based on new laboratory data obtained by the project (Leigh et al.
- 11 2005; Nemer and Stein 2005; Nemer, Stein, and Zelinski 2005).
- 12 Under repository-relevant conditions, there are primarily two important potential effects on
- 13 repository performance linked to the presence of microbial activity. The first is gas generation
- 14 due to the biodegradation of the organics present as WIPP waste (see Section SOTERM-2.3.6
- and SOTERM-2.3.7). This is currently addressed by the WIPP PA (Nemer and Stein 2005;
- 16 Nemer, Stein, and Zelinski 2005). The second is the growing recognition of the linkages
- 17 between microbial activity and actinide speciation under microbiologically active anaerobic and
- 18 reducing conditions. This is not currently addressed in the WIPP PA, but adds an additional
- 19 argument for the sustained predominance of lower-valent actinides under WIPP-relevant
- 20 conditions (III and IV oxidation states).

### 21 SOTERM-2.4.1.1 Gas Generation and Microbial Degradation of CPR Materials

- 22 Microorganisms utilize organic compounds as the carbon source for their growth. This
- 23 biodegradation also provides energy to the organism because the organic compound also
- 24 functions as an electron donor that, when coupled with inorganic electron acceptors (oxidized
- 25 metals, sulfate, nitrate, and or oxygen), will provide energy to the organism. Under anaerobic
- 26 conditions, carbon dioxide, hydrogen, and/or methane are typically produced as gases.
- 27 The large quantity of CPR materials emplaced in the WIPP is the main carbon source that could
- 28 lead to substantial gas generation from degradation by microorganisms. As with most subsurface
- 29 microbial processes, there are large uncertainties surrounding the extent to which microbial
- 30 consumption of CPR materials can occur during the 10,000-yr WIPP regulatory period. In this
- 31 context, it is assumed that significant microbial consumption of CPR materials is possible, but
- 32 this is by no means certain.
- 33 To incorporate these uncertainties in the PA, the conceptual model for biodegradation used in
- CRA-2004 (Wang and Brush 1996a and 1996b) used a probability of 0.50 for significant
- 35 microbial activity. This was changed in the CRA-2004 PABC calculation to be a probability of
- 36 1.0, meaning that microbial activity was considered in all PA vectors. The presence of this
- 37 microbial activity means it is assumed that microbes may consume 100% of the cellulosic
- 38 materials in the repository, and that there is a probability of 0.25 that microbes may consume the
- 39 plastic and rubber materials. Thus, there is microbial consumption of cellulosic materials, but
- 40 not of plastic or rubber materials, in 75% of the PA realizations (vectors), and microbial
- 41 consumption of all CPR materials in 25% of the vectors.

- 1 Microbial consumption of CPR materials could affect the actinide source term in four ways:
- Production of significant quantities of CO<sub>2</sub>, which could acidify the brine in the absence of
   an MgO buffer or increase the solubility of actinides by carbonate complexation at the
   expected mildly alkaline pH
- 5 2. Bioreduction of higher-valent actinide species leading to lower-valent, less-soluble actinide
   6 species
- 7 3. Degradation of solubilizing organic ligands, leading to lower actinide solubility
- 8 4. Production of humic and microbial colloids that could increase the amount of actinide9 pseudocolloids in the brine
- 10 The effect of  $CO_2$  production is discussed in this section. The remaining three effects are
- 11 implicitly considered in the analyses that address the oxidation-state distributions (Section
- 12 SOTERM-4.2), the effects of organic ligands (Section SOTERM-2.3.6), and the effects of
- 13 colloids (Section SOTERM-3.8). The simplifications used in the PA calculations for all four of
- 14 these effects are discussed at the end of this section.
- 15 Microbial activity, if it occurs to a significant extent in the WIPP, would consume CPR materials
- by the following sequential reactions (Brush 1990, Francis and Gillow 1994, Brush 1995, Wang
- 17 and Brush 1996a, and Francis 1998):

18 
$$C_6H_{10}O_5 + 4.8H^+ + 4.8NO_3^- \rightarrow 7.4H_2O + 6CO_2 + 2.4N_2;$$
 (SOTERM.18)

19 
$$C_6H_{10}O_5 + 6H^+ + 3SO_4^{2-} \rightarrow 5H_2O + 6CO_2 + 3H_2S;$$
 (SOTERM.19)

20 
$$C_6H_{10}O_5 + H_2O \rightarrow 3CH_4 + 3CO_2.$$
 (SOTERM.20)

21 Methanogenesis, described by Reaction (SOTERM.20), is not included as a degradation pathway

- 22 in CRA-2004 PABC (Leigh et al. 2005) due to uncertainty about the availability of sulfate (see
- 23 Section SOTERM-2.2.5) in the DRZ and its exclusion is a conservative assumption relative to
- 24 the amount of carbon dioxide that could be produced. In effect, the CRA-2004 PABC and this
- 25 PA assume that an excess of sulfate is always available to sustain sulfate-reduction
- 26 biodegradation pathways. When unlimited sulfate is available from natural sources in the host

27 rock, which is the assumption for the CRA-2004 PABC and for this PA, 4% of the gas

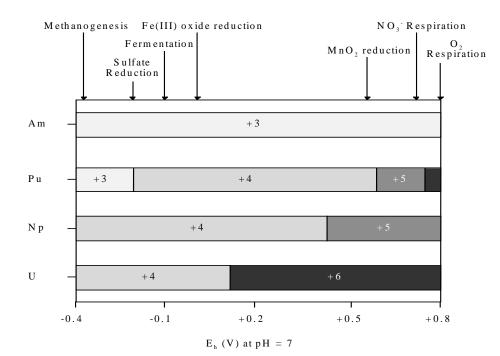
- 28 generation occurs through denitrification and 96% occurs by way of sulfate reduction (Leigh et
- al. 2005, Section 2.4).
- 30 Microbial consumption of CPR materials, therefore, could produce significant quantities of CO<sub>2</sub>,
- 31 which could in turn acidify any brine present in the repository and increase the solubilities of the
- 32 actinides relative to those predicted for neutral and mildly basic conditions. Therefore, the DOE
- 33 is emplacing MgO in the repository to decrease actinide solubilities by consuming essentially all
- 34 of the CO<sub>2</sub> that could be produced by microbial consumption of CPR materials, and by buffering
- 35 (controlling) the  $f_{CO_2}$  and pH within ranges that are favorable from the standpoint of actinide
- 36 speciation and solubility (see Section SOTERM-2.3.2).

- 1 Three effects of microbial consumption of CPR materials are recognized in the system
- 2 performance modeling. A simplification has been made so the effects will be time-independent
- 3 after 100 years. These effects are
- CO<sub>2</sub> production. With the addition of excess MgO, the effects of CO<sub>2</sub> production are
   minimized, and it is assumed that the system may be modeled using the brucite hydromagnesite (Mg<sub>5</sub>(CO<sub>3</sub>)<sub>4</sub>(OH)<sub>2</sub>·4H<sub>2</sub>O) buffer.
- Redox effects. After 100 years, the repository will have a reducing environment. This is, in
  part, established by the postclosure microbial consumption of oxygen, but is also due to the
  corrosion of steel. This combined effect leads to the formation of an anoxic reducing
  environment in the WIPP.
- Production of humic and microbial colloids is possible/probable and likely to be the main
   colloidal contributor to actinide concentrations in DBR release.

#### 13 SOTERM-2.4.1.2 Bioreduction of Multivalent Actinides

14 The bioreduction of higher-valent actinides is an important potential effect of microbial activity 15 in the WIPP. This potential effect is beneficial to the WIPP licensing case since it strengthens the current PA assumption that lower-valent, and therefore less-soluble, actinide species will 16 17 predominate in the WIPP. The bioreduction of actinides has recently been the focus of much 18 research due to its expected role in microbially-mediated remediation and containment of 19 subsurface contaminants (Banaszak, Rittman, and Reed 1998; Banaszak et al. 1999; Lloyd, 20 Young, and Macaskie 2000; Reed et al. 2007; Icopini, Boukhalfa, and Neu 2007; and Francis, 21 Dodge, and Gillow 2008). The extent that this applies to the halophiles typically present in the 22 WIPP is, however, uncertain, although it is expected that similar trends in bioreduction will be 23 observed.

- 24 The linkage between actinide oxidation state and microbiological processes for soil bacteria is
- 25 shown in Figure SOTERM-2. Under anaerobic conditions, U(VI), Pu(V/VI), and Np(V) are
- reduced for a wide range of microbes and electron donors. U(VI) and Np(V) species are
   primarily reduced enzymatically by reductases formed. The end product in both of these cases
- primarily reduced enzymatically by reductases formed. The end product in both of these cases is
  the actinide in the IV oxidation state. The Pu system, however, is more complex in that there are
- 29 strongly coupled abiotic and biotic pathways (see Table SOTERM-3) and the formation of
- 30 Pu(III), rather than Pu(IV), is sometimes observed when Pu(IV) solubilization mechanisms
- 31 coexist.
- 32 Although there is a reasonable expectation that bioreduction of higher-valent actinides will occur
- 33 for microbiologically active anaerobic systems in the WIPP, WIPP-specific data that support this
- 34 expectation have not been obtained. For this reason, the potential effects of bioreduction on
- 35 multivalent actinide systems are not considered in the WIPP PA.



6

7

Figure SOTERM-2. Expected Dominant Actinide Oxidation States as a Function of the Standard Reduction Potential at pH = 7 in Water That is in Equilibrium With Atmospheric CO<sub>2</sub>. The Linkages Between the Redox Potentials, Associated Specific Oxidation States, and Microbial Electron Acceptor Couples are Also Shown (Banaszak, Rittmann, and Reed 1998).

### 8 SOTERM-2.4.2 Radiolysis Effects in the WIPP

9 Radiolysis effects in the WIPP are caused by the interaction of ionizing radiation and particles

10 (neutrons,  $\alpha$ ,  $\beta$ , and  $\gamma$ ) with the gases, brines, and materials present in the repository. These

11 effects have not been extensively studied under WIPP-related conditions, but there is a fairly

12 good general understanding of their extent and nature. The strongly reducing and oxidizing 13 transients generated radiolytically in aqueous systems can affect the oxidation state distribution

13 transients generated radiolytically in aqueous systems can affect the oxidation state distribution 14 of multivalent metals and actinides. In high–ionic-strength sodium chloride brines, this is

primarily exhibited in the oxidation of Am(III) and Pu(III/IV) species to Am(V) and Pu(V/VI).

Additionally, the radiolytic breakdown of water leads to the formation of molecular hydrogen,

17 which adds to gas generation in the WIPP after brine inundation. Lastly, radiolytic effects can

18 affect the stability and/or enhance the degradation of waste components (e.g., CPR degradation,

19 iron/metal corrosion, and initial actinide oxidation state distribution) during the unsaturated and

20 saturated phases in repository history.

21 The effects of radiolysis for most conditions expected in the WIPP are predicted to be transient

22 and insignificant. In this context, there is a recognition that although radiolysis can lead to

23 localized conditions and effects that could oxidize multivalent actinides, the brine chemistry,

24 metal corrosion, and microbiological activity will combine to very rapidly overwhelm these

- 25 effects. For this reason, radiolysis effects on actinide solubility are not explicitly included in the
- 26 WIPP PA to calculate actinide concentrations. More specifics on the overall mechanisms, brine

- 1 radiation chemistry, and potential radiolytic effects on actinide speciation are given in this
- 2 section.

#### 3 SOTERM-2.4.2.1 Radiation Chemistry of Brine Systems

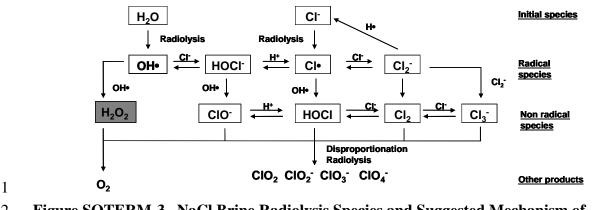
4 The radiolysis of high-ionic-strength brine systems has not been extensively studied, but some

5 studies exist (Büppelman, Kim, and Lierse 1988; Kim et al. 1994; Kelm, Pashalidis, and Kim

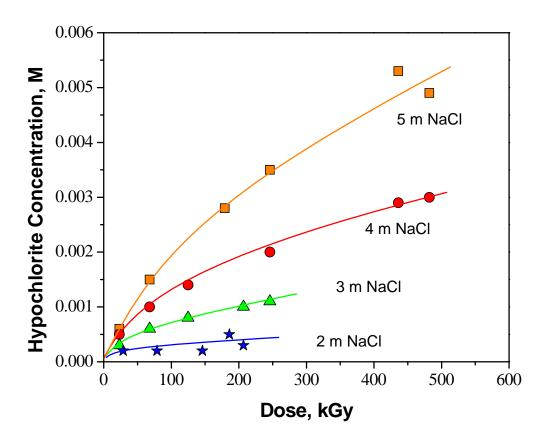
6 1999; Ershov et al. 2002). The many components in the brine systems of interest to the WIPP

7 will lead to a relatively complex radiation chemistry and the formation of numerous transients

- 8 and free radicals.
- 9 In contrast to this, the radiation chemistry of pure and dilute aqueous systems has been
- 10 extensively investigated, and detailed reviews of this research have been published (Draganic
- 11 and Draganic 1971, Spinks and Woods 1990). The irradiation of pure water leads to the
- 12 formation of molecular hydrogen peroxide  $(H_2O_2)$  and hydrogen  $(H_2)$ . These molecular yields
- 13 are relatively insensitive to a wide range of conditions in dilute systems for a given type of
- 14 ionizing radiation. Molecular yields are  $G_{H2} = 0.45$  molecule (molec)/100 electron-volt (eV) and
- $G_{H2O2} = 0.7$  molec/100 eV for low Linear Energy Transfer (LET) ionizing radiation ( $\beta$ , and  $\gamma$ ) 15
- 16 and  $G_{H2} = 1.6$  molec/100 eV and  $G_{H2O2} = 1.5$  molec/100 eV for high LET radiation ( $\alpha$  and
- neutrons). The radiolytic formation of hydrogen in the WIPP brine due to self-irradiation effects 17
- of  $^{239}$ Pu was established and a molecular yield of  $G_{H2} = 1.4$  molec/100 eV was measured (Reed 18
- 19 et al. 1993). This yield is consistent with the high LET literature, even though the irradiations
- 20 were performed in brine.
- 21 The high concentrations of electron and free radical scavengers present in the WIPP brine have a
- 22 pronounced effect on the radiation chemistry. Most importantly, halides react with the hydroxyl
- 23 radical (OH·) or act as scavengers (such as Cl<sup>-</sup> or Br<sup>-</sup>) to gradually lower the molecular yield of
- 24 H<sub>2</sub>O<sub>2</sub> as the concentration of the scavengers is increasing (Kelm, Pashalidis, and Kim 1999). In
- 25 this context, oxidizing transient species are "chemically" stored as oxychlorides and
- 26 oxybromides, leading to a shift towards more oxidizing conditions. Figure SOTERM-3 gives an
- 27 overview of the radiolytic pathways and mechanisms that are likely (Buppelmann, Kim, and 28
- Lierse 1988). In NaCl brine, the formation of chloride species (ClO<sup>-</sup>, HOCl, Cl<sub>2</sub>, and Cl<sub>3</sub><sup>-</sup>) is
- 29 favored, instead of H<sub>2</sub>O<sub>2</sub> (Büppelmann, Kim, and Lierse 1988).
- 30 Kelm, Pashalidis, and Kim (1999) showed that the formation of hypochlorite ion increases with
- 31 the chloride concentration and the dose (Figure SOTERM-4) in NaCl brine. The authors found
- that in solutions containing 37 gigabecquerel (GBq)/liter (L) of <sup>238</sup>Pu, the hypochlorite 32
- concentration increases with time (dose) and appears to approach a steady state (see Figure 33
- 34 SOTERM-4). At a constant dose rate, the maximum hypochlorite concentration depends on the
- 35 chloride concentration. It was also observed that hypochlorite ion generation was negligible
- 36 when chloride concentrations were smaller than 2 M.
- 37 In the WIPP brine, however, some solutes other than chloride may play a role. Ershov et al.
- 38 (2002) showed that small amounts of bromide in natural brines under radiolysis can give Cl<sub>2</sub>,
- 39 ClBr, and Br radical anions at the radical step, and then mixed halogen molecules and trihalide
- 40 ions by radical recombination at the molecular step (Ershov et al. 2002). The hydrolysis of
- 41



2 Figure SOTERM-3. NaCl Brine Radiolysis Species and Suggested Mechanism of 3 Production. The Formation of Chloride Species (CIO<sup>-</sup>, HOCl, Cl<sub>2</sub>, and 4 Cl<sub>3</sub><sup>-</sup>) is Favored Instead of H<sub>2</sub>O<sub>2</sub> (Based on Data in Büppelmann, Kim, 5 and Lierse 1988).



8 9

Figure SOTERM-4. Radiolytic Formation of Hypochlorite Ion in Solutions of Various NaCl Concentrations at a Constant Alpha Activity of 37 GBq/L at pH~12 (Based on Data in Kelm, Pashalidis, and Kim 1999)

- 1 mixed halogen molecules can then result in the formation of hypobromite (OBr<sup>-</sup>) (acidic form:
- 2 hypobromous acid [HOBr]), a starting substance to more stable bromates of higher oxidation
- 3 state (Ershov et al. 2002).
- 4 Some WIPP-specific experiments were performed to establish the key radiolytic product in
- 5 GWB and ERDA-6 brine (Lucchini et al. 2009). This study confirms that hydrogen peroxide
- 6  $(H_2O_2)$  and hypochlorite ion (OCl<sup>-</sup>) are unstable in these WIPP brines, due in part to metallic
- 7 impurities in the brine. There was, however, an accelerated decomposition of these species when
- 8 bromide (Br) was present, which is the case for both ERDA-6 and GWB brines. Here, OCI
- 9 readily and stoichiometricly reacted with Br to form hypobromite ion (OBr), which appeared to
- be the most important radiolytic transient observed under these conditions. OBr, like OCl, is  $(\mathbf{D}^{2}, \mathbf{D}^{2}, \mathbf{D}^{2})$
- also an oxidizing species ( $E^{\circ}=0.76V$ ), that will likely lead to the oxidation of multivalent
- 12 actinides in the WIPP, but this reactivity has not been established experimentally under
- 13 representative WIPP conditions (Lucchini et al. 2009).
- 14 In the WIPP, most of the brine radiolysis is caused by the deposition of alpha particles from the
- 15 TRU isotopes present in the WIPP waste. The range (distance traveled until the alpha particle's
- 16 energy is lost) of these alpha particles is very short (<40 microns) and radiolysis of the brine
- 17 solution will take place at the solid-liquid interface. Locally, the concentration of oxidative
- 18 radiolytic products of brine, such as hypochlorite, chlorite, chlorate, and products of their
- reaction with brine components (e.g., hypobromite) may be high, and they may directly interact
- 20 with the radioactive surface. These "very-near" radiolytic effects, however, are expected to be
- 21 quickly mitigated by the bulk brine chemistry and the reaction of reducing agents (e.g., reduced 22 iron) with the original melagular are ducte formed
- iron) with the oxidizing molecular products formed.

### 23 SOTERM-2.4.2.2 Potential Radiolytic Effects on Actinide Speciation and Solubility

- 24 A buildup of oxidizing radiolytic products in brine may increase the redox potential of the brine
- 25 (Büppelmann, Kim, and Lierse 1988), and consequently directly generate higher-valent actinide
- 26 species. Alternatively, these radiolytic products could be inserted into some solid actinide
- 27 phases. For example, Kim et al. (1994) studied the solubility of schoepite,  $(UO_2)(OH)_2 \cdot xH_2O$ ,
- 28 with hypochlorite ion in 0.1M NaCl at 25 °C (77 °F), in  $CO_2$ -free atmosphere (Kim et al. 1994).
- 29 Their X-Ray Diffraction (XRD) patterns of the residual precipitates showed the introduction of  $\frac{1}{20}$
- 30 hypochlorite ion in precipitates. Kim et al. (1994) observed that the presence of hypochlorite ion
- in the initial schoepite structure enhanced the solubility of the solid 10 to 100 times in the range of pH 6.0-9.8, compared with its solubility in the absence of hypochlorite ion (Kim et al. 1994).
- However, this effect was reduced when the molar ratio  $[ClO^-]/[UO_2^{2+}]$  increased. This scenario
- 34 is unlikely to occur in the WIPP because the potential buildup of oxidizing radiolytic products
- 35 generated in brine is readily overwhelmed by the overall reducing capacity of the site (reduced
- 36 metals and microbial processes).
- 37 The buildup of oxidizing radiolytic products due to brine radiolysis has also been shown to
- 38 significantly affect the solution chemistry of Am. For example, Am(III) was oxidized to the
- 39 more soluble forms of Am, namely  $AmO_2^+$  and  $AmO_2^{2+}$  (Magirius, Carnall, and Kim 1985; Katz,
- 40 Seaborg, and Morss 1986; Stadler and Kim 1988; and Meyer et al. 2002). Magirius, Carnall, and
- 41 Kim (1985) reported on the radiation effects exerted upon a 5 M NaCl solution at the pH 8 to 9
- 42 range using precipitated Am(OH)<sub>3</sub> at a concentration of  $1.03 \times 10^{-3}$  M (1.07 curie [Ci]/L). They

- 1 observed that the precipitate began to show discoloration, changing from pink Am<sup>3+</sup> to brown
- 2  $AmO_2^+$ , within 24 hours (h), with quantitative oxidation of all the Am to  $AmO_2^+$  within 1 week.
- 3 Because Pu is more readily oxidized than Am, the expectation is that Pu could also be oxidized
- 4 in irradiated brine. The metastability of Pu(VI) in the WIPP brine when no reducing agents were
- 5 present was established and attributed to self-radiolysis effects of the <sup>239</sup>Pu isotope used (Reed,
- 6 Okajima, and Richmann 1994; Reed et al. 2006).

7 Stadler and Kim (1988) also report the existence of higher oxidation states of Am, due to self

- 8 radiolysis. Solubility experiments on Am(OH)<sub>3</sub>(solid[s]) in 3 M NaCl resulted in much higher
- 9 Am concentrations than was calculated from the solubility product. This difference was assigned
- 10 to the radiolytic oxidation of  $Am^{3+}$  to  $AmO_2^+$ . Spectrophotometric evidence of  $AmO_2^+$  species in
- solution was reported. The authors report the value of  $log_{10}K_{S,0} = -9.3 \pm 0.5$  for the reaction
- 12  $AmO_2OH(s) \leftrightarrows AmO_2^+ + OH^-$  (SOTERM.21)
- 13 The solubility product of  $AmO_2OH(s)$  is in general agreement with other solubility studies on
- 14 different pentavalent actinides.
- 15 These results show there is clearly a potential for oxidized, higher-valent actinides to form in
- 16 brine when no reducing agents are present. This, however, needs to be interpreted in the context
- 17 of the strong reducing agents and processes that will predominate in the WIPP, such as
- 18 bioreduction (Section SOTERM-2.4.1.2), iron reduction (Section SOTERM-3.4.2), and
- 19 reduction by organic complexants (Section SOTERM-2.3.4). WIPP-specific data show that the
- 20 presence of reduced iron (Fe(II/0)) leads to a rapid reduction of Pu(VI) to Pu(IV) species under a
- 21 wide range of anoxic conditions (Reed et al. 2006, Reed et al. 2009). These results are expected
- 22 to extend to the Am(V) system, since this species is more readily reduced than Pu(V/VI).
- 23 Reduced iron will also react with radiolytically generated oxidizing species, such as hypochlorite
- 24 or hypobromite, to prevent their buildup in the brine solution with time. In summary, these
- 25 WIPP-specific results show that the reductants present in WIPP waste (reduced metals and
- organics) will overwhelm potential radiolytic effects under the expected conditions in the WIPP,
- and a significant and sustained radiolytic enhancement of actinide solubilities is not predicted.

## SOTERM-2.5 Changes in WIPP Conditions since the CRA-2004 and the CRA-2004 PABC

- 30 There are no significant changes in the WIPP repository conditions, chemistry, and processes
- 31 since the CRA-2004 and the last PA performed (Leigh et al. 2005). Specifically, the
- 32 assumptions and parameters given in Table SOTERM-1 are the same as those used for the CRA-
- 33 2004 PABC. This applies to all the discussions in Section SOTERM-2.1, Section SOTERM-2.2,
- 34 Section SOTERM-2.3, and Section SOTERM-2.4.
- 35 Three WIPP-relevant processes were reviewed and updated. First, actinide reduction is a direct
- 36 consequence of microbial activity under anoxic conditions (see Section SOTERM-2.4.1). This,
- 37 in fact, strengthens the current PA position that reducing conditions will be maintained in the
- 38 WIPP, although this is not accounted for in PA. Second, there is an increased understanding of
- 39 the effects of ionizing radiation on actinide speciation in sodium chloride brine systems (Section
- 40 SOTERM-2.4.2). This leads to recognition of the role of hypobromite in WIPP-specific brines.

- 1 Additionally, WIPP-specific data show that the effects of radiolysis, which can create locally
- 2 more oxidizing zones in the repository, are readily overwhelmed by the effects of reduced iron.
- 3 Third, further progress was made in understanding the reaction sequence and interactions of
- 4 MgO in WIPP-relevant brine systems (see Section SOTERM-2.3.3).
- 5 The TRU inventory was updated. This update impacted the concentration of organic chelating
- 6 agents (see Section SOTERM-2.3.6), the volume of the TRU waste inventory, and the amount of
- 7 emplaced materials which increased the CPR inventory (see Section SOTERM-2.3.7).
- 8 It is important to note that the CRA-2004 PABC included changes to the CRA-2004 PA in
- 9 response to comments received from the EPA (Cotsworth 2005). These are discussed in detail as
- 10 part of the CRA-2004 PABC documentation (Leigh et al. 2005). The specific changes for CRA-
- 11 2004 PABC that revised or clarified the microbial assumptions and input are as follows:
- Gas generation rates were revised to account for slower, longer-term processes based on new
   WIPP-specific data (Nemer and Stein 2005; Nemer, Stein, and Zelinski 2005a).
- All PA vectors are now assumed to be microbial (this was changed from a probability of 0.5 in CRA-2004 PA).
- 16 3. Gas generation is assumed to occur only through denitrification (~4%) and sulfate reduction
- 17 (~96%). It is assumed that methanogenesis does not occur because sulfate is assumed to be
   always available for microbial processes.

### 1 SOTERM-3.0 WIPP-Relevant Actinide Chemistry

The speciation of actinides under WIPP-relevant conditions defines the source term for actinide release from the WIPP in release scenarios where dissolved actinide concentrations are important (e.g., DBR and transport through the Salado or Culebra). The key factors that establish the concentrations of dissolved actinides under subsurface conditions are known. The most important of these factors for the WIPP repository are listed below.

- Actinide redox chemistry is a critical factor in establishing the concentration of actinides in brine. The solubility of reduced actinides (III and IV oxidation states) is significantly lower than oxidized forms (V and/or VI). In this context, maintaining reducing conditions in the WIPP and the strong coupling of the chemistry for reduced metals and microbiological processes with actinides are important.
- The complexation of each actinide species is a critical factor in defining its solubility. For a given oxidation state, the inorganic and organic complexes present will define the solubility of the actinide. These complexants are in the preemplacement environment, are part of the TRU waste that is emplaced, or are produced as a result of subsurface processes, most notably microbial and corrosion processes.
- Intrinsic and pseudoactinide colloid formation is a critical factor in defining the overall
   solution concentration of each actinide. The contribution of actinide colloids to the
   concentration of actinides in the WIPP is predicted to be significant. Many of the key TRU
   species in their expected oxidation states tend to form colloids or strongly associate with
   nonactinide colloids present (e.g., microbial, humic and organic).
- The WIPP PA approach as established in the initial WIPP license application (U.S. Department
   of Energy 1996) and continued through the most recent PA calculations (Leigh et al. 2005)
   accounts for all three of these key factors.
- 25 The PA concept of actinide speciation in the WIPP is well grounded in what has been observed
- 26 for actinide contaminants in near-surface groundwater. In natural systems, the following
- 27 inorganic ligands are potentially important complexants of radionuclides in solution:
- 28  $CO_3^{2}/HCO_3^{-}$ ,  $OH^-$ ,  $C1^-$ ,  $SO_4^{2}/S^{2-}$ , fluoride (F<sup>-</sup>), and phosphate. Additionally, anthropogenic and
- 29 bioderived chelating agents can strongly bind actinide species and will compete with the
- 30 inorganic complexants present. Lastly, the tendencies of actinides to form intrinsic colloids and
- 31 strongly associate or bind with colloidal particles are also well established. The relative
- 32 importance of these complexants and processes depends on the pH, radionuclide oxidation state
- 33 present, the presence of other metals, and the relative ligand concentrations. There are a number
- of general reviews on various aspects of actinide environmental chemistry (Allard 1982;
- 35 Choppin, Liljenzin, and Rydberg 2004 [pp. 94–112]; Clark, Hobart, and Neu 1995; Banaszak,
- 36 Rittmann, and Reed 1998; Runde 2000; Nitsche et al. 1992).
- 37 For the anoxic, reducing, and mildly basic brine systems expected in the WIPP (see Table
- 38 SOTERM-1), the most important inorganic complexants are expected to be
- 39 carbonate/bicarbonate and hydroxide. There are also important organic complexants that coexist
- 40 in TRU waste with the potential to strongly influence actinide solubility. In this context, the

relative importance of actinides and overall oxidation state, based on the CRA-2004 PABC TRU
 waste inventory, with respect to the potential release of actinides from the WIPP, is:

3	Actinides:	$Pu \approx Am >> U > Th >> Np \approx Cm$	(SOTERM.22)
4 5 6	Actinide Oxidation State:	An(III) > An(IV) >> An(VI) >> An(V)	(SOTERM.23)
0 7 8	· · ·	al. 2005), the contribution of Pu, Am, U, Th, y Pu and Am contribute significantly to TRU	· •

9 WIPP. The III oxidation state is the most important oxidation state based on current WIPP PA

10 assumptions because Am always exists in the III state, Pu exists in the III state in 50% of the

11 vectors, and the III oxidation state is more soluble than the IV (see Section SOTERM-4.0 for a

12 more detailed discussion).

13 In this section, an update of the literature and a summary of new WIPP-specific data is provided

- 14 (when available) for all the actinides that contribute in one way or another to the PA. Section
- 15 SOTERM-3.1 gives an overview of the projected and current inventory of actinides in the WIPP;
- 16 Section SOTERM-3.2, Section SOTERM-3.3, Section SOTERM-3.4, Section SOTERM-3.5, and
- 17 Section SOTERM-3.6 contain an overview of the relevant environmental chemistry and WIPP-
- 18 specific results for Th, U, Np, Pu, and Am/Cm, respectively; Section SOTERM-3.7 pertains to
- 19 the complexation of actinides by organic chelating agents in the WIPP; Section SOTERM-3.8
- provides an overview of the potential for the formation of actinide colloids in the WIPP; and
  Section SOTERM-3.9 is a summary of changes since the CRA-2004 and CRA-2004 PABC. An

21 up-front overview of these sections appears in Table SOTERM-6. The PA implementation of

this actinide environmental chemistry is discussed in Section SOTERM-4.0 and Section

24 SOTERM-5.0.

### 25 SOTERM-3.1 Actinide Inventory in the WIPP

26 The actinide inventory for the WIPP, based on the Transuranic Waste Baseline Inventory Report-

27 2004 inventory (U.S. Department of Energy 2006), is given in Table SOTERM-7. This is also

28 the inventory used to calculate the CRA-2004 PABC (Brush and Xiong 2005b) actinide

- 29 solubilities. Also included in this table are the calculated inventory limits of the various
- 30 actinides and radionuclides considered by the WIPP PA.
- 31 Over long time frames, only Pu and Am are expected to make a significant contribution to

32 releases from the WIPP. Curium (Cm), which is predominantly present as <sup>244</sup>Cm, is a factor of

33 10 below the calculated solubility for III actinides when fully dissolved and, with its very short

half-life (18.11 years), will not be important beyond the 100-year period of institutional control.

35 Although relatively large inventories of cesium (Cs) and strontium (Sr) are projected, these can

- 36 only contribute significantly to the overall release from the WIPP for the first 100 years of 27 repository bistory as are not significant beyond the period of institutional control
- 37 repository history, so are not significant beyond the period of institutional control.
- Table SOTERM-8 gives the panel-specific inventory of the actinides for Panels 1 and 2 in the
- 39 WIPP. These data are based on characterization of containers in Panels 1 and 2 WIPP Waste
- 40 Information System (WWIS). Also included in this inventory is the amount of key waste
- 41

# Table SOTERM-6.Overview of the WIPP PA View/Role and Relevant Environmental<br/>Chemistry of the Key Actinide Species in the WIPP (References for<br/>Each Actinide are Provided in the Following Sections)

Actinide	WIPP PA View/Role	Environmental Chemistry
Thorium	Not a TRU component. Currently included in PA calculations, but not a significant contributor to actinide release. Used as an oxidation-state invariant analog for the IV actinides. Th data are used in Fracture-Matrix Transport (FMT) to calculate the solubility of Pu(IV), Np(IV), and U(IV).	Exists as Th <sup>4+</sup> complexes and is sparingly soluble under a wide range of environmental conditions.
Uranium	Not a TRU component. Potentially useful as a VI analog for Pu(VI) species. Currently, U is conservatively assumed to be U(VI) in 50% of the PA vectors (set at a 1 mM solubility) and U(IV) in 50% of the PA vectors.	Exists as $UO_2^{2+}$ and $U^{4+}$ species that are strongly correlated with redox conditions. Can form highly insoluble U(VI) and U(IV) phases. Can persist up to mM concentrations in near-surface groundwater.
Neptunium	TRU component. Currently included in PABC calculations, but not a significant contributor to actinide release. Assumed to be IV in 50% of the PA vectors and V in 50% of the PA vectors. Expected to be in the IV oxidation state under the conditions expected in the WIPP.	Mobile and relatively soluble as the $NpO_2^+$ species under oxidizing conditions. Is fairly insoluble and immobile as $Np^{4+}$ under reducing conditions.
Plutonium	TRU component. Major contributor to actinide release calculations. Assumed to be IV in 50% of PA vectors and III in the other 50% of PA vectors.	Relatively immobile and insoluble as a subsurface contaminant. Persists as Pu <sup>4+</sup> except under biomediated, strongly reducing conditions where transitory Pu <sup>3+</sup> species may be formed. Expected to be transported primarily through colloidal mechanisms.
Americium	TRU component. Major contributor to actinide release calculations. Exists in the III oxidation state in all vectors and its thermodynamic data is used by FMT for all III oxidation state calculations. Significant colloidal contribution due to strong association as a pseudocolloid.	Relatively immobile and insoluble as a subsurface contaminant. Persists as Am <sup>3+</sup> complexes under a wide range of environmental conditions.
Curium	Small quantities of <sup>243</sup> Cm, <sup>245</sup> Cm, and <sup>248</sup> Cm are present in the WIPP. <sup>244</sup> Cm, although present, is not a TRU waste component due to its <20 year half-life. These are very minor contributors to actinide release. Chemistry is analogous to Am(III).	Not a very significant concern as a subsurface contaminant. Has the same chemistry as Am, so it will persist as a Cm <sup>3+</sup> species.
Organic Chelating Agents	The effects of EDTA, citrate, oxalate, and acetate on actinide solubility are considered in WIPP PA. These are present in WIPP waste and it is assumed that they are neither destroyed nor created by WIPP-relevant subsurface processes.	EDTA can persist under a wide range of environmental conditions and strongly chelates actinides. Citrate, oxalate, and acetate will likely be degraded due to microbial activity.
Actinide Colloids	Pseudocolloids with actinides are formed. These are accounted for in WIPP PA and add to the conservatism of the actinide concentrations calculated.	Importance and role of An colloid- facilitated transport are the subject of much ongoing debate. Although colloids are formed, it is not clear that they lead to increased actinide migration.

1 2 3

# Table SOTERM-7.WIPP Radionuclide Inventory (U.S. Department of Energy 2006)Decay-Corrected to 2002.This Inventory was the Basis of CRA-2004PABC Calculations.

Radionuclide	Activity (Ci)	Amount (kg)	Element-Specific Inventory	Inventory-Defined Potential Solubility <sup>a</sup> (M)	
	Actinides				
<sup>229</sup> Th	1.55E+00	7.82E-03			
<sup>230</sup> Th	9.72E-02	4.71E-03	5.07 Ci 3.11E+04 kg	>> Solubility	
<sup>232</sup> Th	3.42E+00	3.11E+04	J.11L+0+ Kg		
<sup>233</sup> U	1.23E+03	1.27E+02			
<sup>234</sup> U	2.27E+02	3.65E+01			
<sup>235</sup> U	4.99E+00	2.31E+03	1.68E+03 Ci 6.47E+05 kg	>> Solubility	
<sup>236</sup> U	2.78E+00	4.29E+01	0.47E+05 Kg		
<sup>238</sup> U	2.17E+02	6.45E+05			
<sup>237</sup> Np	6.89E+00	9.77E+00	6.89 Ci 9.77 kg	$4 \times 10^{-6} \text{ M}$ (≥ projected solubility)	
<sup>238</sup> Pu	1.45E+06	8.49E+01			
<sup>239</sup> Pu	5.83E+05	9.40E+03			
<sup>240</sup> Pu	9.57E+04	4.20E+02	4.22E+06 Ci		
<sup>241</sup> Pu	2.09E+06	2.03E+01	9.93E+03 kg	>> Solubility	
<sup>242</sup> Pu	1.27E+01	3.23E+00			
<sup>244</sup> Pu	5.53E-03	3.10E-01			
<sup>241</sup> Am	4.89E+05	1.42E+02	4.89E+05 Ci	$6 \times 10^{-5} \mathrm{M}$	
<sup>243</sup> Am	7.88E+01	3.95E-01	143 kg	$(\geq$ projected solubility)	
<sup>244</sup> Cm	7.26E+03	8.97E-02	7.26E+03 Ci 0.0897 kg	$4 \times 10^{-8} \mathrm{M}$	
		Fi	ssion Products <sup>b</sup>		
<sup>137</sup> Cs	4.33E+05	5.02E+00	4.33E+05 Ci 5.02 kg	$4 \times 10^{-6} \mathrm{M}$	
<sup>90</sup> Sr	3.78E+05	2.77E+00	3.78E+05 Ci 2.77 kg	$3 \times 10^{-6} \mathrm{M}$	

<sup>a</sup> Moles in the inventory divided by the minimum brine volume (10011  $\text{m}^3$ )

<sup>b</sup> Fission products are not TRU, but are considered in the PA to calculate overall release

4

# 1Table SOTERM-8.Total Amount (in Kilograms) of Key Waste Package Components and2Actinides Present in WIPP Panels 1 and 2 (Based on Data in Lucchini3et al. 2007)

Panel 1				
Radionuclides	Amount in kg (Ci)	Materials	Amount (kg)	
<sup>241</sup> Am	$34.6 (1.19 \times 10^5)$	Iron-based metal alloys	3,327,871	
Pu (total)	2,571	Aluminum-based metal alloys	5,459	
<sup>239</sup> Pu	$2,416(1.5 \times 10^5)$	Other metal alloys	46,793	
U (total)	22,232	MgO	4,482,355	
<sup>238</sup> U	22,170 (7.5)	Cellulosics	706,141	
<sup>237</sup> Np	0.6 (0.42)	Plastic	522,688	
		Panel 2		
Radionuclides	Amount in kg (Ci)	Materials	Amount (kg)	
<sup>241</sup> Am	$9.2 (3.2 \times 10^4)$	Iron-based metal alloys	4,922,035	
Pu (total)	1,405	Aluminum-based metal alloys	17,730	
<sup>239</sup> Pu	$1,306 (8.1 \times 10^4)$	Other metal alloys	121,526	
U (total)	6,850	MgO	6,667,625	
<sup>238</sup> U	6,808 (2.3)	Cellulosics	477,213	
<sup>237</sup> Np	1.2 (0.85)	Plastic	876,399	

4

5 components emplaced. From the perspective of actinide solubility and PA, the most important of

6 these are MgO and iron. Over 8,000 metric tons of iron is already emplaced, contrasting with the

7 much smaller amounts of TRU present (1.8 kg of Np, 43.6 kg of Am, and 3.8 metric tons of Pu).

8 Approximately 11,000 metric tons of MgO are present. These data support and are consistent

9 with current WIPP PA assumptions that sufficient MgO and an overwhelming amount of iron

10 will be present in the WIPP to establish strongly reducing conditions and favorable carbonate

11 levels.

### 12 SOTERM-3.2 Thorium Chemistry

13 Th is not a TRU component. An estimated 31 metric tons of Th will be in the WIPP. The

release of Th as the  $^{230}$ Th isotope was calculated in the CRA-2004 PABC and does not

15 significantly contribute to the overall release of activity from the WIPP. Th is, however,

16 important for the WIPP in that it is used as a redox-invariant analog for the IV actinides (Pu(IV),

17 Np(IV), and U(IV)), and Th complexation data is used in the FMT code for the An(IV) solubility

18 calculations (see Section SOTERM-4.4.3).

### 19 SOTERM-3.2.1 Thorium Environmental Chemistry

20 Th, under a wide range of conditions, has one stable oxidation state in aqueous solutions: the

21 Th<sup>4+</sup> tetravalent ion. For this reason, the environmental chemistry of Th is understood from the

- 1 perspective of the solubility and complexation of this species, which is also the species expected
- 2 to be present in the WIPP environment when DBR and transport release scenarios are important.
- 3 Other oxidation states for Th in aqueous systems have been reported. Recent data by Klapötke
- 4 and Schulz (1997) that suggests a  $Th^{3+}$  species as a somewhat stable species in slightly acidic
- 5 solution is not correct; it has been discounted because the proposed reaction for the species'
- 6 formation is shown to be thermodynamically impossible, and the azido-chloro  $Th^{4+}$  complex is
- 7 incorrectly assigned to the  $Th^{3+}$  species (Ionova, Madic, and Guillaumont 1998).
- 8 The hydrolysis of  $Th^{4+}$ , as is true for all An(IV) species in the WIPP, is complex and a critically
- 9 important interaction in defining the overall solubility of Th. This was recently investigated by
- 10 Ekberg et al. (2000), Rai et al. (2000), Moulin et al. (2001), and Okamoto, Mochizuki, and
- 11 Tsushim (2003) and critically reviewed by Neck and Kim (2001) and Moriyama et al. (2005).
- 12 The authors have proposed a comprehensive set of thermodynamic constants that extends to all
- 13 tetravalent actinides. The solubility products were determined for amorphous (am) Th(OH)<sub>4</sub>
- 14 (Neck et al. 2002, Altmaier et al. 2005; Altmaier et al. 2006) and for crystalline  $ThO_2$  (Neck et
- al. 2003), as well as for specific ion interaction theory parameters (Neck, Altmaier, and
- 16 Fanghänel 2006). The thermodynamic stability constants are listed in Table SOTERM-9.

### 17 Table SOTERM-9. Thermodynamic Stability Constants for Key Th Hydrolytic Species

Hydrolytic Reaction/Species	Stability Constant				
Mononuclear Sp	Mononuclear Species				
$Th(OH)_{4, am} \leftrightarrows Th^{4+} + 4OH^{-}$	$\log K_{s,am} = -47.8 \pm 0.3$				
$Th(OH)_{4, cr} \leftrightarrows Th^{4+} + 4OH^{-}$	$\log K_{s,cr} = -53.2 \pm 0.4$				
$Th^{4+} + OH^{-} \leftrightarrows Th(OH)^{3+}$	$\log \beta_{1}^{0} = 11.8 \pm 0.2$				
$Th^{4+} + 2OH^{-} \leftrightarrows Th(OH)_2^{2+}$	$\log \beta_2^0 = 22.0 \pm 0.6$				
$Th^{4+} + 3OH^{-} \leftrightarrows Th(OH)_{3}^{+}$	$\log \beta_{3}^{0} = 31 \pm 1$				
$Th^{4+} + 4OH^{-} \leftrightarrows Th(OH)_{4,aq}$	$\log \beta_{4}^{0} = 38.5 \pm 1$				
Polynuclear Species					
$4\text{Th}^{4+} + 12\text{OH}^{-} \leftrightarrows \text{Th}_4(\text{OH})_{12}^{4+}$	$\log \beta^0_{4,12} = 141$				
$6\text{Th}^{4+} + 15\text{OH}^{-} \leftrightarrows \text{Th}_{6}(\text{OH})_{15}^{9+}$	$\log \beta^0_{6,15} = 176$				

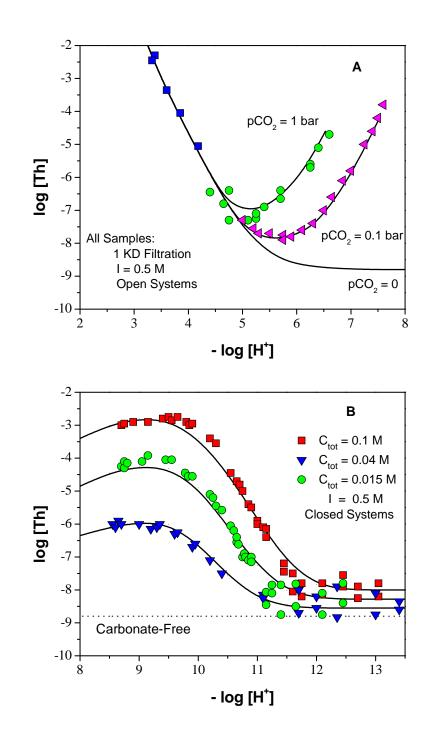
18

- 19 The presence of carbonate in solution greatly increases the solubility of thorium dioxide (ThO<sub>2</sub>).
- 20 An increase by one order of magnitude of the carbonate concentration in the range of 0.1 2 M
- 21 leads to a five-order-of-magnitude increase in the Th(IV) solubility due to the formation of
- 22 mono- and penta-carbonate complexes. Östhols, Bruno, and Grenthe (1994) proposed the
- 23 following equilibrium reactions and the corresponding stability constants:
- 24  $\text{ThO}_2 + \text{H}^+ + \text{H}_2\text{O} + \text{CO}_3^{2-} \leftrightarrows \text{Th}(\text{OH})_3 \text{CO}_3^ \log K_{131} = 6.11 \pm 0.19$  (SOTERM.24) 25  $\text{ThO}_2 + 4\text{H}^+ + 5 \text{CO}_3^{2-} \leftrightarrows \text{Th}(\text{CO}_3)_5^{6-} + 2\text{H}_2\text{O}$   $\log K_{105} = 42.12 \pm 0.32$  (SOTERM.25)
- 26 This speciation scheme, however, has been criticized in recent work (Altmaier et al. 2005)
- 27 because it overpredicts the dependency of Th solubility on carbonate and underpredicts the effect

- 1 of hydrolysis at higher pH. That hydrolysis prevails at pH >10 is supported by relatively detailed
- 2 experimental results (see Figure SOTERM-5). These data are explained by the predominance in
- 3 this system of Th(OH)(CO<sub>3</sub>)<sub>4</sub><sup>5</sup> complex rather than Th(CO<sub>3</sub>)<sub>5</sub><sup>6</sup>. A greater role for other ternary 4 complexes of therium (a.e. Th(OH) (CO<sub>3</sub>)<sup>2</sup>) which are also likely to be present in the WIPP
- 4 complexes of thorium (e.g.  $Th(OH)_2(CO_3)_2^{2-}$ ), which are also likely to be present in the WIPP 5 conditions, is also proposed, and formation constants for these complexation reactions are
- conditions, is also proposed, and formation constants for these complexation reactions are
   reported. The use of the pentacarbonyl complex for the IV actinides in the WIPP PA, for these
- reported. The use of the pentacarbonyl complex for the TV actifides in the wIPP PA, for these
   reasons, is a conservative assumption that overpredicts the solubility of the IV oxidation state at
- $p_{\rm H} > 10$ . A correction in the FMT database to the value of the Th(OH)<sub>4</sub>(aqueous [aq]) to be
- 9 consistent with Neck et al. (2002) was incorporated into the CRA-2004 PABC.
- 10 Oxyanions such as phosphate and, to a lesser extent, sulfate, also form Th<sup>4+</sup> complexes that can
- 11 precipitate at pH <5. The effect of phosphate on solubility of microcrystalline ThO<sub>2</sub> is very
- 12 limited. The stability constants for  $Th^{4+}/H_2PO_4^-$  and  $Th^{4+}/HPO_4^{-2-}$  were reported (Langmuir and
- 13 Herman 1980). Overall, the role of these oxyanions is expected to be unimportant for the mildly
- 14 basic brines (pH ~8-10) present in the WIPP.
- 15 A new perturbation to the understanding of Th speciation, as well as other actinides in the IV
- 16 oxidation state, is the recent observation that Ca, and to a lesser extent, magnesium (Mg),
- 17 enhances Th solubility at pH > 10 when carbonate is present. In recent publications, the
- 18 formation of  $Ca_4[Th(OH)_8]^{4+}$  and  $Ca_4[Pu(OH)_8]^{4+}$  ion pairs in alkaline  $CaCl_2$  solution is reported
- 19 (Brendebach et al. 2007; Altmaier, Neck, and Fanghänel 2007). These species cause a rapid
- 20 increase in the solubility of all tetravalent actinides at pH greater than 11. This increased
- 21 solubility is only observed at CaCl<sub>2</sub> concentrations above 0.5 M for Th(IV), and correspondingly
- 22 above 2 M for Pu(IV) species. This effect can be discounted for the WIPP PA because Ca
- concentrations in the WIPP are predicted to be approximately 14 mM or less with a pH of
- approximately 8.7. These are both well below the levels needed to see a significant effect for
- both Th and Pu.
- 26 Actinides in the IV oxidation state, because of the complexity of their solution chemistry and
- 27 very high tendency towards hydrolysis, form colloidal species in groundwater. The potential
- effect of colloid formation on solubility of Th(IV) in concentrated NaCl and MgCl<sub>2</sub> solution was
- recently published by Altmaier, Neck, and Fanghänel (2004) and is shown in Figure SOTERM-
- 30 6. In neutral-to-alkaline solutions, colloids could be formed as Th oxyhydroxide with log
- 31  $[Th]_{(colloid [coll])} = -6.3 \pm 0.5$ , independent of ionic strength. In Mg solutions, the formation of
- 32 pseudocolloids (i.e., Th(IV)) sorbed onto  $Mg_2(OH)_3Cl 4H_2O(coll)$  led to an apparent increase of
- the total Th concentration up to  $10^{-5}$  M (Walther 2003, Degueldre and Kline 2007, Bundschuh et
- al. 2000). For these reasons, colloid formation is addressed in the WIPP PA.

## SOTERM-3.2.2 WIPP-Specific Results since the CRA-2004 and the CRA 2004 PABC

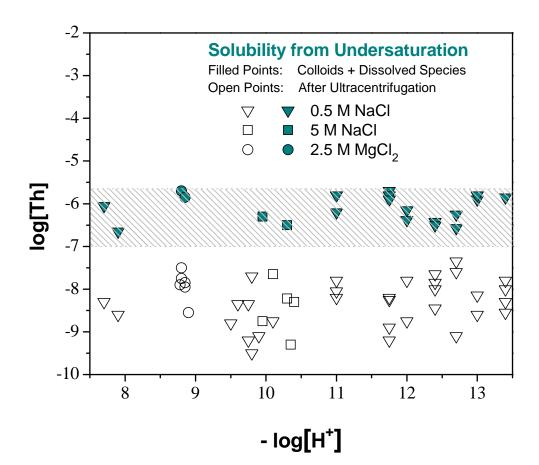
- 37 There were no new WIPP-specific data on Th solubility and speciation obtained since CRA-
- 38 2004. There were, however, a number of WIPP-relevant experiments reported in simplified
- 39 brine systems, mainly by researchers at Karlsruhe. These results were summarized above in the
- 40 context of their relationship to the environmental chemistry of Th in high-ionic-strength systems.
- These solubility data support the current WIPP PA assumptions on An(IV) solubility and extend 42



2

1

Figure SOTERM-5. Solubility of Amorphous Th(IV) Oxyhydroxide as a Function of
Carbonate Concentration in 5 M for pH = 2–8 (A) and pH – 8–13.5
(B). The Solid Lines are the Calculated Solubilities (Based on Data in
Altmaier et al. 2005).



1

2	Figure SOTERM-6. Solubility of Th(OH) <sub>4</sub> (am) Determined from Undersaturation in 0.5
3	NaCl, 5.0 M NaCl, and 2.5 M MgCl <sub>2</sub> . Filled Points: Total Th
4	<b>Concentrations (Including Colloids); Open Points: Th Concentrations</b>
5	Measured after Ultracentrifugation at 90,000 Revolutions Per Minute
6	$(5 \times 10^5 \text{ g})$ (Based on Data in Altmaier, Neck, and Fanghänel 2004).

past project data to a broader range of pH and carbonate levels. These results also note that Caenhanced carbonate complexation, something that has only been understood in the last couple of years, can greatly increase the solubility of IV actinides. This complexation, however, requires relatively high pH in combination with very high Ca levels, something that is not expected in the

11 WIPP. The expected pH and dissolved Ca levels predict little or no effect due to this complex.

### 12 SOTERM-3.3 Uranium Chemistry

13 U is not a TRU component, but is, by mass, expected to be the most prevalent actinide

14 component in the WIPP. Current estimates predict that ~647 metric tons will be placed in the

15 repository (see Table SOTERM-8). By mass, greater than 99% of this U will be the <sup>238</sup>U isotope,

with minor amounts of  $^{233}$ U,  $^{234}$ U,  $^{235}$ U, and  $^{236}$ U. U does not contribute significantly to the

17 calculation of actinide release through cuttings/cavings and spallings because of its low specific

18 activity. U release can occur through the Culebra in very small amounts because of its

19 potentially high solubility in the VI oxidation state.

- 1 U release, as the <sup>234</sup>U isotope, was calculated in the CRA-2004 PABC. In the WIPP PA, the
- 2 oxidation state distribution assumption is that U speciates as U(IV) in 50% of the PA vectors and
- 3 as U(VI) in the other 50% of the vectors. The U concentration for this oxidation state is
- 4 currently set at 1 mM (U.S. Environmental Protection Agency 2005), since there is no An(VI)
- 5 model in the WIPP. U(IV) solubility is calculated using the Th(IV) speciation data reported in
- 6 the FMT model. For the current WIPP PA assumptions, uranium does not contribute
- 7 significantly to the overall release of actinides from the WIPP.

### 8 SOTERM-3.3.1 Uranium Environmental Chemistry

9 U is by far the most studied of the actinides under environmentally relevant conditions. An

10 extensive review of this chemistry, as it relates to the WIPP case, was completed (Lucchini et al

11 2009) and more general reviews can be found (Morss, Edelstein, and Fuger 2006, Guillaumont et

12 al. 2003). An overview of U environmental chemistry is presented in this section.

### 13 SOTERM-3.3.1.1 Uranium Subsurface Redox Chemistry

14 U can theoretically exist in aqueous solution in the III, IV, V, and VI oxidation states (Hobart

15 1990; Keller 1971 [pp. 195–215]; Clark, Hobart, and Neu 1995). In the environment, however,

16 only the IV and VI oxidation states, which exist as  $U^{4+}$  and  $UO_2^{2+}$  species, are present.  $U^{3+}$ ,

17 should it be formed, is metastable and readily oxidized in aqueous solution, and U(V) only exists

as a very short-lived transient that instantaneously disproportionates to form U(IV) and U(VI)

19 species. The corresponding reduction potential diagram for U at pH = 0, 8, and 14 is given in

20 Figure SOTERM-7 (Morss, Edelstein, and Fuger 2006).

21

pH
0

	0:	+0.063 V		+0.613 V		-0.607 V	
U(VI)			$\rightarrow$ U(V) —		U(IV) -	→ U(III	)
	8:	$-0.23 \pm 0.05$		$+0.08\pm0.12$	<b>↑</b>	$-1.95 \pm 0.17$	
	14:	$-0.69 \pm 0.24$		$-0.03 \pm 0.24$		$-2.78 \pm 0.35$	
			+0.338 V				
			$-0.07\pm0.24$				
			$-0.36 \pm 0.12$				
Figure	SOTE	RM.7 Redu	ction Potential D	)iagram for U at n	H = 0.8	and 14 (Rased on	

- Figure SOTERM-7. Reduction Potential Diagram for U at pH = 0, 8, and 14 (Based on Data in Morss, Edelstein, and Fuger 2006). For the Expected Reducing and Mildly Basic pH Conditions in the WIPP, U(IV) is Predicted to be the Predominant Oxidation State.
- 26 Under oxidizing subsurface conditions typical of most near-surface groundwaters, U(VI) as
- 27  $UO_2^{2+}$  uranyl complexes, is the predominant oxidation state and is not easily reduced
- 28 geochemically. Thermodynamically, uranyl species are stable even under mildly reducing

- 1 conditions and are not reduced by some Fe(II) phases (see Table SOTERM-3). In anoxic WIPP
- 2 brine experiments with a hydrogen overpressure, uranyl persists as a stable hydrolytic or
- 3 carbonate complex for over two years (Reed and Wygmans 1997).
- 4 In the anoxic and strongly reducing environment expected in the WIPP, however, potential
- 5 reduction pathways exist. The two most important of these reduction pathways are reaction of
- 6 uranyl with reduced iron phases (Fe[0/II]), and bioreduction through enzymatic pathways by
- 7 anaerobic microbes, such as metal reducers, sulfate reducers, and methanogens (see Figure
- 8 SOTERM-2). For these reasons, U(IV) is the oxidation state expected to predominate in the
- 9 WIPP when brine inundation occurs.
- 10 The use of iron barriers in the removal of uranyl from groundwater is well established and has
- 11 been reported for the removal of U(VI) from groundwater using zero-valent iron barriers (Gu et
- 12 al. 1998, Fiedor et al. 1998, Farrell et al. 1999) and iron corrosion products formed in saline
- 13 solution (Grambow et al. 1996). However, in those studies, it was unclear whether the removal
- 14 of uranyl  $(UO_2^{2+})$  resulted from reductive precipitation or from adsorption onto the iron
- 15 corrosion products (Gu et al. 1998). In their experiments under saline conditions, Grambow et
- al. (1996) found that a large percentage of U was rapidly adsorbed onto the iron corrosion
- 17 products consisting of over 97% hydrous Fe(II) oxide, and very little U(IV) was found. The
- 18 complexity of the U-Fe- $H_2O-CO_2$  system explains the scarcity of the experimental data and the
- 19 lack of a predominant mechanism (reduction-precipitation or adsorption) for the removal of
- 20 U(VI) in the presence of iron.
- 21 Under anoxic conditions, Trolard et al. (1997) establishes that the corrosion of steel and iron
- 22 generates Fe(II)/Fe(III) hydroxide species known as green rusts. Green rusts contain a certain
- amount of nonhydroxyl anions (carbonate, halides, or sulfate); they have a high specific surface
- area (Cui and Spahiu 2002) and a high cation sequestration capacity (O'Loughlin et al. 2003).
- 25 They are considered metastable oxidation products of Fe(II) to magnetite Fe<sub>3</sub>O<sub>4</sub> and Fe(III)
- 26 oxyhydroxides (e.g., goethite  $\alpha$ -FeOOH) (O'Loughlin et al. 2003). A few experimental studies
- demonstrate that U(VI) is reduced to U(IV) by green rusts (Dodge et al. 2002, O'Loughlin et al.
- 28 2003). The formation of a UO<sub>2</sub> phase was measured by Extended X-Ray Absorption Fine
   29 Structure (EXAFS) analysis (O'Loughlin et al. 2003) or by X-Ray Absorption Near Edge
- Structure (EXAFS) analysis (O'Loughlin et al. 2003) or by X-Ray Absorption Near Edge
   Structure (XANES) analysis and confirmed by X-ray Photoelectron Spectroscopy and Fourier
- 30 Structure (XANES) analysis and confirmed by X-ray Photoelectron Spectroscopy and Fourier
- 31 Transform Infrared Spectroscopy (FTIR) (Dodge et al. 2002).
- 32 Banaszak, Rittman, and Reed (1998) have reviewed the important role of microbial processes in
- 33 the reduction of multivalent metals under anaerobic/reducing conditions. For uranyl in particular,
- 34 several studies exist that show that U(VI) is reduced to U(IV) species under a wide range of
- conditions (Lovley et al. 1991, Lovley et al. 1993, Barton et al. 1996, Huang et al. 1998,
- Abdelouas et al. 2000, Bender et al. 2000, Fredrickson et al. 2000). Most of this work pertains to
- 37 groundwater bacteria, and is not directly applicable to the WIPP.
- 38 There are relatively few studies that investigate the interaction of U with the halophiles that are
- 39 more typically present in WIPP brine. Some WIPP-relevant research was done (Francis et al.
- 40 2000), but this work was mostly focused on gas generation, not actinide interactions. It remains
- 41 to be demonstrated that the mechanisms leading to the bioreduction of U(VI) also extend to the
- 42 microbes present in the WIPP, although it is fully expected that this will be the case.

### 1 SOTERM-3.3.1.2 Solubility of U(IV)

2 Tetravalent U is expected to be the dominant oxidation state in the WIPP as a result of the

3 reducing conditions that will prevail. The solubility of U(IV) under these conditions is

4 analogous to that observed for Th (see Section SOTERM-3.2 and discussion in Section

5 SOTERM-4.1) and is, in fact, calculated in the WIPP PA with the Th(IV) database.

6 Under strictly reducing conditions, such as those expected in the WIPP, the most common and
7 stable U solid is U dioxide (UO<sub>2</sub>, uraninite) and associated hydrates. The aqueous species that
8 predominates between pH 5-10, at low carbonate concentration, is the neutral tetra-hydroxide

9 complex. This is described by the following equation:

 $U^{4+} + 4OH^{-} \leftrightarrow U(OH)_{4}(aq) \leftrightarrow UO_{2}(s) + 2H_{2}O \leftrightarrow UO_{2} \cdot xH_{2}O(s) + (2-x)H_{2}O$ (SOTERM.26)

12 The solubilities reported in the literature for hydrous  $UO_2 \cdot xH_2O(s)$ , amorphous (am)  $UO_2$ , or

13 microcrystalline UO<sub>2</sub> are very scattered (Neck and Kim 2001). The explanation in the NEA

14 review on U speciation (Guillaumont et al. 2003) is that the solubility data reported do not

15 correspond to a unique material, but rather to a range of U oxide solids that have different

16 thermodynamic stabilities. The species predominance diagrams for U are shown in Figure

17 SOTERM-8 for aqueous and solid phases (Casas et al. 1998), based on the thermodynamic

18 constants given for U at 25 °C by Guillaumont et al. (2003).

19 Experimentally,  $U^{4+}$  is readily oxidized to  $UO_2^{2+}$ . This occurs even when only trace levels of

20 oxygen, which are often below the limit of detection by most laboratory instrumentation, exist.

21 This explains why there are relatively few studies of  $U^{4+}$ . It is also problematic because there are

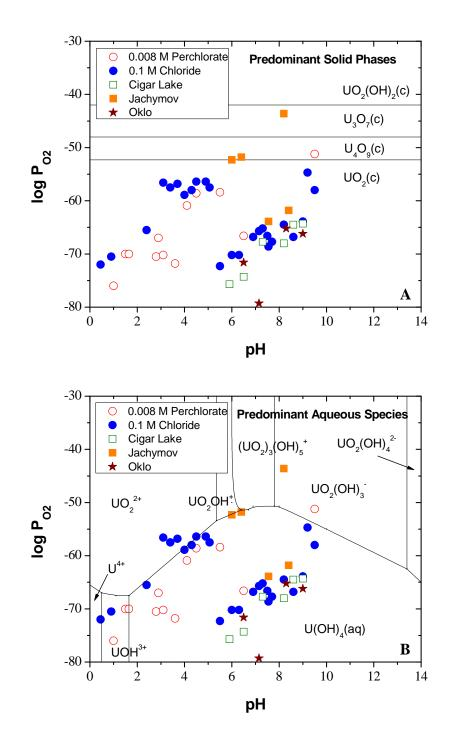
22 very large discrepancies in the literature as a result of experimental artifact. In particular, there

are a number of published results (Rai, Felmy, and Ryan 1990, Gayer and Leider 1957, Ryan and

- Rai 1983, Tremain et al. 1981, Casas et al. 1998) that suggest amphotericity for  $U^{4+}$  at pH >10.
- 25 This, however, likely resulted from combined effects of two experimental artifacts: (1) oxidation
- to  $UO_2^{2+}$ , which is much more soluble, and (2) the presence of carbonate, which is a strong
- 27 complexant of  $U^{4+}$ .

28 The solubility of U(IV) phases were also determined in simplified brines under conditions that

- 29 relate to the WIPP (Rai et al. 1997, Rai et al. 1998; Yajima, Kawamura, and Ueta 1995, Torerro
- 30 et al. 1994). These data are shown in Figure SOTERM-9. Rai et al. (1997) determine the
- 31 solubility of freshly precipitated UO<sub>2</sub>·xH<sub>2</sub>O(am) in NaCl and MgCl<sub>2</sub> solutions of various ionic
- 32 strengths. They estimate the concentration of  $U(OH)_4(aq)$  in equilibrium with  $UO_2 \cdot xH_2O(am)$  to
- be about  $10^{-8.0}$  M, and a number of data with greater concentrations in the neutral and alkaline
- range are ascribed to the presence of U(VI) in solution. This is in fair agreement with the value
- of  $10^{-(8.7 \pm 0.4)}$  M proposed by Yajima, Kawamura, and Ueta (1995). It is important to note that
- 36 U(IV) concentrations at pH >5 show no significant dependence on the initial solid phase (Figure
- 37 SOTERM-9); both fresh precipitates in oversaturation experiments or electrodeposited
- 38 microcrystalline UO<sub>2</sub>(s) in undersaturation experiments gave the same results (Torrero et al.
- 39 1994).



1



2

3	Figure SOTERM-8. Predominance Diagrams for U as a Function of Log P <sub>02</sub> and pH: (A)
4	Predominant Solid Phases; (B) Predominant Aqueous Species.
5	Experimental Log P <sub>O2</sub> – pH Measurements of the Experiments from
6	Casas et al. Open Dots: 0.008 M Perchlorate; Filled Dots: 1 M
7	Chloride; Open Squares: Cigar Lake; Filled Squares: Jachymov;
8	Stars: Oklo (Based on Data in Casas et al. 1998).

DOE/WIPP-09-3424

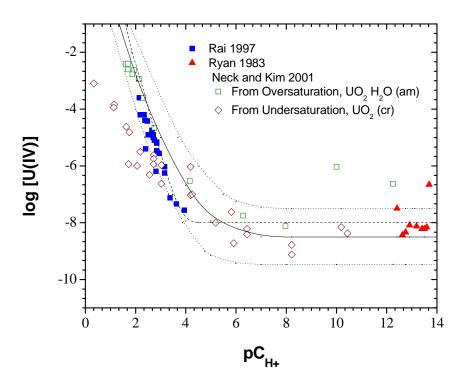




Figure SOTERM-9. Solubility of UO<sub>2</sub>(s) as a Function of pH at 20–25 °C (68–77 °F) in 1M 3 NaCl (based on Neck and Kim 2001). The Experimental Data are 4 from Ryan and Rai (1983), Rai et al. (1997), and Neck and Kim 5 (2001). The Solid Line is Calculated by Neck with Log  $K_{sp} = (-54.5 \pm$ 1.0) and the Hydrolysis Constants Selected in Neck and Kim (2001). 6 7 The Dotted Lines Show the Range of Uncertainty. The Dashed Line 8 is Calculated With the Model Proposed by Rai et al. (1997).

#### 9 SOTERM-3.3.1.3 Solubility and Speciation of U(VI)

10 U(VI) phases and aqueous species, although not expected to predominate in the WIPP, could be present due to the localized effects of radiolysis (see Section SOTERM-2.4.2). The WIPP PA 11

12 currently makes the conservative assumption that U(VI) species predominate in 50% of the PA

13 vectors. The solubility of U(VI) is, however, not explicitly calculated in WIPP PA, since there is

14 no model for actinides in the VI oxidation state. The potential contribution of U(VI) species to

the overall solubility of U in the WIPP is implicitly considered in the WIPP PA in the 1 mM 15

16 value for U solubility (U.S. Environmental Protection Agency 2005). Prior to this, the solubility

of U was defined as  $1.2 \times 10^{-5}$  M based on an assessment of the literature and existing WIPP-17

- 18 relevant experimental data by Hobart and Moore (1996).
- The role of carbonate  $(CO_3^{2-})$  in the U(VI) solubility is indeed important (Clark, Hobart, and Neu 19

20 1995, Guillaumont et al. 2003). In the absence of competing complexing ligands, carbonate

21 complexation will dominate the speciation of the uranyl ion under near-neutral pH conditions as

- 22 long as there is ample carbonate-bicarbonate available. Complexation constants for binary
- 23 U(VI) carbonate complexes at I = 0 M and 25 °C (77 °F) are listed in Table SOTERM-10
- 24

### 1Table SOTERM-10.Complexation Constants for Binary U(VI) Carbonate Complexes at2I = 0 M and 25 °C (Guillaumont et al. 2003)

Reaction and Solubility Product for UO <sub>2</sub> CO <sub>3</sub> (crystalline [cr])				
$UO_2CO_3(cr) \Rightarrow UO_2^{2+} + CO_3^{2-}$	$Log \; K^0_{\; SP(cr)} \text{= -14.76} \pm 0.02$			
Reactions and Formation Consta	ints $\beta^0_{nq}$ for $(UO_2)_n(CO_3)_q^{2n-2q}$			
$UO_2^{2+} + CO_3^{2-} = UO_2CO_3(aq)$	$Log \ \beta^0_{\ 11} \!= 9.94 \pm 0.03$			
$UO_2^{2+} + 2 CO_3^{2-} \Rightarrow UO_2(CO_3)_2^{2-}$	$Log \ \beta^0_{\ 12} \!= 16.61 \pm 0.09$			
$UO_2^{2+} + 3 CO_3^{2-} \Rightarrow UO_2(CO_3)_3^{4-}$	$Log \ \beta^0_{\ 13} \!=\! 21.84 \pm 0.04$			
$3 \text{ UO}_2^{2+} + 6 \text{ CO}_3^{2-} \rightleftharpoons (\text{UO}_2)_3(\text{CO}_3)_6^{6-}$	$Log \ \beta^0_{\ 36} \!= 55.6 \pm 0.5$			

3

4 (Guillaumont et al. 2003). The three monomeric complexes of general formula  $UO_2(CO_3)$ ,

5  $UO_2(CO_3)_2^{2-}$ , and  $UO_2(CO_3)_3^{4-}$  are present under the appropriate conditions. There is also

6 evidence from electrochemical, solubility, and spectroscopy data that support the existence of

7  $(UO_2)_3(CO_3)_6^{6-}, (UO_2)_2(CO_3)(OH)_3^{-}, and (UO_2)_{11}(CO_3)_6(OH)_{12}^{2-}$  polynuclear species, which can

8 only form under the conditions of high-metal-ion concentration or high ionic strength (Clark,

9 Hobart, and Neu 1995). At uranyl concentrations above  $10^{-3}$  M, the trimeric cluster

10  $(UO_2)_3(CO_3)_6^{-1}$  can also be present in significant concentrations. When the uranyl ion

11 concentration begins to exceed the carbonate concentration, hydrolysis will play an increasingly

12 important role (Clark, Hobart, and Neu 1995).

13 It is generally accepted that the major complex in solution at high carbonate concentrations is

14  $UO_2(CO_3)_3^{4-}$  (Kramer-Schnabel et al. 1992, Peper et al. 2004). However, at I = 0.5 M and I = 3

15 M, the polynuclear  $(UO_2)_3(CO_3)_6^{6-}$  species becomes an important competitor of  $UO_2(CO_3)_3^{4-}$ .

16 Grenthe et al. (1984) indicated that the formation of  $(UO_2)_3(CO_3)_6^{6-}$  is favored at high ionic

17 strengths as a result of possible stabilization of the complex by ions of the background

18 electrolyte.

19 The solubility of U(VI) in the WIPP is defined by the combined contribution of two processes:

20 hydrolysis with oxyhydroxide phase formation, and carbonate complexation with U carbonate

21 phase formation. These are both very complex systems, and there are many proposed speciation

22 schemes. In carbonate-free or low-carbonate solutions, the speciation of U(VI) is dominated by

23 hydrolysis.

24 The solubility of uranyl carbonate  $UO_2CO_3$  and the formation constants for the associated

25 complexes were determined at 25 °C (77 °F) in 0.1M NaClO<sub>4</sub> by Kramer-Schnabel et al. (1992).

26 The authors noticed a change in the composition of the solid when the pH increased above 6.5.

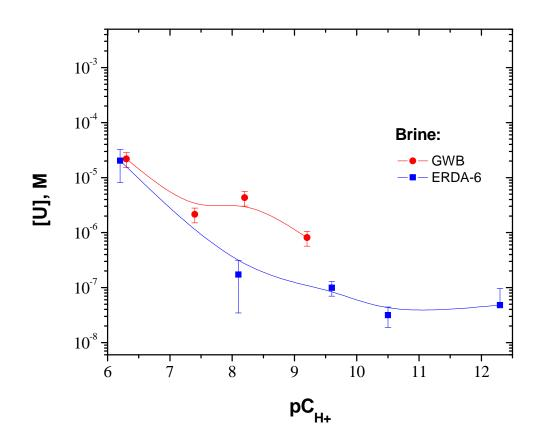
27 Using <sup>14</sup>C-labeled carbonate and X-ray analysis, they observed that UO<sub>2</sub>CO<sub>3</sub> changed to a mixed

- 28 uranyl-hydroxy-carbonate at pH >6.5 and to uranyl hydroxide or sodium diuranate at pH >8.
- 29 The different transition states were not characterized in detail. In an earlier investigation, the
- 30 existence of hydroxycarbonato uranyl species in the neutral pH range at 25 °C was also
- 31 determined. An important observation from these studies is that the U concentration in solutions
- 32 decreases with increasing ionic strength when  $UO_2CO_3$  is the major aqueous U species.

- 1 At high pH, Yamamura et al. (1998) demonstrate that hydrolysis overwhelms carbonate
- 2 complexation. The solubility of U(VI) was measured in highly basic solutions  $(11 \le pH \le 14)$  at
- an ionic strength of I = 0.5 2 M over a wide range of carbonate concentrations ( $10^{-3} 0.5$  M)
- 4 using both oversaturation and undersaturation approaches. In the oversaturation experiments, the
- solubility of U(VI) decreased with increasing equilibration time from one week to one year and
  was explained as an increase in the crystallinity of the solid phase with aging. The solid phase
- 7 was identified as Na<sub>2</sub>U<sub>2</sub>O<sub>7</sub>·xH<sub>2</sub>O by XRD. The undersaturation experiments conducted for one
- 8 month with the solid phase indicated a rapid equilibrium. These data were interpreted by
- 9 considering the formation of  $UO_2(OH)_3^-$ ,  $UO_2(OH)_4^{2-}$  and  $UO_2(CO_3)_3^{4-}$  (Yamamura et al. 1998).
- 10 The influence of carbonate on U(VI) solubility in highly saline solutions was investigated by Lin
- 11 et al. (1998) and Fanghänel and Neck (2002). Lin et al. (1998) evaluated U(VI) solubilities with
- 12 up to 5M NaCl in a range of carbonate concentrations. At carbonate-ion concentrations greater
- 13 than  $10^{-7}$  M, UO<sub>2</sub>(CO<sub>3</sub>)<sub>3</sub><sup>4-</sup> was the dominant U(VI) complex in solution. At higher CO<sub>2</sub> partial
- 14 pressures, the solubility-controlling solid phase was found to be  $UO_2CO_3(s)$ , whereas at lower
- 15 partial pressures, sodium uranate was identified as the solid phase in NaCl-saturated solutions.
- 16 This study, although interesting, is of questionable use to the WIPP because the details were not
- 17 fully published.
- 18 The solubility-controlling U(VI) solid phases are schoepite-type phases UO<sub>3</sub>·xH<sub>2</sub>O(s). This was
- 19 reported by Sandino and Grambow (1994) as corrosion products of spent fuel in long-term
- 20 leaching experiments under oxidizing conditions. However, in complex systems where many
- 21 other elements are present, the uranyl hydroxides are not predicted to predominate in the long
- term. Specifically, they undergo a transformation into different phases that can include divalent
- 23 cations (e.g.,  $Ca^{2+}$ ,  $Pb^{2+}$ ,  $Ba^{2+}$ ) and monovalent cations, such as K<sup>+</sup> or Na<sup>+</sup> (Sandino and
- Grambow 1994). The transformation reaction is generally dependent on pH and groundwater
- 25 composition. As an example, Fanghänel and Neck (2002) observed the formation of a sodium
- 26 (Na) uranate phase [clarkeite, NaUO<sub>2</sub>O(OH)·H<sub>2</sub>O] in 5M NaCl experiments at pH 8. The extent 27 to which these alleal uranate salts contribute to L solubility in the higher complexity brings
- to which these alkali uranate salts contribute to U solubility in the higher-complexity brines
- 28 expected in the WIPP is not clear.
- 29 The U solid phases formed in the presence of carbonate were also investigated. Meinrath and
- 30 Kimura studied solid-liquid equilibria of U(VI) at 100, 0.98 and 0.03% CO<sub>2</sub> partial pressures in
- 31 the pH range 2.8-4.6 in 0.1M NaClO<sub>4</sub> solution at  $(24 \pm 2)$  °C (Meinrath and Kimura 1993). The
- 32 solid phase formed under 100% CO<sub>2</sub> partial pressure was found as a faint, yellow-greenish
- powder. It was identified by XRD as rutherfordine (UO<sub>2</sub>CO<sub>3</sub>). At 0.98 and 0.03% CO<sub>2</sub> partial
- 34 pressures, the solids generated were bright yellow, and identified by XRD as schoepite
- $(UO_3 \cdot 2H_2O)$ . The authors established that the phase transition between these two phases
- 36 (rutherfordine and schoepite) occurs at a CO<sub>2</sub> partial pressure of 2.8% (Meinrath and Kimura
- 37 1993). This estimated value is in agreement with the experimental results of Grenthe et al.
- 38 (1984) who report rutherfordine as a solubility-limiting solid phase at partial pressures  $\geq 4.8\%$
- 39 CO<sub>2</sub>.

## SOTERM-3.3.2 WIPP-Specific Results since the CRA-2004 and the CRA-2004 PABC

- 3 The solubility of U(VI) in the absence of carbonate was extensively studied since CRA-2004 in
- 4 simulated GWB and ERDA-6 brine (Lucchini et al. 2009). An overview of these results is
- 5 shown in Figure SOTERM-10, and a comparison of these results with other solubility data in the
- 6 literature is given in Table SOTERM-11. The measured U(VI) solubilities were about  $10^{-6}$  M in
- 7 GWB brine at  $pC_{H+} \ge 7$  and about  $10^{-8} 10^{-7}$  M in ERDA-6 at  $pC_{H+} \ge 8$ . These results put an
- 8 upper bound of  $\sim 10^{-5}$  M for the solubility of uranyl in the carbonate-free WIPP brines for the
- 9 investigated range of experimental conditions. At the expected  $pC_{H+}$  in the WIPP (~8.7), the
- 10 measured uranium solubility was between  $10^{-7}$  M and  $10^{-6}$  M.



11

Figure SOTERM-10. U(VI) Solubility in Carbonate-Free Brine Versus pC<sub>H+</sub> for GWB
 (Top Curve) and ERDA-6 (Bottom Curve). These Correspond to
 Data Obtained After 705-day Equilibration Using an
 Oversaturation Approach (Lucchini et al. 2009).

Table SOTERM-11. Solubility of U(VI) in High-Ionic-Strength Media

U(VI) Concentration (M)	pC <sub>H+</sub>	Solution	Time (days)	Solid	Reference
$(2.8 \pm 1.8) \times 10^{-5}$	8.9	5M NaCl	$\approx 50$	Na <sub>0.68</sub> UO <sub>3.34</sub> · (2.15±0.10)H <sub>2</sub> O	Diaz-Arocas and Grambow 1998
$(8.2 \pm 4.6) \times 10^{-5}$	7.6	5M NaCl	≈ 110	Na <sub>0.45</sub> UO <sub>3.23</sub> · (4.5±0.1)H <sub>2</sub> O	Diaz-Arocas and Grambow 1998
$(4.2 \pm 1.9) \times 10^{-4}$	7.1	5M NaCl	$\approx 170$	Na <sub>0.29</sub> UO <sub>3.15</sub> · (2.9±0.2)H <sub>2</sub> O	Diaz-Arocas and Grambow 1998
$(2.8 \pm 0.9) \times 10^{-6}$	6.5	5M NaCl	$\approx 170$	Na <sub>0.14</sub> UO <sub>3.07</sub> · (2.5±0.1)H <sub>2</sub> O	Diaz-Arocas and Grambow 1998
$(1.82 \pm 0.01) \times 10^{-3}$	8.4	Brine (air atmosphere)	100	α-schoepite (oversaturation)	Yamazaki et al. 1992
$(1.81 \pm 0.01) \times 10^{-3}$	8.4	Brine (air atmosphere)	100	α-schoepite (oversaturation)	Yamazaki et al. 1992
$(1.40 \pm 0.05) \times 10^{-3}$	8.4	Brine (air atmosphere)	244	α-schoepite (undersaturation)	Yamazaki et al. 1992
$(1.80 \pm 0.05) \times 10^{-3}$	8.4	Brine (air atmosphere)	244	α-schoepite (undersaturation)	Yamazaki et al. 1992
$(3.8 \pm 0.4) \times 10^{-7}$	10.4	Brine (initial 0.11mM HCO <sub>3</sub> <sup>-</sup> )	150	$Mg(OH)_2$ and $K_2U_2O_7$ (oversaturation)	Yamazaki et al. 1992
$(3.1 \pm 0.3) \times 10^{-7}$	10.4	Brine (initial 0.11mM HCO <sub>3</sub> <sup>-</sup> )	150	$Mg(OH)_2$ and $K_2U_2O_7$ (oversaturation)	Yamazaki et al. 1992
$(1.7 \pm 1.4) \times 10^{-7}$	8.1	ERDA-6	705	To be determined (oversaturation)	Lucchini et al. 2009
$(9.9 \pm 3.0) \times 10^{-8}$	9.6	ERDA-6	705	To be determined (oversaturation)	Lucchini et al. 2009
$(3.1 \pm 1.3) \times 10^{-8}$	10.5	ERDA-6	705	To be determined (oversaturation)	Lucchini et al. 2009

2

1

3 The most important observations from these U(VI) solubility studies were

The measured solubility of U(VI) in the absence of carbonate was ~10 - 100 times lower that those reported by others in the literature and well below the current 1 mM limit used in the WIPP PA (which applies to all conditions, including carbonate). These lower solubilities reflect the lack of oxygen and carbonate in the brine systems investigated.

8 • U(VI) solubility does not exhibit amphoteric behavior.

- A difference in U(VI) solubility between the two brines investigated was noted, with U
   concentrations in GWB ~10 times higher at pH > 8. This is caused by the complexation of
   U(VI) with the higher borate and sulfate concentrations in GWB.
- 4 The new WIPP-specific data do not address the more important issue of the effects of carbonate 5 complexation on U(VI) solubility, but they do establish a baseline to determine this effect.

### 6 SOTERM-3.4 Neptunium Chemistry

7 The WIPP repository is projected to contain  $\sim 10$  kg of Np, primarily as the <sup>237</sup>Np isotope (see

8 Table SOTERM-8). Its inventory increases with time from the decay of <sup>241</sup>Am and the

9 possibility of  $^{238}$ U (n, 2n) reactions, but this increase is projected to be less than a factor of two

10 during the regulatory period of the WIPP. In the WIPP PA, Np speciates as Np(IV) in 50% of

11 the PA vectors and as Np(V) in the other 50% of the PA vectors. The contribution of Np to

12 actinide release from the WIPP was included in the CRA-2004 PABC (Brush and Xiong 2005a;

13 Leigh et al. 2005) calculation, but its effect on release was negligible. Arguments have also been

14 made that it should be excluded from consideration in the WIPP PA based on its low inventory

15 (Brush and Garner 2005).

### 16 SOTERM-3.4.1 Neptunium Environmental Chemistry

17 The environmental chemistry of Np is somewhat unique in the actinide series as a result of the

18 relatively high stability of the  $NpO_2^+$  species, which is in the V oxidation state, under a wide

19 range of conditions typically found in the subsurface. This oxidation state is prevalent when

20 oxidizing conditions predominate (Hobart 1990). It is mobile because it has a relatively high

solubility and it is not strongly sorbed or complexed. It does not hydrolyze strongly, with little

or no measurable hydrolysis until pH >7 (Neck, Kim, and Kanellakopulos 1992; Itagaki et al.
 1992). Much of the complexation data for inorganic and organic complexes for Np pertains to

the V oxidation state for this reason (Lemire et al. 2001). The log  $K_{sp}$  for NpO<sub>2</sub>OH (s) is 4.5 ±

25 0.06 (Neck, Kim, and Kanellakopulos 1992).

Np can, however, actually exist in up to five oxidation states in aqueous media. The redox
potentials under basic conditions are (Marinot and Fuger 1985):

31 Only the Np(IV) and Np(VI) oxidation states, in addition to Np(V), can exist under the right

32 conditions in reducing or oxidizing groundwater (Hobart 1990; Keller 1971 [pp. 195–215]; Clark Habert and New 1995). These with a  $Ne^{4+}$  complete and  $NeO^{2+}$  complete Net New 1995.

33 Clark, Hobart, and Neu 1995). These exist as  $Np^{4+}$  complexes and  $NpO_2^{2+}$  complexes. Np(VI),

34 unlike Np(V), is strongly hydrolyzed at near-neutral pH and is readily reduced by many

constituents typically found in groundwater (e.g., organics and most reduced metals). For these
 reasons, it does not tend to persist in groundwater under most conditions.

37 Under reducing anoxic conditions,  $Np^{4+}$  species can predominate. These  $Np^{4+}$  species readily

undergo hydrolysis and are comparable to  $Pu^{4+}$  in this regard. This system is highly irreversible

- and probably polymeric in nature, as is observed for Pu<sup>4+</sup>. The measured solubility of Np<sup>4+</sup> is 1
- $10^{-8.5}$  to  $10^{-8.1}$  M with Np(OH)<sub>4</sub>, not Np(OH)<sub>5</sub>, as the predominant aqueous species (Rai and 2
- Rvan 1985, and Eriksen et al. 1993). The importance and predominance of the Np(IV) oxidation 3
- 4 state in reducing conditions is even more pronounced when anaerobic bacteria are present.
- 5 Np(V) was readily reduced by sulfate-reducing bacteria (Banaszak, Reed, and Rittmann 1998)
- 6 and methanogenic consortia (Banaszak et al. 1999), and precipitated as Np(IV) solids.
- 7 In WIPP-specific experiments, Reed and Wygmans (1997) found spectroscopic evidence for
- 8 reduction of Np(VI) to Np(V) in ERDA-6 (Castile) brine at pH 10, and have observed complete
- 9 reduction of Np(VI) to Np(V) in G-Seep (Salado) brine at pH 7 when no iron or microbial
- 10 activity were present. In the presence of oxalate, citrate, and EDTA, Reed and Wygmans (1997)
- 11 have observed rapid and complete reduction of Np(VI) to Np(V) coupled with a slower
- 12 formation of Np(IV) species. The stability of Np(V) under these conditions is further confirmed
- 13 by Neck, Runde, and Kim (1995), who showed that Np(V) carbonate complexes are stable in 5M
- 14 NaCl.
- 15 In the expected WIPP environment, however, where anoxic and reducing conditions with
- microbial activity and reduced iron are expected to be present, Np(IV) is expected to be the 16

17 predominant oxidation state (Rai and Ryan 1985, Rai, Strickert, and McVay 1982a, Kim et al.

18 1985, Pryke and Rees 1986). This is based on studies of the solubility of NpO<sub>2</sub>OH in 1 M and

5 M NaCl solutions at pH 6.5 where the reduction of Np(V) to Np(IV) was observed (Kim et al. 19

20 1985, Neck, Kim, and Kanellakopulos 1992).

#### SOTERM-3.4.2 WIPP-Specific Results since the CRA-2004 and the CRA-21 **2004 PABC** 22

23 There are no new WIPP-relevant results on the chemistry and speciation of Np since CRA-2004 24 and the CRA-2004 PABC.

#### 25 **SOTERM-3.5** Plutonium Chemistry

26 Pu is a key TRU component that contributes significantly to the potential for TRU release from

- the WIPP under all release mechanisms considered by PA. Pu isotopes, estimated to be ~10 27
- metric tons at the time of closure, represent approximately 89% of the Ci content for actinides in 28
- TRU waste (see Table SOTERM-7). There are five isotopes of Pu that make a significant contribution to the Pu inventory, but <sup>239</sup>Pu, <sup>238</sup>Pu, and <sup>241</sup>Pu are the major contributors to the Ci 29
- 30
- 31 content. Under the conditions expected in the WIPP, Pu(IV) is expected to be the predominant
- 32 oxidation state (Weiner 1996). A more extensive review of Pu subsurface speciation issues as
- 33 they pertain to the WIPP case was completed (Reed et al. 2009).
- 34 In the WIPP PA, all of the Pu is assumed to be reduced and present in the III or IV oxidation
- 35 state. Half of the PA vectors contain 100% Pu(III), with the other half of the vectors containing
- 36 100% Pu(IV) species. Because the solubility of Pu(III) is roughly 10 times higher, the
- 37 assumption that it is present is a conservatism built into the WIPP PA. The two higher-valent Pu
- 38 oxidation states, Pu(V) and Pu(VI), are not considered in the PA because they cannot persist
- 39 under the expected reducing and anoxic conditions in the WIPP.

### 1 SOTERM-3.5.1 Plutonium Environmental Chemistry

- 2 Generally, Pu can exist in oxidation states III, IV, V, VI, and VII (Katz, Seaborg, and Morss
- 3 1986, p. 781). Of these, only Pu(V), Pu(IV), and Pu(III) are expected to be important under
- 4 environmentally relevant oxidizing and reducing conditions. Pu(VII) is very unstable and exists
- 5 only in extremely basic solutions (for example, 7 M NaOH) that are not expected in the WIPP.
- 6 Pu(VI) can persist in the WIPP in the absence of reductants, but is readily reduced in the
- 7 presence of Fe(II/0) species, reduced by many organic chelators (Reed et al. 1998), and reduced
- 8 in anaerobic, biologically active systems (Reed et al. 2007; Icopini, Boukhalfa, and Neu 2007).
- 9 The reduction of Pu(VI), under WIPP-relevant conditions, was shown by Clark and Tait (1996),
- 10 Reed and Wygmans (1997), and Reed et al. (2007).

### 11 SOTERM-3.5.1.1 Importance of Redox for Plutonium Speciation

- 12 The role and importance of redox reactions in determining actinide mobility and solubility are
- 13 beyond question (Van Luik et al. 1987; Allard 1982; Choppin and Rao 1992). The redox
- potentials for the various oxidation states at pH 7 are (Cleveland 1979, pp. 11–46)

15  
16  
17  
18  

$$+0.77 V +1.11 V -0.63 V$$
  
 $PuO_2(OH)_2 (aq) \rightarrow PuO_2^+ \rightarrow PuO_2 \cdot H_2O (s) \rightarrow Pu^{3+}$  (SOTERM.28)  
 $+0.94 V$ 

- A typical phase diagram for Pu in groundwater that illustrates the importance of redox is shownin Figure SOTERM-11.
- 21 Higher-valent Pu, specifically Pu(V) and Pu(VI), can be present in near-surface oxidizing
- 22 groundwaters (Orlandini, Penrose, and Nelson 1986). The association of Pu(V) with organic
- 23 colloidal material was proposed as the mechanism by which subsurface migration occurred.
- 24 Pu(VI), in near-neutral systems, is strongly and irreversibly hydrolyzed (Okajima and Reed
- 25 1993). It is also readily reduced by organics and reduced metal species even when oxygen is
- 26 present to form Pu(V), and is not generally stable under most groundwater-relevant conditions.
- 27 Pu(V), by analogy with Np(V), does not undergo hydrolysis until pH >7 and tends to form weak
- complexes. It readily disproportionates to form Pu(IV) and Pu(VI) at high concentrations and is relatively easy to reduce in the environment under anoxic conditions. Fe<sup>2+</sup>(aq), Fe(II) minerals,
- 30 and metallic iron reduce Pu(V) to Pu(IV).
- 31 In geochemical systems, redox control is often interpreted in terms of the iron, and in a broader
- 32 sense, reduced metal, mineralogy, and associated aqueous chemistry (Sanchez, Murray, and
- 33 Sibley 1985, White, Yee, and Flexser 1985). In the WIPP case, iron will undergo anoxic
- 34 corrosion, producing  $Fe^{2+}$ . Both metallic iron ( $Fe^{0}$ ) and  $Fe^{2+}$  have been shown to quantitatively
- reduce Pu(VI) in the WIPP brines to either Pu(IV) or Pu(III). Clark and Tait (1996) and Felmy et al. (1996) have experimentally observed the reduction of Pu(VI) carbonates by either  $Fe^0$  or
- $Fe^{2+}$  to Pu(IV). In the absence of carbonates, a quantitative reduction of Pu(VI) is also observed,
- but the oxidation state of the resulting species cannot be definitively determined because its
- 39

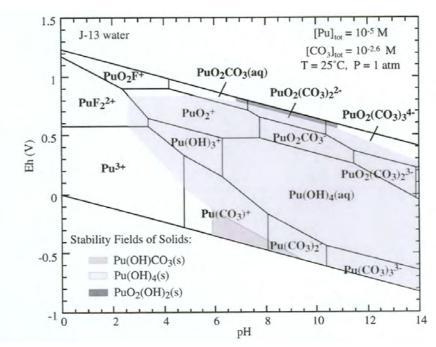


Figure SOTERM-11. Speciation Diagram for Plutonium in Carbonated Low-Ionic Strength Groundwater (Based on Data Presented in Runde et al.
 2002). This Illustrates the Expected Lower Solubility of Reduced
 Pu, Shows Pu(IV) Rather Than Pu(III) Species at Near-Neutral pH,
 and Suggests That the Dominant Pu Species in the pH 8-9 Range are
 Hydrolytic Species with Lesser Contributions From Carbonate.

### 8 concentration is below the lower detection limit of the oxidation state analytical process (about $\frac{1}{2}$

9  $10^{-9}$  M). However, since this concentration is well below the expected solubility of Pu(V)

10 species, it was reasonably assumed that the Pu must have been reduced to either the IV or III

11 oxidation state. Neretnieks (1982) has shown that when dissolved actinides in moving

12 groundwater came in contact with Fe(II), the actinides were reduced to a much-less-soluble

13 oxidation state and precipitated.

1

- 14 Pu(III) is not predicted to be stable under the expected WIPP conditions. There are some
- 15 mechanisms, however, identified in which Pu(III) species can be formed. Felmy et al. (1989)
- 16 observed some Pu(III) in the WIPP brines at neutral and slightly basic conditions. PA
- 17 conservatively takes account of these minor mechanisms by assuming that Pu is speciated as
- 18 Pu(III) in 50% of the PA vectors.

### 19 SOTERM-3.5.1.2 Bioreduction of Higher-Valent Plutonium

20 Comprehensive and critical reviews of how actinide species and microorganisms interact have

- 21 been published (Banaszak, Rittmann, and Reed 1998; Neu, Ruggiero, and Francis 2002).
- 22 General aspects of this were discussed in Section SOTERM-2.4.1.2. Additionally, the important
- role of microbial activity through biotic transformations (Francis 1990; Zitomer and Speece
- 24 1993; Banaszak, Rittmann, and Reed 1998; Rittmann, Banaszak, and Reed 2002; Reed et al.

- 1 2007) in defining oxidation state distribution of multivalent metals and actinides has been
- 2 recognized.
- 3 Although the bioreduction of uranyl and neptunyl species is well established, there are relatively
- 4 few studies of the bioreduction of plutonyl species. Reed et al. (2007) demonstrate that
- 5 Shewanella alga, a ubiquitous metal-reducing soil bacteria, reduces Pu(V) to Pu(III/IV) species.
- 6 Icopini, Boukhalfa, and Neu (2007) have shown that *Geobacter* and *Shewanella odeinensis* also
- 7 reduce higher-valent Pu to Pu(III/IV) species.
- 8 These Pu data are consistent with the oxidation state predictions in microbially active systems
- 9 shown in Figure SOTERM-2. It is particularly important to note that Pu(IV) is the expected
- 10 oxidation state under a wide range of anoxic subsurface conditions, with no Pu(V) or Pu(VI)
- 11 species expected. The recent Pu bioreduction results confirm that highly reducing conditions are
- 12 being generated by metal-reducing bacteria under anaerobic growth conditions and support the
- 13 current WIPP PA assumption that higher-valent actinides cannot persist when the concentration
- 14 of dissolved actinides is important and microbial activity is prevalent.
- 15 There are no studies on the bioreduction of Pu(V/VI) under WIPP-relevant conditions.
- 16 Halophiles (Gillow et al. 2000) typically found and expected to predominate in the WIPP
- 17 environment have not been studied in the context of their tendency and ability to reduce higher-
- 18 valent actinides. Since there is a high expectation that geochemical reactions alone will produce
- 19 an anoxic, strongly reducing environment in the WIPP, halophiles, by analogy, are also expected
- 20 to cause the bioreduction of multivalent actinides in the WIPP by both indirect cometabolic and
- 21 direct enzymatic pathways.

### 22 SOTERM-3.5.1.3 Thermodynamic Stability of Higher-Valent Plutonium: PuO<sub>2+x</sub>

- 23 It has long been held that Pu oxide, as PuO<sub>2</sub>, is the thermodynamically favored form of Pu oxide.
- 24 This oxide is likely the predominant form of Pu in TRU waste and is believed to be the most
- 25 important phase under WIPP-related conditions. In the last few years, however, there have been
- 26 a number of studies that question this key and fundamental assumption.
- 27 Haschke, Allen, and Morales (2000) report that near-stoichiometric plutonium dioxide reacts
- with water vapor at temperatures between 25 °C and 350 °C (77 °F and 662 °F) according to the following reaction:
- 30

$$PuO_2(s) + xH_2O(g) \rightarrow PuO_{2+x}(s) + xH_2(g)$$
 (SOTERM.29)

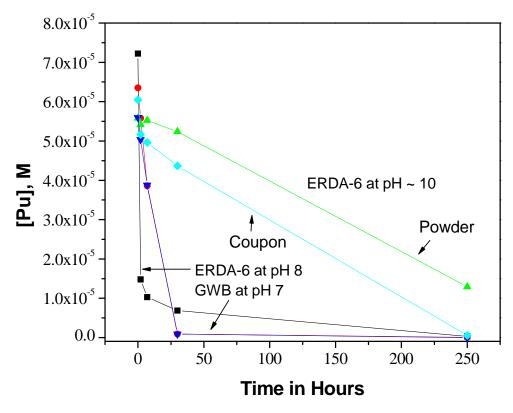
- Here, water vapor is reduced by polycrystalline PuO<sub>2</sub> to produce hydrogen (H) and a previously
- 32 unknown higher-oxide  $PuO_{2+x}$  with x as large as 0.27. If only Pu(IV) and Pu(V) are present in
- 33 PuO<sub>2.27</sub>, this oxide has 46% Pu(IV) and 54% Pu(V). Once formed, the PuO<sub>2+x</sub> may dissolve in
- 34 contact with groundwater to form aqueous  $PuO_2^+$  or  $PuO_2^{2+}$  species (Haschke and Ricketts 25 1005)
- 35 1995).
- 36 There remains some controversy about the mechanisms that led to the observation of higher-
- 37 valent Pu in the  $PuO_{2+x}$ . This process only occurs under unsaturated conditions at high relative
- 38 humidities. Haschke, Allen, and Morales (2000) argue that this conversion is due to a chemical

- 1 reaction (that is, the above reaction has a Gibbs energy less than zero) rather than a radiolysis-
- 2 induced reaction because the reaction rate is temperature dependent. However, there seems to be
- 3 some contribution from radiolysis in this process and this may be the dominant mechanism
- 4 (LaVerne and Tandon 2002). Neither of these mechanisms are expected to impact WIPP
- 5 repository performance.
- 6 The behavior of  $PuO_2$  in contact with water was studied as a function of time by means of the
- 7 short-lived isotope <sup>238</sup>Pu, as well as the longer-lived <sup>239</sup>Pu (Rai and Ryan 1982b). This study
- 8 concluded that crystalline PuO<sub>2</sub>, amorphous PuO<sub>2</sub>, and amorphous PuO<sub>3</sub>·xH<sub>2</sub>O all convert to a
- 9 material intermediate between crystalline  $PuO_2$  and a hydrated amorphous material that contains
- both Pu(IV) and Pu(VI). These authors hypothesized that alpha particles generated by <sup>238</sup>Pu or
- <sup>239</sup>Pu irradiated water to generate OH radicals that reacted to form Pu(V) and/or Pu(VI) on the
- 12 oxide surface. These observations are why the formation of localized oxidizing zones, where
- some higher-valent Pu can persist, is recognized in the WIPP PA. Reduction of these species,
   however, leads to a reformation of Pu(IV) hydrous oxide precipitates.
- 15 The overall issue of a thermodynamic driver for higher-valent Pu oxides, although it has received
- 15 The overall issue of a merinodynamic driver for higher-valent Pu oxides, although it has received 16 much recent attention in the literature, is not yet resolved, but has a relatively insignificant
- 17 impact on the WIPP regardless of the mechanisms at work. A prolonged unsaturated phase in
- the WIPP could lead to the formation of some  $PuO_{2+x}$ , but this will be quickly overwhelmed in
- an aqueous environment and the higher-valent Pu will be reduced to Pu(III/IV) species, as
- 20 described in Section SOTERM-3.5.1.1 and Section SOTERM-3.5.1.2. Both DBR and transport-
- 21 release scenarios assume brine inundation and, correspondingly, the rapid introduction of
- 22 reducing conditions.

## SOTERM-3.5.2 WIPP-Specific Results since the CRA-2004 and the CRA 2004 PABC

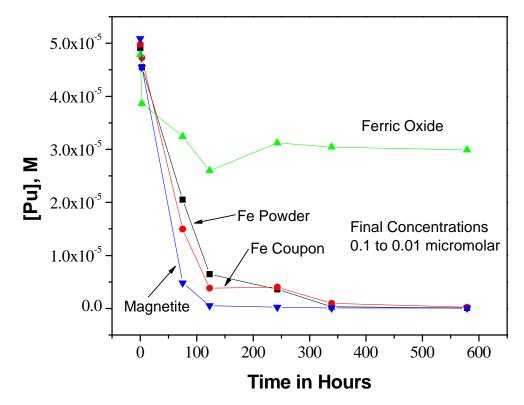
- 25 General studies of Pu in brine have been done by a number of investigators (Büppelmann et al.
- 26 1986; Büppelmann, Kim, and Lierse 1988; Clark, Hobart, and Neu 1995; Nitsche et al. 1992;
- 27 Nitsche et al. 1994; Pashalidis et al. 1993; Villareal, Bergquist, and Leonard 2001; Reed et al.
- 28 1993; Reed, Okajima, and Richmann 1994; Reed and Wygmans 1997). There has also been an
- assessment of the actinide chemistry in the WIPP CCA (Oversby 2000; Brush, Moore, and Wall
- 30 2001; U.S. Environmental Protection Agency 2006). These studies confirm reduction of higher-
- 31 valent Pu under the expected WIPP conditions and establish the key speciation trends for Pu in
- the WIPP. These trends, however, are captured in the WIPP PA through analogy with Am(III)
- 33 for Pu(III) and with Th(IV) for Pu(IV).
- 34 WIPP-specific experiments and progress were made in two important areas since CRA-2004 and
- 35 CRA-2004 PABC. The first is that a series of experiments to determine the solubility of
- 36 neodymium (Nd) in the WIPP brine were completed (Borkowski et al. 2008). Nd is an
- 37 oxidation-state-invariant analog for the III actinides and, in this context, is an analog for the
- 38 solubility of Pu(III). These results are summarized in Section SOTERM-3.6.2 and support the
- 39 current WIPP PA solubilities in the CRA-2004 PABC.
- 40 The second area of progress was in the completion and publication of WIPP-specific
- 41 experiments that establish the reduction of higher-valent Pu(V/VI) species by reduced iron in the

- 1 brine. A series of WIPP-specific experiments performed by researchers at Argonne were
- 2 confirmed and published (Reed et al. 2006). Additionally, experiments were performed to
- 3 further confirm the reduction of higher-valent Pu and establish its reactivity with iron oxides
- 4 (Reed et al. 2009).
- 5 Iron and lead (Pb) have an important role as reducing agents for Pu in the V and VI oxidation
- 6 state. Under the conditions expected in the WIPP, iron can exist as Fe(0), Fe(II), and small
- 7 amounts of Fe(III) species, and lead can exist as Pb(0) and Pb(II) species. The expected
- 8 importance of these two metals is based on the redox-half-reaction potentials for the reduced
- 9 metal oxidation states Fe(0/II) and Pb(0/II) relative to Pu(V/VI), and the significant amount of
- 10 these two metals present in the WIPP. Whereas, for U, the existence of favorable redox
- 11 potentials are somewhat dependent on the speciation of Fe and Pb, the existence of reduced iron
- 12 and Pb always lead to favorable redox conditions for the reduction of both Pu(V) and Pu(VI)
- 13 species under a wide range of conditions.
- 14 Two key figures from Reed et al. (2009) that demonstrate the reduction of Pu(V/VI) are shown
- 15 (Figure SOTERM-12 and Figure SOTERM-13). In Figure SOTERM-12, both powder and
- 16 coupon forms of zero-valent iron led to the rapid (few days) reduction of Pu(V/VI). XANES
- 17 analysis confirmed that Pu(IV) was produced.



19	Figure SOTERM-12.	Comparison of the Reactivity of Iron Powder and Iron Coupon
20		Towards Pu(VI). Rapid Reduction/Removal from Solution was
21		Observed at pH 7 (GWB brine) and pH 8 (ERDA-6 brine). This was
22		Somewhat Slower at pH 10 in ERDA-6 Brine (Reed et al. 2009).

- 1 In Figure SOTERM-13, the effect of Fe(II) in the iron phases is shown. Overall, the reduction of
- 2 Pu(V/VI) is observed over a wide range of conditions in the WIPP brine when either zero-valent
- 3 iron, aqueous  $Fe^{2+}$ , or Fe(II) phases are present in the WIPP brine. When Fe(III) phases are
- 4 present, only sorption, not reduction, is observed. These data provide strong and WIPP-specific
- 5 evidence that reduced iron phases will reduce higher-valent Pu to Pu(IV) and support the current
- 6 WIPP PA assumptions on oxidation state distribution.



### Figure SOTERM-13. The Concentration of Pu as a Function of Time in the Presence of Iron Powder, Iron Coupon, Ferric Oxide, and Magnetite (Mixed Iron Oxide) (Reed et al. 2009)

# 11 SOTERM-3.6 Americium and Curium Chemistry

- 12 There are relatively small quantities of Am in TRU waste (see Table SOTERM-8), but the high 13 activity of  $^{241}$ Am (t<sub>1/2</sub> = 432 years, 3.443 Ci/g) make Am a key contributor to potential actinide 14 release from the WIPP. In the WIPP PA, Am is in the trivalent state in all vectors and the
- 15 aqueous concentration consists of  $Am^{3+}$  complexes and colloidal species.
- 16 Cm is also present in very small quantities in the WIPP (Table SOTERM-8) and exists primarily
- 17 as the <sup>244</sup>Cm isotope. The high activity of this isotope ( $t_{1/2} = 18.11$  years) makes Cm an important
- 18 species in the WIPP at only the very early stages of repository history. It is essentially
- 19 unimportant for the PA because it has decayed away by the end of the 100-year period for active
- 20 institutional controls. However, other Cm isotopes with longer half-lives are present in the
- 21 inventory and are considered by the WIPP PA. The environmental chemistry of Am and Cm are

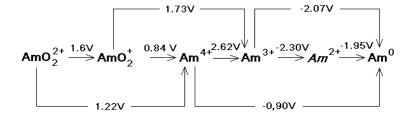
- 1 very similar, and most of what is said in this section about the environmental chemistry of Am
- 2 also applies to Cm.
- 3 A more detailed review of the literature for Am can be found as part of a recent WIPP report
- 4 (Borkowski et al. 2008). The solubility of An(III) was measured in the WIPP brine over a wide
- 5 range of conditions using Nd(III) as a redox-invariant analog. These data support current WIPP
- 6 PA calculations for the solubility of Pu(III) and Am(III) in the WIPP brine and are also
- 7 summarized in Borkowski et al. (2008).

### 8 SOTERM-3.6.1 Americium and Curium Environmental Chemistry

9 Am is a 5f electron element and, like other elements of the actinide group, can exist in aqueous

10 solution in several oxidation states. The electrode potentials for some Am couples are presented

- 11 in Figure SOTERM-14. The trivalent state of Am is the most stable aqueous oxidation state
- 12



#### 13

### 14 Figure SOTERM-14. Redox Potential for Some Am Redox Couples (Silva et al. 1995, p. 74)

15 (Katz, Seaborg, and Morss 1986, p. 912), and it is quite difficult to oxidize in aqueous solution

16 (Hobart, Samhoun, and Peterson 1982). The trivalent Am ion has an ionic radius of 97.5

17 picometers (pm) (coordination number [CN]=6) and its chemical properties can be used as an

18 analog for Pu(III), which has a similar ionic radius (100 pm at CN=6) and charge density, as well

19 as for Cm(III) (97 pm at CN=6).

20 The Am(II) species is italicized to stress that it is only a transient species. As discussed by

21 Marinot and Fuger (1985), there is evidence for the formation of Am(II) in aqueous perchlorate

solution in the pulse radiolysis experiment. The half-life of this species was estimated to be

23 approximately 5 µs. This species is not observed during the electroreduction of Am(III) to the

24 metal in noncomplexing media (David, Maslennikov, and Peretrukhin 1990).

25 Cm is also distinguished by the relatively great stability of the III oxidation state with respect to

26 oxidation or reduction (Katz, Seaborg, and Morss 1986, p. 970). The stability of Cm(III) may be

- 27 attributed to the half-filled f-shell electronic configuration  $(5f^7)$ . The oxidation of Cm(III) is
- 28 achieved only with the strongest oxidizing agents, and only one report claims evidence for an
- 29 oxidation state higher than IV (Korpusov, Patrusheva, and Dolidze 1975). The Cm(III) to
- 30 Cm(IV) transition has not been successfully induced by ozone or electrochemically, and the
- 31 Cm(IV) phosphotungstate produced by oxidizing with peroxysulfate is considerably less stable
- 32 than the Am(IV) analog (Katz, Seaborg, and Morss 1986, p. 971). In the reducing environment
- 33 of the WIPP repository, any higher-valent Cm produced radiolytically would be unstable. For all
- 34 these reasons, the predominant oxidation state for Cm in the WIPP environment is Cm(III).

- 1 Higher-valent Am species have also been noted. Am(IV) species, with an ionic radius estimated
- 2 by Shannon (1976) to be 85 pm, is only stable in the presence of strongly complexing anions
- 3 such as carbonate, fluoride, phosphate, or phosphotungstate, and was never found in any
- 4 appreciable amount in trivalent Am solutions.
- The pentavalent and hexavalent dioxoamericium ions  $AmO_2^+$  and  $AmO_2^{2+}$  can be generated 5
- under strongly oxidizing conditions. Free radicals produced from  $\alpha$  particles in water readily 6
- reduce these dioxoamericium ions back to Am<sup>3+</sup>. In concentrated NaCl solution, in which the 7
- 8 radiolysis products are strong oxidants, pentavalent and hexavalent Am are the predominant
- 9 species (Büppelmann et al. 1986). Without an oxidant, the pentavalent dioxoamericium ion
- slowly disproportionates to  $AmO_2^{2+}$  and  $Am^{3+}$ . These higher oxidation states are not stable in 10
- natural waters and can be readily reduced by action of reductants naturally present in those 11 12 waters.
- 13 The speciation of Am in groundwater under mildly alkaline conditions is primarily defined by
- 14 hydrolysis and carbonate complexation. Hydrolysis is generally represented by the following
- 15 reaction:

$$Am^{3+} + nH_2O \implies Am(OH)_n^{(3-n)} + nH^+$$
 (SOTERM.30)

- Silva measured the <sup>243</sup>Am(OH)<sub>3</sub>(crystalline [cr]) and Nd(OH)<sub>3</sub>(cr) solubilities in 0.1 M NaClO<sub>4</sub> 17
- 18 solution at 25±1 °C within the pH range 6 to 10 (Silva et al. 1995, p. 79-97). This is the only
- 19 study with Am hydroxide using an x-ray-characterized crystalline solid. The solid phase was
- 20 prepared by rigorously controlled, high-temperature transformation of Am(OH)<sub>3</sub>(am). Optical
- viewing by SEM of the solid samples at the end of the solubility experiments showed no changes 21
- in the crystal. The use of the <sup>243</sup>Am isotope diminished  $\alpha$ -particle damage of the crystal as a result of the 17-times-lower specific activity compared to <sup>241</sup>Am. The weakness of this 22
- 23
- 24 experiment was the relatively short equilibration time of only 48 days. A log ( $K_{sp}$ ) of 16.6 ± 0.4
- 25 was obtained for the Am(OH)<sub>3</sub> phase. The corresponding hydrolysis constants are listed in Table
- 26 SOTERM-12. Similar values for Nd(III) hydrolysis were derived from the Nd(OH)<sub>3</sub>(cr)
- 27 solubility measurements.
- 28 Stadler and Kim (1988) investigate the pH dependence of Am(OH)<sub>3</sub>(s) solubility in 0.1 M
- 29 NaClO<sub>4</sub> and more concentrated Na chloride and perchlorate solutions at  $25 \pm 0.5$  °C. The effect
- 30 of  $\alpha$ -induced radiolysis on solubility was also studied using different total concentrations of
- <sup>241</sup>Am. The solid phase was not characterized in this work. Although the solid used in this work 31
- 32 was different than that used by Silva et al. (1995, pp. 275–76), the reported solubility products
- 33 are in agreement. It is unclear, however, if the same phase controls the Am solubility in these
- 34 two cases, because of markedly different preparation conditions of the starting solids.
- 35 Kim et al. (1984) measured the solubility of  $Am(OH)_3(s)$  at I = 0.1 and 0.3 M NaClO<sub>4</sub>, in the
- absence of CO<sub>2</sub> and at pCO<sub>2</sub> = $10^{-3.5}$  atm, and attributed the solubility measured in terms of 36
- 37 contributions from the hydroxy, carbonato- and mixed Am hydroxy-carbonato complexes. No
- 38 characterization of the solid was reported in this work, so it was assumed to be AmCO<sub>3</sub>OH(s).
- 39 Several investigators found that changes in the solid phase in aqueous suspensions of Am(III)
- 40 hydroxide due to aging conditions become evident in hours and continue for weeks. Similar
- 41

AmOH <sup>2+</sup>	$\operatorname{Am}(\operatorname{OH})_2^+$	Am(OH) <sub>3</sub> (aq)	Medium	Reference	
$-7.93 \pm 0.35$	$-14.77\pm0.25$	$-24.71 \pm 0.11$	0.1 M NaClO <sub>4</sub>	Kim et al. 1984	
$-7.5 \pm 0.3$	$-15.4 \pm 0.4$	$-26.9 \pm 0.5$	0.1 M NaClO <sub>4</sub>	Stadler and Kim 1988	
$-7.8 \pm 0.4$	$-15.4 \pm 0.5$	$-26.9\pm0.5$	0.1 M NaCl	Stadler and Kim 1988	
$-8.1 \pm 0.3$	$-15.8 \pm 0.4$	$-27.0 \pm 0.5$	0.6 M NaCl	Stadler and Kim 1988	
$-7.7 \pm 0.3$	$-16.7 \pm 0.7$	$-25.0 \pm 0.3$	0.1 M NaClO <sub>4</sub>	Silva et al. 1995, p. 81	
$-6.9\pm0.2$		$-23.8\pm0.9$	0.1 M NaClO <sub>4</sub>	Rösch et al. 1989	
<-8.2	$-17.1\pm0.7$	<-27.0	$I \rightarrow 0$	Rai et al. 1983	
$-6.40 \pm 0.11$	$-13.40 \pm 0.16$	$-20.31 \pm 0.17$	3 M NaClO <sub>4</sub>	Pazukhin and Kochergin 1989	
	Recalculated from literature data				
$-7.0 \pm 0.4$	$-15.1 \pm 0.4$	$-26.4 \pm 0.5$	0.1 M NaClO <sub>4</sub>	Silva et al. 1995, p. 294	

# Table SOTERM-12.Hydrolysis Constants of Am(III) (in Logarithmic Units)Corresponding to Equation (SOTERM.30)

3

1

2

4 results were reported by Felmy, Rai, and Fulton (1990). These authors measured the solubility of

5 AmCO<sub>3</sub>OH(cr) at pCO<sub>2</sub> = $10^{-3}$  atm. The change in total Am concentration measured in this work

6 as a function of pH was similar to that reported by Kim et al. (1984). Similar plots for the

solubility of Nd in 5 M NaCl were measured by Borkowski et al. (2008); however, the Nd concentrations obtained for the comparable  $pC_{H_{+}}$  values were two to three orders of magnitude

greater as a result of the higher ionic strength present.

10 Am complexation by carbonate was extensively investigated by solvent extraction,

11 spectrophotometry, electromigration, and solubility (Kim et al. 1984; Rösch et al. 1989; Felmy,

12 Rai, and Fulton 1990; Meinrath and Kim 1991; Nitsche et al. 1995; Torretto et al. 1995). Many

13 different soluble species have been proposed for the Am-water-carbonate system: pure

14 carbonate, bicarbonate, and/or mixed hydroxy-carbonate complexes. Silva et al. (1995) carefully

15 studied and reinterpreted the literature data. It is the consensus in these studies that  $Am(CO_3)_n^{(3-1)}$ 

16  $^{2n}$ , with n = 1, 2 and 3, are the predominant carbonate complexes. According to Silva et al.

17 (1995), there is no experimental evidence for the existence of a complex with n = 4 even at the

18 highest carbonate concentrations. The report also suggests that there is no evidence for the

19 formation of Am(III)-bicarbonate or hydroxy-carbonate complexes in solution. These data are,

20 however, in disagreement with the more recent work done by Fanghänel and Kim (1998), which 21 reports spectroscopic suidance for the formation of the n = 4 species

21 reports spectroscopic evidence for the formation of the n = 4 species.

22 Data reported by Kim et al. (1984) indicate that up to  $pC_{H+} = -8.0$ , the carbonate complexation

23 does not affect the solubility of Am(III). For the higher  $pC_{H^+}$ , the presence of carbonate in 0.1-

24 0.3 M NaClO<sub>4</sub> increases solubility of Am(III) in relation to carbonate-free systems, and at  $pC_{H+} =$ 

25 10 this difference is almost 4 orders of magnitude. The predominance of carbonate

1 complexation is observed in the  $pC_{H+}$  range from 7.5 to 10. At higher  $pC_{H+}$ , hydrolysis

2 predominates over carbonate complexation.

# 3 SOTERM-3.6.2 WIPP-Specific Results since the CRA-2004 and the CRA 4 2004 PABC

5 An extensive series of experiments were performed to determine the solubility of Nd(III) as an 6 analog for Pu(III) and Am(III) solubility in the brine (Borkowski et al. 2008). In this study, the

solubility was determined in GWB and ERDA-6 brine, over a pH range of 6-12, and as a

8 function of carbonate concentration. These solubility data extend earlier studies in simplified

9 brines to simulated WIPP brine compositions and cover a broader range of experimental

- 10 conditions.
- 11 There are a number of key results and observations from this Nd(III) solubility experimental
- 12 study. The most important of these are
- The solubility data reported for Nd(III) in WIPP-relevant brine systems support current WIPP
   PA calculations of An(III) solubility, in that the calculated values remain conservative for the
   reference WIPP conditions. This observation is, however, qualified somewhat by the
   observations summarized below.
- 17 2. Specific observations and results related to the Nd(III) solubility data include the following:
- A. Excellent agreement with comparable literature values for Nd(III) solubility in carbonate free, simplified 5 M NaCl brine study was obtained. This provided an external
   corroboration of the experimental approach for the only system investigated that can be
   directly compared to other non-WIPP studies.
- B. Excellent agreement was obtained between the oversaturation and undersaturation
   experiments performed. This is a strong indicator that the solubility, rather than steady state metastable concentrations, was being measured.
- C. The solubility of Nd(III) in simulated WIPP brine was not strongly influenced by the
   range of carbonate concentrations considered (as high as a total concentration of 0.01 M).
   This is largely due to the complexation of Nd<sup>3+</sup> by borate, already present in the WIPP
   brine at much higher concentrations, which masks the effects of carbonate.
- 29 D. The solubility of Nd, in the simplified and simulated brine systems considered, does not 30 exhibit amphoteric behavior. In this context, the solubility of Nd at  $pC_{H+} > 10$  is mostly 31 controlled by hydroxide concentration and decreases with increasing  $pC_{H+}$ . A shoulder to 32 a varying degree, however, is noted in the Nd solubility graphs for  $7.5 < pC_{H+} < 10.5$  as a 33 result of complexation in all three brines investigated.
- E. The shoulder in the Nd solubility data for ERDA-6 and GWB brine is caused by borate complexation. This establishes borate as the predominant complexant in brine in the  $pC_{H+}$  range of 7.5 to 10 (this includes the current reference  $pC_{H+}$ ). The formation constant for this complex was established to be log K of approximately 3 to 4.

- 1 It is important to emphasize that the measurement of Nd(III) solubility in GWB and ERDA-6
- 2 brines with carbonate showed that there was little effect of carbonate on Nd solubilities in these
- 3 brines. This was due to the competition between borate and carbonate in these systems. Borate
- 4 is, in fact, the key complexant in the WIPP brine, with its current GWB and ERDA-6
- 5 formulations, for An(III). These solubility data, however, support the current calculated III
- 6 solubilities in the WIPP PA. It is the competition between borate and carbonate that makes
- carbonate a relatively unimportant complexant for the conditions expected in the WIPP. A
   composite of all literature values, including our WIPP-specific data, is shown in Figure
- 9 SOTERM-15.

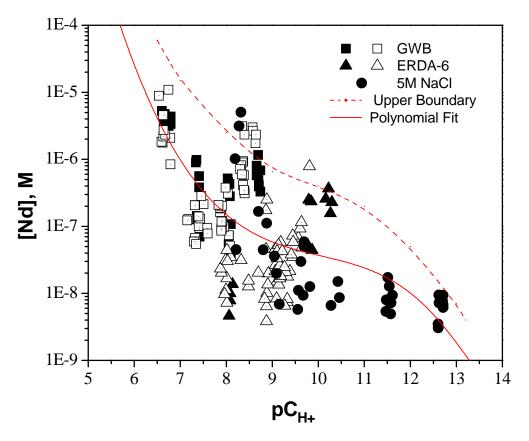


Figure SOTERM-15. Composite of Nd Solubility Trends Under All Conditions
 Investigated (Borkowski et al. 2008). Open Symbols Correspond to
 Undersaturation Experiments and Closed Symbols Correspond to
 Oversaturation Experiments.

15 Based on these results, there should be no significant change to the solubility of An(III)

16 concentrations used in the WIPP PA for the reference case. In effect, although borate

17 complexation is not currently in the model, the concentrations of III actinides calculated are

18 conservatively high when compared to the experimental results. The WIPP-relevant data

- 19 summarized in this report support current PA calculations performed with the use of the Pitzer
- 20 model (U.S. Department of Energy 2004, Appendix PA, Attachment SOTERM) for the values of
- 21  $3 \times 10^{-7}$  M and  $1.7 \times 10^{-7}$  M in GWB and ERDA-6, respectively, at pC<sub>H+</sub>~8.5. The data show

- 1 that this solubility is at or near the maximum solubility over a wide range of pH, brine
- 2 composition, and carbonate concentrations.

# 3 SOTERM-3.7 Complexation of Actinides by WIPP Organic Chelating Agents

The stability constants for organic ligand-actinide complexation were determined as part of the
WIPP ASTP at Florida State University (Choppin et al. 1999). These data are summarized in
Table SOTERM-13 and demonstrate some key trends in actinide complexation. For acetate,

# 8 Table SOTERM-13. Apparent Stability Constants for the Complexation of Organic 9 Ligands with Actinides in NaCl Media (Choppin et al. 1999)

Organic Ligand	Actinide Ion	NaCl (molality)	$\log_{10}\beta_1$
	Am <sup>3+</sup>	0.3 to 5	1.44 - 2.2
Acetate	$\mathrm{Th}^{4+}$	0.3 to 5	3.68 - 4.18
Acetale	$NpO_2^+$	0.3 to 5	1.05 - 1.8
	$UO_2^{2+}$	0.3 to 4	2.23 - 3.09
	Am <sup>3+</sup>	0.3 to 5	4.17 - 4.63
Orvelate	$\mathrm{Th}^{4+}$	0.3 to 5	7.04 - 7.47
Oxalate	$NpO_2^+$	1.0 to 5.0	3.62 - 4.63
	$UO_2^{2+}$	0.3 to 5	5.82 - 6.7
	Am <sup>3+</sup>	0.3 to 5	4.84 - 5.9
Citrata	$\mathrm{Th}^{4+}$	0.1 to 5	9.31 - 10.18
Citrate	$NpO_2^+$	0.1 to 5	2.39 - 2.56
	$UO_2^{2+}$	0.3 to 5	7.07 - 7.32
	Am <sup>3+</sup>	0.3 to 5	13.76 - 15.1
	$\mathrm{Th}^{4+}$	0.3 to 5	15.56 - 16.94
EDTA	$NpO_2^+$	0.3 to 5	5.45 - 6.7
	$UO_2^{2+}$	0.3 to 4	10.75 - 12.16

10

11 oxalate, and citrate, the strength of the complex formed is in the same order: IV > VI > III > V.

12 For EDTA, the VI and III are switched. For the most part, the III and IV actinides, which are the

13 two most important oxidation states in the WIPP, are strongly affected by organic complexation

14 and thus can out-compete carbonate and hydrolysis if the organic concentrations are high

15 enough. Of the four organic chelating agents considered, only citrate and EDTA are expected to

16 form strong enough complexes to influence the speciation of actinides and potentially increase

17 actinide concentrations under the expected conditions in the WIPP.

### 18 SOTERM-3.8 Actinide Colloids

19 Actinide colloids in the WIPP are potentially important since the actinide source term is defined

20 by the WIPP PA as the sum of contributions from dissolved actinide species and mobile colloidal

21 actinide species (see U.S. Department of Energy 2004, SOTERM 2004) for a more detailed

- 1 discussion of WIPP-relevant colloids). The importance of colloids in the migration and transport
- 2 of actinide contaminants, although it continues to receive attention in the literature, remains
- 3 somewhat controversial and difficult to prove. In this context, the consideration of colloidal
- 4 enhancement of actinide concentrations by the WIPP PA is, at least in part, a conservatism that is
- 5 built into the overall PA approach. In this context, the sorption of colloidal actinides onto fixed
- 6 substrates and their filtration in low-porosity media will also reduce the mobile colloidal actinide
- 7 source term, but no credit is currently being taken for this potentially significant reduction in
- 8 colloidal concentrations.
- 9 Actinide colloids or pseudocolloids may be generated in the WIPP repository as a result of
- 10 1. Hydrolysis (intrinsic chemistry).
- The interactions of dissolved actinide species with microbially derived colloids or colloids formed due to the corrosion of steel and waste constituents.
- 13 3. The hydrodynamic entrainment of colloidal-sized mineral fragments, as well as several other
- 14 mechanisms. The formation of colloids could enhance actinide release in two ways. First,
- 15 increased actinide concentration will increase the magnitude of DBR release and the effective
- 16 actinide source term concentration for transport through the Culebra. Second, colloids have
- 17 very different transport properties than dissolved species, and are predicted to migrate more
- 18 rapidly in the subsurface. This transport mechanism could enhance the overall actinide
- release in the WIPP through migration pathways in the Culebra member and the Salado.
- 20 In this section, the general environmental aspects of colloid-enhanced transport in the subsurface
- are discussed, along with an update of relevant WIPP-specific results since the CRA-2004
- 22 PABC.

# 23 SOTERM-3.8.1 Actinide Colloids in the Environment

- 24 The potential for colloidally-enhanced transport of actinides in the subsurface continues to 25 receive much attention in the literature. A key role of colloids in actinide transport has been 26 proposed to explain actinide migration at Rocky Flats (LoPresti, Conradson, and Clark 2007), the 27 Nevada Test Site (Kersting et al. 1999; Zavarin et al. 2003), Hanford (Dai, Buesseler, and Pike 28 2005), the Savannah River Site (Dai, Kelly, and Buesseler 2002), and the Mayak site (Novikov 29 et al. 2006). Colloidal transport at these sites provides an explanation for subsurface actinide 30 migration that exceeds the rates predicted for dissolved actinide species. There continues to be 31 very weak evidence for significant transport of colloids, once formed, in natural systems.
- 32 An important theme to recent field observations of actinide colloids is the tendency of Pu, as
- 33 Pu(IV), to form iron and manganese (Mn) oxide pseudocolloids. The colloidal transport of Pu in
- 34 the far-field was investigated by Novikov et al. (2006) at the Mayak site in Russia. They found
- 35 that the mobility of Pu in groundwater was facilitated by submicron-sized colloids. Pu(IV)
- 36 hydroxides or carbonates adsorbed on amorphous iron oxide colloids were most transported.
- These Pu colloids were essentially removed from groundwater, leading to a drop in the Pu
- 38 concentration from 1000 becquerel (Bq)/L to 0.16 Bq/L over a distance of 3 km.

- 1 The field observations are supported by laboratory studies that show a high tendency of lower-
- 2 valent actinides to form iron and Mn pseudocolloids in environmentally relevant systems.
- 3 Zavarin et al. (2003) shows that, at pH 8, there is a strong sorption of Pu(IV) in groundwater to
- 4 birnessite (Mn-oxide) and goethite (Fe-oxide) rather than clinoptilolite (a zeolite) and calcite.
- 5 Sorption was rapid and equilibrium was reached after 24 hours. Complexation with carbonate
- 6 reduced Pu(IV) sorption to clinoptilolite about 15%. For iron and Mn oxides, Pu(V) sorption 7
- was also rapid, but led to the reduction of Pu(V) to Pu(IV). Khasanova et al. (Khasanova et al. 8 2007) also studied iron and Mn oxide interactions with actinides and saw a strong association
- 9
- between the dissolved actinide species and the oxides.
- 10 The potential formation of actinide pseudocolloids by association of dissolved actinides with
- 11 biogenic and humic (natural) organics has also been established in the laboratory and the field.
- 12 Santschi et al. (Santschi, Roberts, and Guo 2002), Asbury et al. (Asbury et al. 2001), and
- Orlandini, Penrose, and Nelson (1986) all show that actinides associate strongly with natural 13
- 14 organics. These have been implicated as a potential explanation for actinide migration at Rocky
- 15 Flats and in near-surface groundwater transport as a result of fallout.
- 16 Lastly, the formation of intrinsic colloids (colloids that are polymers of actinides) are important

17 because they potentially add to the concentration of actinides in groundwater, but also because

18 they potentially contribute to measured solubilities if care is not taken to properly account for

their formation. The tendency of actinides to hydrolyze and to polymerize to form intrinsic 19

- 20 colloids follows the order (Cleveland 1979, pp. 11–46; Choppin 1983; Kim 1991; Lieser et al.
- 21 1991)

22

$$An^{4+} >> AnO_2^{2+} > An^{3+} > AnO_2^+$$
 (SOTERM.31)

23 The most well known and well studied actinide intrinsic colloid is the Pu(IV) intrinsic colloid,

24 which has been used as a basis of comparison for investigating intrinsic colloids of other

25 actinides. A discussion of colloidal Th, also in the IV oxidation state, was presented in Section 26 SOTERM-3.2.

27 The most convincing and consistent explanation for the chemistry of these Pu(IV) intrinsic

colloid is presented by Johnson and Toth (1978). Pu polymerization occurs nearly immediately 28

29 after the first hydrolysis occurs. The following reaction involving polymerization of two

30 hydrolyzed species by loss of H<sub>2</sub>O (olation) is proposed:

31 
$$2\{[(H_2O)_{d-2}Pu(OH)(H_2O)]^{(y-1)+}\} \Leftrightarrow$$
  
32  $[(H_2O)_{d-2}Pu(OH)(OH)Pu(H_2O)_{d-2}]^{2(y-1)+} + 2H_2O$  (SOTERM.32)

Aging or maturation of the polymer then occurs by loss of H<sub>2</sub>O (olation) as follows: 33

34 
$$[Pu(OH)(OH)Pu(OH)(OH)Pu(OH)(OH)...]_n \leftrightarrows [Pu(O)Pu(O)Pu(O)...]_n$$
  
35 
$$+ 3nH_2O \qquad (SOTERM.33)$$

36 An important insight into the important role of Pu polymer formation was reported by Neck et al.

37 (2003), which investigated the solubility of Pu hydroxides/hydrous oxides under reducing

- 38 conditions and in the presence of oxygen. The experimental data and thermodynamic
- 39 calculations show that, under reducing conditions in the stability field of water, Pu(OH)<sub>3</sub>(s) is not

- 1 stable and it converts to  $PuO_2(s,hyd)$ . It also found that small Pu(IV) colloids/polymers, present
- 2 in neutral to alkaline solutions at the constant level of  $\log[Pu(IV)]_{coll} = -8.3 \pm 1.0$ , play an
- 3 important role in defining the redox potentials in these systems. The experimental results in
- 4 these systems including colloid species can be described in terms of equilibrium
- 5 thermodynamics. These data argue for a thermodynamically stable Pu(IV) oxidation state in the
- 6 WIPP.
- 7 Lastly, there is a growing debate about the care needed in solubility studies to account for
- 8 colloids in the solubilities measured—which is not a trivial problem, as the colloids are often
- 9 very small (< 20 nm) and difficult to detect experimentally. The role of colloid formation,
- 10 especially for An(IV) solubilities, was discussed by Fanghänel and Neck, who state, "The
- 11 formation of amorphous and crystalline solids and the discrepancies between the corresponding
- 12 experimental solubility data may be explained as an effort of particle size. ... the predicted
- 13 solubilities are often significantly lower than experimental data indicating that that solubility is
- 14 controlled by the surface properties" (Fanghänel and Neck 2002). In this context, existing
- 15 solubility data in the literature may include significant colloidal enhancement and overestimate
- 16 the corresponding solubility.
- 17 In conclusion, there is ample evidence that colloids can form and are readily generated in the
- 18 laboratory. Intrinsic colloids tend to be very low in concentration and comparable to the
- 19 solubilities observed. Significant enhancement can be observed when actinides associate with
- 20 oxide mineral colloids and natural and biogenic organic species. However, there remains high
- 21 uncertainty in the ability of these colloidal species to migrate in the subsurface. This key issue
- was raised by Kersting et al. (1999) for the Nevada Test site, Dai et al. for the Hanford and
- Savannah River site (Dai, Kelly, and Buesseler 2002; Dai, Buessler, and Pike 2005), and strong
   attenuation was noted at the Mayak site (Novikov et al. 2006). In the WIPP, with its very low
- 24 attenuation was noted at the Mayak site (Novikov et al. 2006). In the WIPP, with its very low 25 porosity, it is reasonable to predict that the transport of colloids is likely to be negligible; the
- 25 porosity, it is reasonable to predict that the transport of conolds is fixely to be negligible, the 26 only significant concern would be the colloidal contribution to dissolved concentrations for
- 27 DBR-type release.

# 28 SOTERM-3.8.2 WIPP-Specific Results since the CRA-2004 PABC

- 29 There are no new experiments since the CRA-2004 PABC that investigate the formation and
- 30 transport of actinide colloids under WIPP-relevant conditions. Recently published results (Wall
- and Mathews 2005) demonstrate that the presence of MgO in the WIPP brine will significantly
- 32 reduce the concentration of humic acids (HA); this occurs after a relatively short period of time
- 33 (12 to 60 days) when a negligible concentration of HA was observed in the system. This
- 34 important observation was attributed to MgO-facilitated HA precipitation and/or sorption of the
- 35 HA onto the MgO surface. Treatment of colloids in the PA are the same as in CRA-2004 and
- 36 CRA-2004 PABC.

# SOTERM-3.9 Changes in Actinide Speciation Information since the CRA 2004 and the CRA-2004 PABC

- 39 There are no significant changes in the general approach and assumptions used to understand and
- 40 predict actinide behavior in the WIPP from a PA perspective. Specifically,

- Oxidation state distributions for the TRU actinides, and correspondingly, assumptions
   regarding their solubility calculations using redox-invariant analogs, have not changed.
- Predicted and calculated solubilities for Pu and Am oxidation states, which are the key actinides from the perspective of PA, have not changed.
- Inventory assumptions regarding the amounts of organic chelating agents and actinides in
   TRU waste are being updated annually.
- The recognition that microbial colloids are the most likely to be generated in the WIPP has
   not changed. Treatment of colloids in PA are the same as in CRA-2004 and CRA-2004 PABC.
- There are new data, within and outside the WIPP project, that continue to support and/or expand
   the robustness of the current PA assumptions. The most important of these are
- Extensive data from the Karlsruhe (German) program for III and IV actinides in simplified
   brine systems. These data support existing PA assumptions and show that they extend
   beyond the relatively narrow pH range considered in the WIPP PA. This is especially
   important for higher-pH environments, where it was previously thought that solubilities
   increase greatly.
- WIPP-specific results are reported in three key areas:
- An(III) solubility in simulated WIPP brines over a wide range of conditions using Nd(III)
   as an analog for Pu(III) and Am(III). These data support current PA solubilities for the
   III actinides, but show that complexation with borate explains the observed trends with
   pH and little or no effect of carbonate.
- The reduction of Pu(V/VI) in WIPP brine by reaction with reduced iron species. These
   results provide additional support to past observations that higher-valent actinides cannot
   persist in the WIPP in the presence of reduced iron. This strongly supports current PA
   assumptions on oxidation state distribution for both Am and Pu.
- 26 The solubility of U(VI) in simulated WIPP brine over a wide range of conditions in the
   27 absence of carbonate. These data support the current WIPP PA assumptions about the
   28 solubility of U(VI).
- 29 Lastly, there are some new developments reported in the literature that, although not directly
- 30 relevant to the WIPP, indirectly affect how the actinide chemistry in the WIPP is viewed. The
- 31 most important of these are
- The potential role of Ca<sup>2+</sup> and Mg<sup>2+</sup> to form soluble species in the presence of carbonate at high pH. This has been evaluated in the WIPP case and is not likely to affect actinide solubility in the range of conditions expected in the WIPP.
- Growing recognition that microbes, under most anaerobic conditions, reduce higher-valent
   actinides in the subsurface.

- Additional results on the potential effects of radiolysis on brine systems. It is clear that
- mechanisms exist that can lead to the oxidation of actinides when no reducing agents are
   present in the brine. This could create localized oxidation in the WIPP, but WIPP-specific
- 4 experiments show this to be easily overwhelmed by the expected microbial and reduced-iron
- 5 effect on actinide redox.

# **1 SOTERM-4.0 Calculation of the WIPP Actinide Source Term**

2 The calculation of the WIPP actinide source term was performed for the CRA-2004 PABC

3 (Brush and Xiong 2005a) using the computer code FMT. This is the baseline PA currently being

4 used for CRA-2009. A general description of the modeling approach to establish the actinide

5 source term for the WIPP PA is described in this section. The approach used in the CRA-2004

6 PABC calculations and the results obtained were published in a series of reports and documents.

7 These are listed below with supporting letters and documentation.

#### 8 Table SOTERM-14. List of Documents and Reports that Support the CRA-2004 PABC

PABC Analysis	Title/Subject of Report
CRA-2004 PABC (Leigh et al. 2005)	2004 Compliance Recertification Application Performance Assessment Baseline Calculation
Analysis Plan (AP)-120, Rev. 0 (Brush and Xiong 2005b)	Calculation of Actinide Solubilities for the WIPP Performance- Assessment Baseline Calculations
Letter Report: Organic ligand concentrations Task 1, AP-120, Rev. 0 (Brush and Xiong 2005a)	Calculation of Organic-Ligand Concentrations for the WIPP PABC
FMT_050405.CHEMDAT Task 2, AP-120, Rev. 0 (Xiong 2005)	CRA-2004 PABC version of FMT thermodynamic data base
Letter Report: Uncertainty Analysis Task 3, AP-120, Rev. 0 (Xiong, Nowak, and Brush 2005)	Updated Uncertainty Analysis of Actinide Solubilities for the Response to EPA Comment C-23-16, Rev. 1
Letter Report: Actinide Solubilities Task 4, AP-120, Rev. 0 (Brush 2005)	Results of Calculations of Actinide Solubilities for the WIPP PABC
CRA-2004 PABC Inventory Document (Leigh, Trone, and Fox 2005)	TRU Waste Inventory for the 2004 CRA PABC
Actinide Concentration input to PANEL (Garner and Leigh 2005)	Analysis Package for PANEL: CRA-2004 PABC
Supporting Letter or Document	Title/Subject of Report
Sandia National Laboratories (SNL) Report (Brush et al. 2006)	Consumption of Carbon Dioxide by Precipitation of Carbonate Minerals Resulting for Dissolution of Sulfate Minerals in the Salado Formation In Response to Microbial Sulfate Reduction in the WIPP
Letter Report: Stein to Brush, 4/13/2005 (Stein 2005)	Estimate of Volume of Brine in Repository that Leads to a Brine Release
Letter Report: Brush to Kessel, 2/1/2005 (Brush and Garner 2005)	Additional Justification for the Insignificant Effect of Np on the Long-Term Performance of the WIPP
Telecon: EPA with DOE/SNL/Los Alamos National Laboratory (LANL), 3/2/2005 (U.S. Environmental Protection Agency 2005)	Change in U(VI) Solubility Assumption to a Concentration of 1 mM
Letter: Cotsworth to Triay, 3/4/2005 (Cotsworth 2005)	Untitled: EPA documentation of requested changes to the CRA-2004 PA
EPA Response and Comments on CRA-2004 PABC (U.S. Environmental Protection Agency 2006)	Evaluation of the Compliance Recertification Actinide Source Term and Culebra Dolomite Distribution Coefficient Values

## **1** SOTERM-4.1 Overview of WIPP Approach to Calculate Actinide Solubilities

The overall approach used to establish the actinides important in WIPP releases and calculate
their solubilities for use in the WIPP PA is summarized in this section. This approach consists of

4 the following:

- Assessing the WIPP inventory and regulations that govern the application of the WIPP
   certification to determine the likely actinides of interest and, correspondingly, the key waste
   components that may affect their solubility.
- Establishing a conceptual model for the key subsurface interactions and release mechanisms and using a combination of literature review and WIPP-specific experimental results to establish the likely oxidation state distribution, the species that affect actinide solubility, and the parameters required to model the system at high ionic strength. This approach featured the following:
- 13 Conservative assumptions, within the bounds of the conditions expected, for the oxidation state distribution.
- 15 Use of redox-invariant analogs for multivalent actinides to determine formation constants
   and establish oxidation-specific solubilities.
- Use of the Pitzer formalism and associated parameters to model solubilities at the high
   ionic strengths present. The Pitzer approach is recognized as the best approach for I > 0.3
   M in brine systems.
- Calculating the solubility of the key actinides in the WIPP using the FMT code. The
   solubilities are modeled in reacted GWB and ERDA-6 brines, which are expected to bracket
   the range in the composition of the brine expected. This code assigns the actinides to the key
   species by minimizing the total free energy of the system while satisfying charge-balance and
   mass-balance constraints based on the standard chemical potentials assigned to each species.
- Establishing the effects of colloids and organic complexation, separately and simultaneously,
   on the solubilities calculated.
- Tabulating and assigning uncertainty distributions in the range of expected conditions and
   brine compositions to these solubility data.
- 29 This range of possible solubilities for a wide range of possible conditions defines the actinide
- 30 source term provided to the WIPP PA for the calculation of TRU release from the WIPP.

### 31 SOTERM-4.2 Use of Oxidation-State-Invariant Analogs

- 32 The solubility and speciation of multivalent actinides are often investigated with lanthanide and
- 33 actinide analogs that mimic the property of interest but, for varying reasons, provide an
- 34 advantage to the experimenter. The best example of this, used extensively in the WIPP modeling
- 35 approach, is the use of redox-invariant analogs for the multivalent actinides, most notably Pu, to

1 determine oxidation-state-specific properties (e.g., solubility or complexation). The advantage of

2 these types of analogs is that they remove the uncertainty of oxidation-state change from the

- 3 experiment, which is a complexity that can often lead to uncertain or incorrect interpretations of
- 4 the results obtained.
- 5 For the TRU actinides, the redox-invariant analogs used are lanthanides or other actinides.
- 6 Lanthanides, as 4f-electron elements, possess physical and chemical characteristics that make
- 7 them good analogs for the actinides when they are redox-invariant under the conditions of the
- 8 experiment. Correspondingly, actinides with their 5f-electron character also have good physical
- 9 and chemical properties to be analogs for other actinides if they also have redox stability under
- 10 WIPP-relevant conditions. This analog approach, although sometimes criticized in the literature,
- 11 considerably simplifies experimental design and consequently improves the reliability of the
- 12 experimental data (Choppin 1999).
- 13 A key argument for the use of analogs in WIPP-related experiments is that key complexants that
- 14 define actinide solubility in the WIPP are hard-donor complexants (e.g., hydroxide, carbonate,
- 15 borate, chloride, and/or sulfate). The use of lanthanides as analogs for actinides is based on
- 16 observations in many extraction systems, along with the associated crystallographic data
- 17 (Siekierski 1988) that show they are good analogs for compounds containing hard donor ligands
- 18 (oxygen) where the cation-anion interactions are primarily electrostatic in nature. In this context,
- 19 Nd(III) is a good analog for the chemical behavior of Am(III) and Pu(III) under most
- 20 circumstances in the WIPP. Not only do these species have the same 3+ charge, they also have
- similar ionic radii for coordination number 6 (CN=6): 97.5 pm for  $Am^{3+}$ , 98.3 pm for  $Nd^{3+}$ , and 100 pm for  $Pu^{3+}$  (Shannon 1976). In this context, the magnitudes of electrostatic attractions
- 22 100 pin for Fu (Shannon 1976). In this context, the magnitudes of electrostatic attractions 23 between these metal ions and corresponding ligands will be similar, yielding comparable
- 24 thermodynamic stabilities.
- 25 Th is used by the WIPP as a redox-invariant analog for Pu(IV), U(IV), and Np(IV). The use of
- 26 the  $Th^{4+}$  stability constants to represent the other An(IV) species is conservative.  $Th^{4+}$  is the
- 27 largest of the tetravalent actinide ions. It therefore has the lowest charge density and,
- 28 correspondingly, relatively weaker ionic interactions when compared to the other tetravalent
- 29 actinides. This is best exhibited by its lower tendency towards hydrolysis and intrinsic polymer
- 30 formation relative to the other actinides (see Section SOTERM-3.2). For these reasons, the use
- of  $Th^{4+}$  as an analog is conservative, as Th will likely be the most soluble of the actinides in the
- 32 tetravalent state under comparable WIPP-relevant conditions.
- 33 To a lesser extent, actinides are analogs for each other, depending on the oxidation state. Np(V),
- 34 which has much greater redox stability than Pu(V) and much more favorable spectroscopy, is
- 35 often used as an analog for Pu(V). U(VI), which is much more redox stable than Pu(VI) and
- 36 Np(VI), is also used as an analog for these TRU actinides, although this breaks down somewhat 37 might Am(H) and Cm(H) are the smallest surface  $f = D_{c}(H)$
- quickly. Am(III) and Cm(III) are also excellent analogs for Pu(III) as a result of their much
   greater redox stability and comparable ionic radii
- 38 greater redox stability and comparable ionic radii.

# SOTERM-4.3 Actinide Inventory and Oxidation State Distribution in the WIPP

3 The actinide inventory used in CRA-2004 PABC is given in Table SOTERM-15 (Leigh, Trone

and Fox 2005). This is based on the inventory given in Table SOTERM-7 projected to the year
 2033, which is the projected year for the closure of the WIPP.

# Table SOTERM-15. WIPP Radionuclide Inventory at Closure (in 2033) Used in PABC 2005 Calculations (Leigh, Trone, and Fox 2005)

Radionuclide	Activity (Ci)	Amount (kg)	Element-Specific Inventory
<sup>229</sup> Th	5.21E+00	2.64E-02	0.01.0
<sup>230</sup> Th	1.80E-01	8.73E-03	8.81 Ci 3.11E+04 kg
<sup>232</sup> Th	3.42E+00	3.11E+04	5.11L+04 kg
<sup>233</sup> U	1.23E+03	1.27E+02	
<sup>234</sup> U	3.44E+02	5.52E+01	
<sup>235</sup> U	5.01E+00	2.32E+03	1.80E+03 Ci 6.47E+05 kg
<sup>236</sup> U	2.87E+00	4.43E+01	0.47E+03 kg
<sup>238</sup> U	2.17E+02	6.44E+05	
<sup>237</sup> Np	1.22E+01	1.73E+01	12.1 Ci 17.3 kg
<sup>238</sup> Pu	1.13E+06	6.60E+01	
<sup>239</sup> Pu	5.82E+05	9.38E+03	
<sup>240</sup> Pu	9.54E+04	4.19E+02	2.26E+06 Ci
<sup>241</sup> Pu	4.48E+05	4.35E+00	9.87E+03 kg
<sup>242</sup> Pu	1.27E+01	3.23E+00	
<sup>244</sup> Pu	5.53E-03	3.09E-01	
<sup>241</sup> Am	5.17E+05	1.51E+02	5.179E+05 Ci
<sup>243</sup> Am	7.87E+01	3.94E-01	151 kg
<sup>244</sup> Cm	2.13E+03	2.63E-02	2.13E+03 Ci (0.0263 kg)
<sup>137</sup> Cs (see Note <sup>a</sup> )	2.07E+05	2.40E+00	2.07E+05 Ci (2.40 kg)
<sup>90</sup> Sr (see Note <sup>a</sup> )	1.76E+05	1.29E+00	1.76E+05 Ci (1.29 kg)

<sup>a</sup> Fission products are not TRU, but are considered in the PA to calculate overall release

8

9	The oxidation states used by the WIPP PA to	o model actinide solubility are tabulated in Table
---	---	--

10 SOTERM-16. Also included are the assumed abundance percent of each oxidation state and the

11 speciation data set used in FMT for each oxidation state. This table is based on a general

12 understanding of the corresponding actinide chemistry summarized in Section SOTERM-3.0.

13 A number of conservative assumptions are reflected in this table. The most important

14 assumptions are

1	Table SOTERM-16.	Oxidation States of the Actinides in the WIPP as Used in the CRA-
2		2004 PABC

	Oxidation States, Abundance (%), and Analog Used (If Any)					
Actinide Element		Oxidation State <sup>a,b</sup>				
	III	IV	V	VI	Speciation Data Used	
Thorium		100 %			Thorium	
Uranium		50 %		50 %	1 mM assumed for VI, Th for IV	
Neptunium	_	50%	50 %	_	Np for V Th for IV	
Plutonium	50 %	50 %	_	_	Am for III Th for IV	
Americium	100 %	_	_	_	Americium	
Curium	100 %	_		—	Americium	

<sup>a</sup> Oxidation state distributions (percentages) refer to the percent of PA vectors that have 100% of the specified oxidation state.

<sup>b</sup> In PA calculations the distribution of oxidation states is correlated for U, Np, and Pu such that the states for all three elements are

simultaneously either in the lower oxidation state (U(IV), Np(IV), and Pu(III)) or in the higher oxidation state (U(VI), Np(V), and Pu(IV)).

- 3
- Use of 1 mM concentration for the solubility of U(VI). The actual solubility of U(VI) in the
   WIPP under the expected range of conditions is estimated to be <0.1 mM.</li>
- 6 2. Use of Th as an analog for the IV actinides (see Section SOTERM-4.1 and Section
  7 SOTERM-3.2).
- 8 3. The assumption that 50% of the vectors have Pu(III) and 50% of the vectors have Pu(IV).
- 9 The predominant Pu species expected is Pu(IV), although some Pu(III) is possible as a
- transient (see discussions in Section SOTERM-3.3). This is conservative because Pu(III) is
   approximately 6 to 10 times more soluble than corresponding Pu(IV) phases.
- 12 4. The assumption is that 50% of the vectors have U(IV) and 50% of the vectors have U(VI).
- 13 The predominant uranium species expected is U(IV), which is approximately four 4 orders of
- 14 magnitude less soluble than U(VI), based on current assumptions.

# 15 SOTERM-4.4 Actinide Speciation Reactions Used in the FMT Model

- 16 The version of the FMT code used in the CRA-2004 PABC was FMT\_050405.CHEMDAT
- 17 (Xiong 2005). The data in FMT was previously described in a series of memoranda by
- 18 Giambavlo (Giambavlo 2002a, 2002b, 2002c, 2002d, 2002e, 2003). The most recent database
- 19 iteration included some minor changes from previous versions that go beyond those described in
- 20 these memoranda:
- The chemical potential for the solubility of  $Th(OH)_4$  (s) was changed.
- The effects of hydromagnesite and calcite precipitation were added.

# 1 SOTERM-4.4.1 The III Actinides: Pu(III), Am(III), Cm(III)

- 2 The thermodynamic database for the III actinides currently used in FMT was described by
- 3 Giambalvo (2002a). Nd, Am, and Cm are generally used to establish solubility of An(III)
- 4 because, unlike plutonium, they have redox-stable trivalent oxidation states. Speciation and
- 5 solubility data for the III actinides were parameterized for use in the Pitzer activity-coefficient
- 6 model by Felmy et al. (1989) for the Na<sup>+</sup>- Pu<sup>3+</sup>-Cl<sup>-</sup>-H<sub>2</sub>O system; by Felmy, Rai, and Fulton
- 7 (1990) for the Na<sup>+</sup>-Am<sup>3+</sup>-OH<sup>-</sup>-HCO<sub>3</sub><sup>-</sup>-H<sub>2</sub>O system; by Rai, Felmy, and Fulton (1995) for the Na<sup>+</sup>-
- 8  $Am^{3+}-PO_4^{3-}-SO_4^{2-}-H_2O$  system; and by Rao et al. (1996) for the Na<sup>+</sup>-Nd<sup>3+</sup>-CO<sub>3</sub><sup>2-</sup>-HCO<sub>3</sub><sup>-</sup>-H<sub>2</sub>O
- 9 system. For this reason, FMT uses the Am(III) data to calculate the solubility for all the III
- 10 actinides. A diagram of the predominant species for Am is shown in Figure SOTERM-16.
- 11 The inorganic aqueous and solubility-limiting species featured in the model for Am(III) are

Am(III) Reactions	log K	
$Am^{3+} + CO_3^{2-} \rightleftharpoons AmCO_3^+$	8.1	(SOTERM.34)
$\operatorname{Am}^{3+} + 2\operatorname{CO}_3^{2-} \rightleftharpoons \operatorname{Am}(\operatorname{CO}_3)_2^{-}$	13.0	(SOTERM.35)
$\operatorname{Am}^{3+}_{3+} + \operatorname{3CO}_{3}^{2-} \rightleftharpoons \operatorname{Am}(\operatorname{CO}_{3})_{3}^{3-}$	15.2	(SOTERM.36)
$\operatorname{Am}^{3+}_{4} + 4\operatorname{CO}_{3}^{2-} \rightleftharpoons \operatorname{Am}(\operatorname{CO}_{3})_{4}^{5-}$	13.0	(SOTERM.37)
$Am^{3+} + OH^{-} \rightleftharpoons AmOH^{2+}$	6.4	(SOTERM.38)
$Am^{3+} + 2OH^{-} \rightleftharpoons Am(OH)_{2}^{+}$	12.3	(SOTERM.39)
$Am^{3+} + 3OH^{-} \rightleftharpoons Am(OH)_{3}(aq)$	16.3	(SOTERM.40)
$Am^{3+} + Cl^{-} \rightleftharpoons AmCl^{2+}$	0.24	(SOTERM.41)
$Am^{3+} + 2Cl^{-} \rightleftharpoons AmCl_{2}^{+}$	-0.74	(SOTERM.42)
$\operatorname{Am}^{3+} + \operatorname{SO}_4^{2-} \rightleftharpoons \operatorname{Am}(\operatorname{SO}_4)^+$	3.25	(SOTERM.43)
$\operatorname{Am}^{3+} + 2\operatorname{SO}_4^{2-} \rightleftharpoons \operatorname{Am}(\operatorname{SO}_4)_2^{-}$	3.7	(SOTERM.44)
$Am^{3+} + OH^{-} + CO_3^{2-} \rightleftharpoons AmOHCO_3(s)$	22.7	(SOTERM.45)
$Na^+ + Am^{3+} + 2CO_3^{2-} + 6H_2O \rightleftharpoons NaAm(CO_3)_2 \cdot 6H_2O(s)$	21.4	(SOTERM.46)
$Am^{3+} + PO_4^{3-} \rightleftharpoons AmPO_4(cr)$	24.8	(SOTERM.47)

<sup>12</sup> 

13 In these reactions, "aq," "cr," and "s" are the abbreviations for aqueous, crystalline, and solid,

14 respectively. The An(III) database was extended to mixed  $Na^+-CO_3^{2^-}-Cl^-$  media, and was shown

15 to reproduce the independently measured solubility of NaAm(CO<sub>3</sub>)<sub>2</sub>(s) in 5.6 M NaCl (Runde

16 and Kim 1994) and the measured Nd(III) solubility in the WIPP brine (Borkowski et al. 2008).

# 17 SOTERM-4.4.2 The IV Actinides: Th(IV), U(IV), Pu(IV), Np(IV)

18 The IV actinides addressed by the WIPP PA are Th(IV), U(IV), Pu(IV), and Np(IV). The

19 variation in charge-to-radius ratio for the tetravalent actinides is greater than for actinides in

20 other oxidation states (Cotton and Wilkinson 1988, pp. 11–46), and larger differences in the

- 21 chemical behavior among the IV actinides is expected. The application of the Th(IV) model to
- the other IV species is more uncertain, yet still conservative because Th(IV) is the most soluble
- 23 of these elements under WIPP conditions. The model was evaluated against data for Pu(IV) and
- 24 Np(IV) solubility and demonstrated to predict the chemical behavior of these actinides
- 25 conservatively.

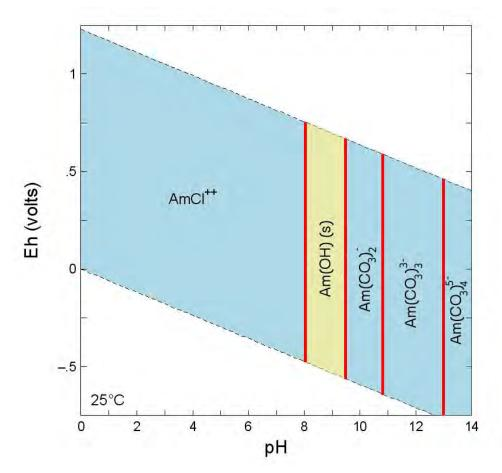


Figure SOTERM-16. Predominant Am Species as a Function of pH and E<sub>h</sub> Based on the
 Speciation Reactions (SOTERM.34) to (SOTERM.47) (Richmann
 2008)

5 The thermodynamic database for the IV actinides currently used in FMT was described by

6 Giambalvo (2002c). Speciation and solubility data for Th(IV) were parameterized for the Pitzer

7 activity-coefficient model for the Na<sup>+</sup>-K<sup>+</sup> -Mg<sup>2+</sup>-Cl<sup>-</sup> - SO<sub>4</sub><sup>2-</sup>-CO<sub>3</sub><sup>2-</sup>-HCO<sub>3</sub><sup>-</sup> -OH<sup>-</sup>-H<sub>2</sub>O system. This

8 model requires the species  $Th^{4+}$ ,  $Th(OH)_2SO_4$  (s),  $Th(SO_4)_3^{2-}$ ,  $Th(SO_4)_2$  (aq),  $ThO_2$ ,

9 Th(OH)<sub>4</sub>(aq), Th(OH)<sub>3</sub>CO<sub>3</sub>, and Th(CO<sub>3</sub>)<sub>5</sub><sup>6-</sup> to describe the data pertinent to the WIPP (Felmy,

10 Mason, and Rai 1991; Rabindra et al. 1992; Felmy et al. 1996). A diagram of the predominant

11 Th speciation, based on Reactions (SOTERM.48) to (SOTERM.59), is shown in Figure

<sup>12</sup> SOTERM-17.

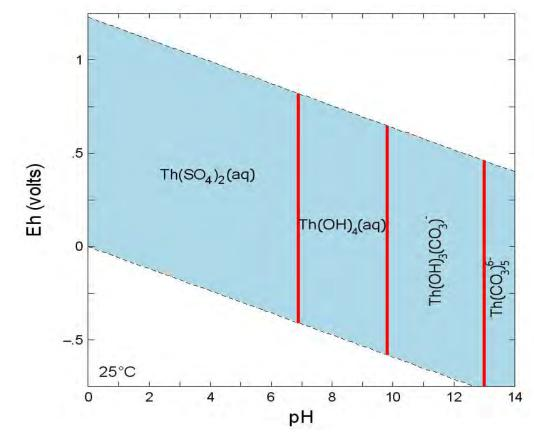


Figure SOTERM-17. Predominant Species of Th as a Function of pH and Redox
 Conditions (Richmann 2008). Thorianite is Predicted to
 Predominate at the Conditions Expected in the WIPP Repository.

, 1	The inorganic aqueous and solubility-limiting species featured in the IV mod	lel are:

Th(IV) Reactions	log K	
$ThO_2(am) + 2H_2O \implies Th(OH)_4(aq)$	-7.0	(SOTERM.48)
$Th^{4+} + 4OH^{-} \rightleftharpoons Th(OH)_4(aq)$	38.5	(SOTERM.49)
$Th^{4+} + 3OH^{-} + CO_3^{2-} \rightleftharpoons Th(OH)_3CO_3^{-}$	38.3	(SOTERM.50)
$Th^{4+} + 5CO_3^{2-} \rightleftharpoons Th(CO_3)_5^{6-}$	27.1	(SOTERM.51)
$\operatorname{Th}^{4+} + 2\operatorname{SO_4}^{2-} \rightleftharpoons \operatorname{Th}(\operatorname{SO_4})_2(\operatorname{aq});$	11.6	(SOTERM.52)
$\operatorname{Th}^{4+} + 3\operatorname{SO}_4^{2-} \rightleftharpoons \operatorname{Th}(\operatorname{SO}_4)_3^{2-};$	12.4	(SOTERM.53)
$\text{Th}^{4+} + 2\text{SO}_4^{2-} + 9\text{H}_2\text{O} \rightleftharpoons \text{Th}(\text{SO}_4)_2 \cdot 9\text{H}_2\text{O}(s);$	13.0	(SOTERM.54)
$Th^{4+} + 2SO_4^{2-} + 8H_2O \rightleftharpoons Th(SO_4)_2 \cdot 8H_2O(s)$	12.9	(SOTERM.55)
$Th^{4+} + 2Na^+ + 3SO_4^{2-} + 6H_2O \rightleftharpoons$		
$Th(SO_4)_2 \cdot Na_2SO_4 \cdot 6H_2O(s)$	17.6	(SOTERM.56)

$$Th^{4+} + 2K^{+} + 3SO_{4}^{2-} + 4H_{2}O \rightleftharpoons$$

$$Th(SO_{4})_{2} \cdot K_{2}SO_{4} \cdot 4H_{2}O(s) \qquad 18.1 \qquad (SOTERM.57)$$

$$Th^{4+} + 4K^{+} + 4SO_{4}^{2-} + 2H_{2}O \rightleftharpoons$$

$$Th(SO_4)_2 \cdot 2K_2SO_4 \cdot 2H_2O(s)$$
 21.2

$$Th^{4+} + 7K^{+} + 5.5SO_4^{2-} \rightleftharpoons Th(SO_4)_2 \cdot 3.5K_2SO_4(s).$$
 24.7 (SOTERM.59)

### 2 SOTERM-4.4.3 The V Actinides: Np(V)

3 The only V actinide of interest to the WIPP is Np(V), which exists as the neptunyl ion,  $NpO_2^+$ .

4 Pu(V), which can be formed under some conditions, is transitory and not expected to persist in

5 significant quantities in the WIPP. The base model for Np(V) comes from Fanghänel, Neck, and 6 Kim (1005) constructed for the Cormon repository program

6 Kim (1995), constructed for the German repository program.

7 The thermodynamic database for the V actinides currently used in FMT is described by

8 Giambalvo (2002d). Np(V) speciation and solubility were parameterized in the Pitzer activity-

9 coefficient model for the Na<sup>+</sup>-K<sup>+</sup> -Mg<sup>2+</sup>-Cl<sup>-</sup>  $SO_4^{2-}$ -CO<sub>3</sub><sup>2-</sup>-HCO<sub>3</sub><sup>-</sup> -OH<sup>-</sup>-H<sub>2</sub>O system. The model

10 requires the aqueous species  $NpO_2^+$ ,  $NpO_2OH(aq)$ ,  $NpO_2(OH)_2^-$ ,  $NpO_2CO_3^-$ ,  $NpO_2(CO_3)_2^{3-}$ , and

11  $NpO_2(CO_3)_3^{5-}$ , and the solid species  $NpO_2OH(am)$ ,  $NpO_2OH(aged)$ ,  $Na_3NpO_2(CO_3)_2(s)$ ,

12  $KNpO_2CO_3 \cdot 2H_2O(s), K_3NpO_2(CO_3)_2 \cdot 0.5H_2O(s)$ , and  $NaNpO_2CO_3 \cdot 3.5H_2O(s)$  to explain the

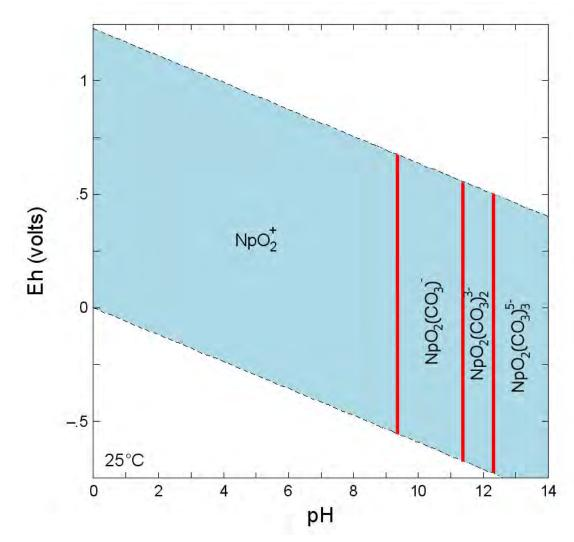
13 available data. The predominant species for Np(V) are shown in Figure SOTERM-18.

14 The inorganic aqueous and solubility-limiting species used are:

Np(V) Reactions	log K	
$NpO_2^+ + OH^- \rightleftharpoons NpO_2OH(aq)$	2.7	(SOTERM.60)
$NpO_2^+ + OH^- \rightleftharpoons NpO_2OH(s, am)$	8.8	(SOTERM.61)
$NpO_2^+ + OH^- \rightleftharpoons NpO_2OH(s, aged)$	9.5	(SOTERM.62)
$NpO_2^+ + 2OH^- \rightleftharpoons NpO_2(OH)_2^-$	4.5	(SOTERM.63)
$NpO_2^+ + CO_3^{2-} \rightleftharpoons NpO_2CO_3^-$	5.0	(SOTERM.64)
$NpO_2^+ + 2CO_3^{2-} \rightleftharpoons NpO_2(CO_3)_2^{3-}$	6.4	(SOTERM.65)
$NpO_2^+ + 3CO_3^{2-} \rightleftharpoons NpO_2(CO_3)_3^{5-}$	5.3	(SOTERM.66)
$Na^{+} + NpO_{2}^{+} + CO_{3}^{2-} + 3.5H_{2}O \rightleftharpoons$		
NaNpO <sub>2</sub> (CO <sub>3</sub> )·3.5H <sub>2</sub> O(s)	11.1	(SOTERM.67)
$3Na^{+} + NpO_{2}^{+} + 2CO_{3}^{2} = Na_{3}NpO_{2}(CO_{3})_{2}(s)$	14.2	(SOTERM.68)
$K^+ + NpO_2^+ + CO_3^{2-} \rightleftharpoons KNpO_2(CO_3)(s)$	13.6	(SOTERM.69)
$3K^{+} + NpO_{2}^{+} + 2CO_{3}^{2-} + 0.5H_{2}O \rightleftharpoons$		
$K_3NpO_2(CO_3)_2 \cdot 0.5H_2O(s)$	-4.8	(SOTERM.70)

15

(SOTERM.58)



# Figure SOTERM-18. Predominant Species Diagram for Np as a Function of pH and E<sub>h</sub> Based on the Np Speciation Data Reactions (SOTERM.60) to ((SOTERM.70) (Richmann 2008)

# 5 SOTERM-4.4.4 The VI Actinides: U(VI)

6 The An(VI) FMT model has not been developed sufficiently for reliable use in predicting 7 concentrations of this oxidation state in the WIPP brines under various solution conditions. 8 Although uranyl carbonate can be successfully modeled, the hydrolysis behavior of U(VI) is 9 quite complicated and no satisfactory predictive models applicable to WIPP-like conditions are 10 yet available. Because the implementation of an MgO backfill limits the pmH and  $f_{CO_2}$  to discrete values, empirical measurement of the solubility of U(VI) in WIPP and/or WIPP-like 11 brines became practical. As documented in Hobart and Moore (1996) and used in prior PA 12 calculations, the solubility of U(VI) at pH 10, in the absence of carbonate, was determined to be 13  $8.8 \times 10^{-6}$  m. This is augmented by additional data from U(VI) solubility studies in WIPP-14 relevant carbonate-free brines reported in Section SOTERM-3.3.2 (Lucchini et al. 2009). Here, 15 the measured U(VI) solubility was  $10^{-7}$  M to  $10^{-6}$  M for GWB and ERDA-6 brine, respectively. 16

```
DOE/WIPP-09-3424
```

- 1 The solubility of U(VI) currently used in WIPP PA was established through discussions with the
- 2 EPA to be 1 mM (U.S. Environmental Protection Agency 2005) to account for the potential and
- 3 expected effects of carbonate.

# 4 SOTERM-4.5 Calculations of Actinide Solubility Using the FMT Computer 5 Code

- 6 Details of the implementation of FMT and an early version of the CHEMDAT database are
- 7 given in Novak (1995, Appendix D) and in the FMT User's Manual (Babb and Novak 1995 and
- 8 1997). FMT calculates chemical equilibrium for user-specified total element amounts in
- 9 aqueous or aqueous/mineral geochemical systems. The FMT calculations of actinide solubility
- 10 in the WIPP system performed for WIPP PA included preequilibration with halite, anhydrite,
- brucite, and magnesite (Novak, Moore, and Bynum 1996; Novak and Moore 1996), which are the minerals present in large quantities in the repository. The effects of the MgO backfill are
- realized by equilibrating brine with brucite, magnesite, and hydromagnesite.
- 15 realized by equilibrating of the with bruche, magnesite, and hydromagnesite.

# 14 SOTERM-4.5.1 Pitzer Approach for High-Ionic-Strength Brines

15 The Pitzer formalism is substantially different in approach from the classic Debye-Hückel (D-H)

16 theory of the behavior of ionic solutions. The latter is a theoretical approach to describing the

- 17 behavior of dilute solutions; more importantly, because many ionic solutes do not behave ideally
- even at very low concentrations, it provides a means to calculate the activity,  $a_i$ , of a desired
- 19 species. This is of great importance, as the Gibbs free energies of the various species in solution

20 can be used to calculate solution equilibria if one knows the effective concentration of those

- 21 species, i.e. their "activity" in solution. The activity of a given species *i* is tied to the molality of
- that species as  $a_i = \gamma_i m_i$ . Since the molality of species *i* is known, the unknown that must be
- 23 calculated to determine  $a_i$  is, therefore,  $\gamma_i$ . The simplest form relating activity to molality from 24 the D II law is
- the D-H law is

25

$$\log \gamma_i = -A_{\gamma} z_i^2 \left( \frac{\sqrt{I}}{1 + \sqrt{I}} \right)$$
(SOTERM.71)

26 where  $A\gamma$  is the Debye-Hückel parameter,  $z_i$  is the charge of the *i*th species and *I* is the overall 27 solution ionic strength. The fundamental difficulty with the D-H formalism is that even with 28 extensions (Davies equation, B-dot equation), the D-H law begins to deviate significantly from 29 real solution behavior somewhere in the general region of I = 0.3 molal. As the WIPP brines 30 (and many other highly concentrated ionic species of interest) are well above this level of ionic 31 strength, many times with I > 5, another description is required to properly describe the activities 32 of the ionic species.

- 33 In 1973, Pitzer proposed a set of semiempirical equations to describe  $a_i$ . Pitzer (1973) wrote the
- 34 Gibbs excess energy of a solution as a virial expansion, where a portion of the overall expansion

35 can be tied down to a formalism similar to the D-H law and the majority of the remaining

- 36 constants are empirically determined from measurements of the desired ions. The most general
- 37 form of the equation is

$$\ln \gamma_i = \left(\frac{z_i^2}{2}\right) f'(I) + 2\sum_i \lambda_{ij}(I) m_j + \sum_{ik} \left(\left(\frac{z_i^2}{2}\right) \lambda'_{jk}(I) + 3\mu_{ijk}\right) m_j m_k, \quad \text{(SOTERM.72)}$$

2 where f(I) is a Debye-Hückel function, f'(I) is its derivative df/dI, the  $\lambda_{ij}$  are second-order

interaction coefficients,  $\lambda'_{ij}(I)$  is the derivative  $d\lambda_{ij}/dI$ , and the  $\mu_{ijk}$  are third-order interaction coefficients. The experimentally observable values  $\beta^{(0)}$ ,  $\beta^{(1)}$ ,  $\beta^{(2)}$ ,  $\alpha_1$ ,  $\alpha_2$ ,  $C^{\phi}$ , and so forth are used 3

4

5 to calculate the  $\lambda_{ij}$  and  $\mu_{ijk}$  values needed to calculate  $\gamma_i$  (for more detail, see Wolery and Daveler

6 1992).

1

7 This approach has proven highly effective and has successfully described the behavior of

8 solutions at high ionic strength. The disadvantage of this technique is that binary and ternary

9 coefficients for the expansion are normally needed to completely describe all the activities of the

10 different species; in addition, if the number of species in solution grows, the number of

calculations grows that much faster, i.e., on the order of the cube of the number of species. This 11

12 problem would be even worse, except that many of the terms describing neutral species can be

13 legitimately neglected in geochemical systems.

14 This parameter-determination problem is of particular interest in the description of actinide

15 behavior in the WIPP, since the GWB and ERDA-6 brines of interest contain a wide variety of

16 ions in and of themselves, in addition to the actinides introduced into the repository. As a result

17 of this, it was necessary to constrain the total number of possible species in solution, aqueous,

18 solid or gas, and in addition, to determine Pitzer parameters for many species by analogy to

19 others rather than by experimental measurement. This is the basis of the parameter and species

20 selection in the current database, FMT\_050405.CHEMDAT, which contains the parameters (free

21 energies, Pitzer parameters, etc.) for those species incorporated into the limited species set

22 description. In practice, this has worked well to describe solution behavior in the WIPP within a

23 limited set of pH values at 25 °C, but does not describe the WIPP system in all regions of

24 interest.

#### **SOTERM-4.5.2** Calculated Actinide Solubilities 25

26 The oxidation-state-specific actinide solubilities calculated with the FMT thermodynamic model

27 are summarized in Table SOTERM-17 for the CRA-2004 PABC. For historical perspective, the

28 calculated solubilities from prior PA analyses are tabulated in Table SOTERM-18. In the CRA-

29 2004 PABC, the data are shown for two brines in the presence of organics, and as a function of

30 equilibration with hydromagnesite or magnesite. The hydromagnesite case is recognized by the

31 project as the most relevant to WIPP. It is important to note that, overall, the calculated

32 solubilities have not changed much over time (generally within a factor of two) when organics

33 are not considered.

# Table SOTERM-17. Solubilities of the Oxidation-State Analogs (M) with MgO Backfill Calculated for the CRA-2004 PABC (Brush 2005)

Brine	FMT Name	Solubilities of the Actinide Oxidation States from the FMT Calculations for PABC					
		(III)	( <b>IV</b> )	(V)	(VI <sup>a</sup> )		
GWB	Run 7 (hydromagnesite with organics [hmag. w orgs.])	$3.87 \times 10^{-7}$	$5.64 \times 10^{-8}$	$3.55 \times 10^{-7}$	$1 \times 10^{-3}$		
ERDA-6	Run 11 (hmag. w orgs)	$2.88 \times 10^{-7}$	$6.79 \times 10^{-8}$	$8.24 \times 10^{-7}$	$1 \times 10^{-3}$		
GWB	Run 5 (mag. w orgs)	$3.87 \times 10^{-7}$	$4.57 \times 10^{-8}$	$6.59 \times 10^{-6}$	1 × 10 <sup>-3</sup>		
ERDA-6	Run 9 (mag. w orgs)	$2.87 \times 10^{-7}$	$4.84 \times 10^{-8}$	$1.08  imes 10^{-5}$	$1 \times 10^{-3}$		

hmag. - hydromagnesite

mag. - magnesite

<sup>a</sup> Not calculated with the FMT model

3

#### 4 5

6

# Table SOTERM-18.Historical Actinide Solubilities (M) Calculated (III, IV, and V) or<br/>Estimated (VI) for the CRA-2004 PA, the CCA PAVT and the CCA<br/>PA (U.S. Department of Energy 2004)

Actinide Oxidation State, and Brine	CRA Solubilities, Microbial Vectors	CRA Solubilities, Nonmicrobial Vectors	PAVT Solubilities	CCA Solubilities
III, Salado brine	$3.07 \times 10^{-7}$	$3.07 \times 10^{-7}$	$1.2 \times 10^{-7}$	$5.82 \times 10^{-7}$
III, Castile brine	$1.69 \times 10^{-7}$	$1.77 \times 10^{-7}$	$1.3 \times 10^{-8}$	$1.3 \times 10^{-8}$
IV, Salado brine	1.19 × 10 <sup>-8</sup>	$1.24 \times 10^{-8}$	$1.3 \times 10^{-8}$	$4.4 \times 10^{-6}$
IV, Castile brine	$2.47 \times 10^{-8}$	$5.84 \times 10^{-9}$	$4.1 \times 10^{-9}$	$6.0 \times 10^{-9}$
V, Salado brine	$1.02 \times 10^{-6}$	$9.72 \times 10^{-7}$	$2.4 \times 10^{-7}$	$2.3 \times 10^{-6}$
V, Castile brine	$5.08 \times 10^{-6}$	$2.13 \times 10^{-5}$	$4.8 \times 10^{-5}$	$2.2 \times 10^{-6}$
VI, Salado brine	$8.7 \times 10^{-6}$	$8.7 \times 10^{-6}$	$8.7 \times 10^{-6}$	$8.7 \times 10^{-6}$
VI, Castile brine	$8.8 \times 10^{-6}$	$8.8 \times 10^{-6}$	$8.8 \times 10^{-6}$	$8.8 \times 10^{-6}$

7

8 The calculated solubility of the III actinides was  $2.87 \times 10^{-7}$  M to  $3.87 \times 10^{-7}$  M in the CRA-2004

9 PABC (Brush and Xiong 2005b). These data are also fairly consistent with recently measured

results for Nd(III) solubility in brine (Borkowski et al. 2008). A somewhat broader range was noted historically:  $1.3 \times 10^{-8}$  M to  $5.82 \times 10^{-7}$  M. The expected solubility of the IV actinides

noted historically:  $1.3 \times 10^{-8}$  M to  $5.82 \times 10^{-7}$  M. The expected solubility of the IV actinides ranges between  $4.57 \times 10^{-8}$  M and  $6.79 \times 10^{-8}$  M. This is also somewhat consistent with prior

13 calculations (Table SOTERM-18) and has increased slightly. Overall the solubility of the IV

14 actinides is four to eight times lower than that predicted for the III actinides. The main reason

15 for increases noted in CRA-2004 PABC was the presence of organics in the brines.

1 Uncertainties in the solubility data and uncertainty in the NONLIN least-squares refinement, for

2 Pitzer parameter determination, result in uncertainty in the model predictions. This distribution

3 was sampled and used in PA as discussed in Section SOTERM-5.0 (Xiong, Nowak, and Brush

4 2005).

# SOTERM-4.6 Calculation of the Effects of Organic Ligands on Actinide Solubility

- 7 Four organic ligands are included in FMT calculations of actinide solubilities. These are acetate
- 8 (CH<sub>3</sub>CO<sub>2</sub><sup>-</sup>), citrate [(CH<sub>2</sub>CO<sub>2</sub>)<sub>2</sub>C(OH)(CO<sub>2</sub>)<sup>3-</sup>], EDTA [(CH<sub>2</sub>CO<sub>2</sub>)<sub>2</sub>N(CH<sub>2</sub>)<sub>2</sub>N(CH<sub>2</sub>CO<sub>2</sub>)<sub>2</sub><sup>4-</sup>], and
- 9 oxalate  $(C_2O_4^{2-})$ . The current projected inventory of these complexing agents, with their inventory limited as whilities in the WIPP were summarized in Table SOTEPM 5. These
- 10 inventory-limited solubilities in the WIPP, were summarized in Table SOTERM-5. These
- ligands are included in the solubility calculations because (1) approximately 60 organic
   compounds were identified among the nonradioactive constituents of the TRU waste to be
- emplaced in the WIPP (Brush 1990; Drez 1991; U.S. Department of Energy 1996); (2) 10 of
- these 60 organic compounds could, if present in the WIPP, increase actinide solubilities because
- they are soluble in aqueous solutions such as WIPP brines, and because they form complexes
- 16 with dissolved actinides (Choppin 1988); and (3) of these 10 water-soluble organic ligands that
- form complexes with actinides, 4 (acetate, citrate, EDTA, and oxalate) were identified in the
- 18 WIPP inventory (See the CCA, Appendix SOTERM, p. 96).
- 19 The effects of all four ligands (acetate, citrate, EDTA, and oxalate), as well as the  $Mg^{2+}$  and  $Ca^{2+}$
- 20 species present in brine, were addressed in the calculations of actinide solubility for GWB and
- 21 ERDA-6 brine in the PABC calculations (Brush 2005). The stability constants for the complexes
- 22 formed by the listed ligands with  $Ca^{2+}$  were assigned the same values as the stability complexes
- formed by these ligands with  $Mg^{2+}$  (Giambalvo 2003). Because of insufficient data these
- 24 calculations did not include competition from the other dissolved metals such as Fe, V, Cr, Ni,
- 25 copper (Cu), and Pb, all of which could be present at significant concentrations due to
- dissolution of steels and other metallic constituents of TRU waste (see Table SOTERM-19 and U.S. Department of Energy 2006). The EMIT coloulations (Parch 2005) department of the transmission of the transmis
- U.S. Department of Energy 2006). The FMT calculations (Brush 2005) demonstrate that the
   solubility of the III and IV actinides was not significantly enhanced by complexation with
- 26 solubility of the III and IV actified was not significantly enhanced by complexation with 29 acetate, citrate, EDTA, and oxalate at their maximum potential concentrations (Table SOTERM-
- 30 19). EDTA does, however, exert a strong influence on the speciation of the III actinides, in that
- 30 19). EDTA does, however, exert a strong influence on the speciation of the III actinides, in that 31 it essentially forms a 1:1 complex with the actinide. In this context, higher levels of EDTA in
- 32 the repository, should they exist, could overwhelm carbonate complexation and hydrolysis to
- 33 dominate the speciation of the III actinides.
- 34 In the FMT calculations, all four ligands (acetate, citrate, EDTA, and oxalate) were present
- 35 simultaneously in Salado or Castile brine at the concentrations calculated by Brush and Xiong
- 36 (2005a). The results of the FMT calculations for the CRA-2004 PABC demonstrate that acetate,
- 37 citrate, EDTA, and oxalate will not form complexes with the III and IV actinides to a significant
- extent under expected WIPP conditions, and thus will not significantly affect the III and IV
- 39 actinide solubilities (Brush and Xiong 2003c; Downes 2003a and 2003b).
- 40 The importance and role of colloids in defining the concentration of actinide in the WIPP was
- 41 discussed in Section SOTERM-3.8, and more extensive discussions of WIPP-related results were
- 42

1	Table SOTERM-19.	Comparison of Actinide Solubility Calculations With and Without
2		Organics

Property or Actinide Oxidation State	FMT Run 7 (GWB, hmag, with orgs)	FMT Run 8 (GWB, hmag, without orgs)	FMT Run 11 (ERDA-6, hmag, with orgs)	FMT Run 12 (ERDA-6, hmag, without orgs)
An(III), M	$3.87 \times 10^{-7}$	$2.26  imes 10^{-7}$	$2.88  imes 10^{-7}$	$8.67  imes 10^{-8}$
An(IV), M	$5.64 imes10^{-8}$	$5.66  imes 10^{-8}$	$6.79 imes10^{-8}$	$7.20  imes 10^{-8}$
An(V), M	$3.55 \times 10^{-7}$	$2.36  imes 10^{-7}$	$8.24 \times 10^{-7}$	$5.38 \times 10^{-7}$
I, m	7.66	7.54	6.80	6.72
$\log f_{CO_2}$	-5.50	-5.50	-5.50	-5.50
$\rho$ , kg/m <sup>3</sup>	1230	1230	1220	1220
pH	8.69	8.69	8.94	9.02
RH, %	73.2	73.3	74.8	74.8

4 presented in the CRA-2004, Appendix PA, Attachment SOTERM. Results of the colloidal

5 actinide investigation were used in the CRA-2004 PABC, the CRA-2004 PA, the CCA PA, and

6 the 1997 PAVT to define the PA approach to accounting for colloidal enhancement of actinide

7 concentrations. The four types of colloids identified as relevant to the WIPP are listed and

8 described in Table SOTERM-20.

### 9 Table SOTERM-20. Classification of Four Colloid Types Considered by WIPP PA

Mineral Fragment Colloids	Hydrophobic, hard-sphere particles that are kinetically stabilized or destabilized by electrostatic forces and may consist of crystalline or amorphous solids. Mineral fragments may be made kinetically stable by coatings with steric stabilizers that prevent close contact. Mineral fragments may act as substrates for sorption of actinides, or they may consist of precipitated or coprecipitated actinide solids.
Intrinsic Actinide Colloids	Intrinsic actinide colloids (also known as true colloids, real colloids, Type I colloids, and Eigenkolloide) are macromolecules of actinides that, at least in some cases, may mature into a mineral-fragment type of colloidal particle. When immature, they are hydrophilic; when mature, they become hydrophobic.
Humic Colloids	Humic substances are hydrophilic, soft-sphere particles that are stabilized by solvation forces. They are often powerful substrates for uptake of metal cations and are relatively small (less than 100,000 atomic mass units).
Microbial Colloids	Microbes are relatively large colloidal particles stabilized by hydrophilic coatings on their surfaces, which behave as steric stabilizing compounds. They may act as substrates for extracellular actinide sorption or actively bioaccumulate actinides intracellularly.

10

# SOTERM-4.7 Calculation of Colloidal Contribution to Actinide Solution Concentrations

13 Three types of parameter values were determined: (1) constant concentration values, (2)

14 concentration values proportional to the dissolved actinide concentration, and (3) maximum

15 concentration values. The parameter types are summarized below and were initially described in

16 parameter record packages (Papenguth and Behl 1996a; Papenguth 1996a, 1996b, and 1996c)

1 and resummarized for the CRA-2004 PABC (Garner and Leigh 2005). For intrinsic actinide

2 colloids and mineral-fragment colloids, associated actinide concentrations were described as

3 constant values. Table SOTERM-21 summarizes the material and parameter names and

- 4 descriptions.
- 5

Material	Property	Brief Description of Parameter
Th, U, Np, Pu, Am	CONCMIN	Concentration of actinide associated with mobile mineral fragment colloids
Th, U, Np, Pu, Am	CONCINT	Concentration of actinide associated with mobile intrinsic actinide colloids
Th, U, Np, Pu, Am	PROPMIC	Proportionality constant for concentration of actinides associated with mobile microbes
PHUMOX3 <sup>a</sup> PHUMOX4 PHUMOX5 PHUMOX6	PHUMCIM	Proportionality constant for concentration of actinides associated with mobile humic colloids; in Castile brine; actinide solubilities are inorganic only (complexes with man-made organic ligands are not important); solubilities were calculated assuming equilibrium with Mg-bearing minerals (brucite and magnesite)
PHUMOX3 <sup>a</sup> PHUMOX4 PHUMOX5 PHUMOX6	PHUMSIM	Proportionality constant for concentration of actinides associated with mobile humic colloids; in Salado brine; actinide solubilities are inorganic only (complexes with man-made organic ligands are not important); solubilities were calculated assuming equilibrium with Mg-bearing minerals (brucite and magnesite)
Th, U, Np, Pu, Am	CAPMIC	Maximum (cap) concentration of actinide associated with mobile microbes
Th, U, Np, Pu, Am	CAPHUM	Maximum (cap) concentration of actinide associated with mobile humic colloids

#### Table SOTERM-21. Material and Property Names for Colloidal Parameters

Proportionality constant for actinide concentrations associated with mobile humic substances for PHUMOX3, for actinide elements with oxidation state *III* (that is, Pu(III) and Am(III)); PHUMOX4, oxidation state IV (Th(IV), U(IV), Np(IV), and Pu(IV)); PHUMOX5, oxidation state V (Np(V)); and PHUMOX6, oxidation state VI (U(VI)).

6

- 7 Experiments conducted to quantify actinide concentrations associated with humic substances and 8 microbes provided the basis for a more sophisticated representation, in which colloidal actinide 9 concentrations were related to the dissolved actinide concentration by proportionality constants. 10 For microbes, the proportionality relationship was made by element. For humic actinides, 11 however, the relationship was made by oxidation state, rather than by element. For microbes and 12 humic substances, the experiments also provided a basis to define upper limits of the actinide 13 concentration that could be associated with each of those colloid types. For both humic and 14 microbial actinides, the upper limit parameter was defined by element, rather than oxidation 15 state, and is in units of molality. The use of the two upper limit parameters is slightly different, 16 and is described in the sections below discussing humic substances and microbes.
- 17 The colloid concentration factors used in the CRA-2004 PABC are summarized in Table

18 SOTERM-22. The general approach used to account for colloidal enhancement of actinide

19 solubilities is described in detail by Garner and Leigh (2005). There were essentially no changes

20 in the approach used from the CRA-2004 PA. The maximum concentrations of actinides

21 predicted for the four types of WIPP colloids are tabulated in Table SOTERM-23. These data

### Table SOTERM-22. Colloid Concentration Factors (The CRA-2004, Appendix PA, Attachment SOTERM)

Actinide	CONCMIN (Concentration	CONCINT (Concentration	PROPMIC (Proportion	CAPMIC (Maximum		n Sorbed on nics <sup>b</sup>	CAPHUM (Maximum
metimue	on Mineral Fragments <sup>a</sup> )	as Intrinsic Colloid <sup>a</sup> )	Sorbed on Microbes <sup>b,c</sup> )	Sorbed on Microbes <sup>d</sup> )	PHUMSIM (Salado)	PHUMCIM (Castile)	Sorbed on Humics <sup>a</sup> )
Th(IV)	$2.6 \times 10^{-8}$	0.0	3.1	0.0019	6.3	6.3	$1.1 \times 10^{-5}$
U(IV)	$2.6 \times 10^{-8}$	0.0	0.0021	0.0021	6.3	6.3	$1.1 \times 10^{-5}$
U(VI)	$2.6 \times 10^{-8}$	0.0	0.0021	0.0021	0.12	0.51	$1.1 \times 10^{-5}$
Np(IV)	$2.6 \times 10^{-8}$	0.0	12.0	0.0027	6.3	6.3	$1.1 \times 10^{-5}$
Np(V)	$2.6 \times 10^{-8}$	0.0	12.0	0.0027	$9.1 \times 10^{-4}$	$7.4 \times 10^{-3}$	$1.1 \times 10^{-5}$
Pu(III)	$2.6 \times 10^{-8}$	$1.0 \times 10^{-9}$	0.3	$6.8 \times 10^{-5}$	0.19	1.37 <sup>e</sup>	$1.1 \times 10^{-5}$
Pu(IV)	$2.6 \times 10^{-8}$	$1.0 \times 10^{-9}$	0.3	$6.8 \times 10^{-5}$	6.3	6.3	$1.1 \times 10^{-5}$
Am(III)	$2.6 \times 10^{-8}$	0.0	3.6	1.0	0.19	1.37 <sup>e</sup>	$1.1 \times 10^{-5}$

<sup>a</sup> In units of moles colloidal actinide per liter

<sup>b</sup> In units of moles colloidal actinide per mole dissolved actinide

<sup>c</sup> For the CRA-2004 PABC, all vectors were microbial

<sup>d</sup> In units of moles total mobile actinide per liter

 $^{\rm e}~$  A cumulative distribution from 0.065 to 1.60 with a median value of 1.37 was used

NOTE: The colloidal source term is added to the dissolved source term to arrive at a total source term. Mineral fragments were provided with distributions, but the maximum was used as described in the CRA-2004, Appendix PA, Attachment SOTERM. Humic proportionality constants for the III, IV, and V states were provided with distributions, but only the Castile Am(III) and Pu(III) were sampled.

#### 3

# 4 Table SOTERM-23. Actinide Concentration or Maximum Concentration Due to Colloidal 5 Enhanced Solution Concentrations (Garner and Leigh 2005)

Actinide	CAPHUM Humic colloids	CAPMIC Microbial Colloids	CONCMIN Mineral Colloids	CONCINT Intrinsic Colloids	PROPMIC Microbial Colloids <sup>a</sup>
Am	$1.1 \times 10^{-5} \mathrm{M}$	1.0 M	$2.6 \times 10^{-8} \text{ M}$	0.0	1.0
Np	$1.1 \times 10^{-5} \mathrm{M}$	0.0027 M	$2.6 \times 10^{-8} \text{ M}$	0.0	$2.7 \times 10^{-3}$
Pu	$1.1 \times 10^{-5} \mathrm{M}$	$6.8 \times 10^{-5} \text{ M}$	$2.6 \times 10^{-8} \text{ M}$	$1.00 \times 10^{-9} \text{ M}$	$6.8 \times 10^{-5}$
Th	$1.1 \times 10^{-5} \mathrm{M}$	0.0019 M	$2.6 \times 10^{-8} \text{ M}$	0.0	$1.9 \times 10^{-3}$
U	$1.1 \times 10^{-5} \mathrm{M}$	0.0021 M	$2.6 \times 10^{-8} \text{ M}$	0.0	$2.1 \times 10^{-3}$

<sup>a</sup> In units of moles colloidal actinide per mole dissolved actinide

6

7 show that microbial colloids are likely to have the most significant effect on actinide

- 8 concentrations, with a smaller but significant contribution from the humic colloidal fraction.
- 9 Section SOTERM-5.0 provides more details on the PA implementation of these data.

#### SOTERM-5.0 Use of the Actinide Source Term in PA 1

- 2 The WIPP ASTP provided the parameters to construct the maximum dissolved and suspended
- 3 colloidal actinide concentrations for use in modeling the mobilization and transport of actinides
- in the disposal system. In the WIPP PA, mobilization of radionuclides is represented by the 4
- 5 PANEL code and transport of radionuclides within the repository and the Salado is represented
- 6 by the Nuclide Transport System (NUTS) code (Appendix PA-2009, Section PA-4.4 and Section
- 7 PA-4.3, respectively). A description of the simplifications, manipulations, and approach used in
- 8 the PA to perform this modeling is discussed in this section.

#### 9 **SOTERM-5.1** Simplifications

- 10 The DOE has concentrated on those processes most likely to have a significant impact on system
- 11 performance. Therefore, several simplifications were used in the modeling of radionuclide
- 12 mobilization and transport in the CCA PA, the CCA PAVT, the CRA-2004 PA, the CRA-2004
- 13 PABC, and the CRA-2009 PA calculations. These include
- Using constant solubility parameters and constant colloidal parameters throughout the 14 ٠ 15 repository and regulatory period for a given realization
- 16 Modeling only the isotopes most important to compliance •
- 17 Using the compositions of Castile and Salado brines (the end-member brines) to bracket the • 18 behavior of mixtures of these brines within the repository
- 19 Sampling only the uncertain parameters with the most significant effect on repository • 20 performance
- 21 Combining dissolved and colloidal species for transport within the disposal system, as • 22 modeled by NUTS and PANEL

#### **SOTERM-5.1.1 Elements and Isotopes Modeled** 23

- 24 Selection of isotopes for modeling mobilization and transport in the disposal system with NUTS
- 25 and PANEL is described in Appendix PA-2009, Section PA-4.3.3. Runs of PANEL, the PA
- 26 code that computes total mobilized radionuclide concentrations, include 29 radionuclides in the
- 27 decay calculations (Garner and Leigh 2005, Table 7 and Table 12). Runs of NUTS, the PA code
- that computes radionuclide transport within the Salado, are based on five radionuclides: (<sup>230</sup>Th, 28
- <sup>234</sup>U, <sup>238</sup>Pu, <sup>239</sup>Pu, and <sup>241</sup>Am) that represent groupings of radionuclides with similar decay and 29
- transport properties (Appendix PA-2009, Section PA-4.3.3). The number of radionuclides for 30
- 31 transport calculations in NUTS has been reduced because calculations for the full WIPP
- 32 inventory and decay chains would be very time consuming and because accurate results can be
- 33 achieved with this limited set of radionuclides.
- Transport calculations in the Culebra use a reduced set of four radionuclides: (<sup>230</sup>Th, <sup>234</sup>U, <sup>239</sup>Pu, and <sup>241</sup>Am) for computational efficiency (Garner 1996). <sup>238</sup>Pu has been omitted from transport in 34
- 35

- 1 the Culebra because its short half-life (87.7 years) means that little <sup>238</sup>Pu will enter the Culebra
- 2 via brine flows up a borehole.

# 3 SOTERM-5.1.2 Use of Brine End Members

- 4 The general scenarios described in Appendix PA-2009, Section PA-2.3.2 and Section PA-3.10
- 5 and considered in the source term calculations may be categorized into three groups: (1)
- 6 undisturbed performance (BRAGFLO S1 scenario); (2) intrusion through the repository and into
- 7 the Castile, intersecting a pressurized brine reservoir (BRAGFLO S2, S3, and S6 scenarios); and
- 8 (3) intrusion through the repository, but not into a pressurized brine reservoir (BRAGFLO S4
- 9 and S5 scenarios). The specific scenarios and the associated type of borehole intrusion
- 10 considered by the WIPP PA are listed in Table SOTERM-24.

#### Table SOTERM-24. WIPP PA Modeling Scenarios for the CRA-2004 PABC (Garner and Leigh 2005; Leigh et al. 2005)

BRAGFLO Scenario	Description	Brine Used in PA
S1	E0 (Undisturbed Repository)	Salado (GWB)
S2	E1 intrusion at 350 years penetrates the repository and a brine pocket	Castile (ERDA-6)
S3	E1 intrusion at 1000 years penetrates the repository and a brine pocket	Castile (ERDA-6)
S4	E2 intrusion at 350 years penetrates the repository (only)	Salado (GWB)
S5	E2 intrusion at 1000 years penetrates the repository (only)	Salado (GWB)
S6	E2 intrusion at 1000 years penetrates the repository (only); E1 intrusion at 2000 years penetrates the repository and a brine pocket	Castile (ERDA-6)

13

14 Brine may enter the repository from three sources, depending on the nature of the borehole

15 intrusion. Under all scenarios, brine may flow from the surrounding Salado through the DRZ

16 and into the repository in response to the difference between the hydraulic head in the repository

17 and in the surrounding formation. For the BRAGFLO S2 through S6 scenarios, in which a

18 borehole is drilled into the repository, brine may flow down the borehole from the Rustler and/or

19 the Dewey Lake. For the BRAGFLO S2, S3, and S6 scenarios, in which a pressurized Castile

20 brine reservoir is intercepted, brine from the Castile may flow up the borehole into the

21 repository.

As mentioned in Section SOTERM-2.3.1, the brines in the Salado and Castile have different

23 compositions and the actinides solubilities are somewhat different in each of these end-member

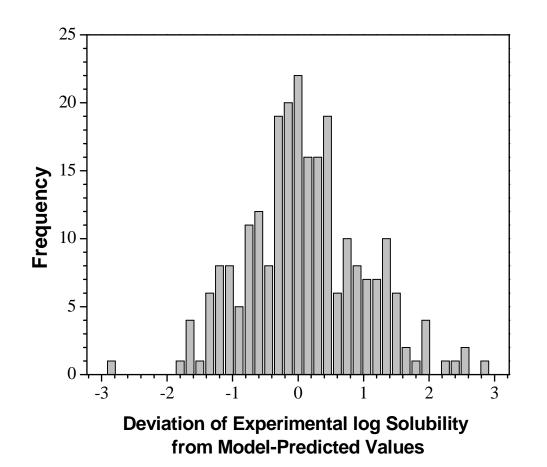
24 compositions.

The composition of the more dilute groundwaters from the Rustler and Dewey Lake are expected 1 2 to change rapidly upon entering the repository as a result of fast dissolution of host Salado 3 minerals from the walls and floor of the repository. These minerals comprise about 90-95% 4 halite and about 1-2% each of polyhalite, gypsum, anhydrite, and magnesite (Brush 1990). 5 Calculations titrating Salado rock into dilute brines using EO3/6 (Wolery 1992; Wolery and 6 Daveler 1992) show that gypsum, anhydrite, and magnesite saturate before halite. When halite 7 saturates, the brine composition is very similar to that of Castile brine. One hundred times as 8 much polyhalite must be added to the system before the resulting brine has a composition similar 9 to Salado brines. These calculations indicate that if dilute brines dissolve away only the surfaces 10 of the repository, they will obtain Castile-like compositions, but if they circulate through the Salado after saturating with halite, they may obtain compositions similar to Salado brine. 11 12 Similarly, if Castile brine circulates through enough host rock, it may also approach Salado brine 13 composition. In either case, the actual brine within the repository may be described as a mixture 14 of the two concentrated-brine end members: Salado and Castile. This mixture, however, is very 15 hard to quantify, because it is both temporally and spatially variable. Only in the undisturbed 16 scenario is the mixture well defined as 100% Salado brine over the 10,000-year regulatory period. In this context, the Salado (GWB) and Castile (ERDA-6) brines bracket the range of 17

- 18 expected brine compositions.
- 19 For a panel intersected by a borehole, the BRAGFLO calculations show that in the 10% of the
- 20 repository represented by the BRAGFLO panel computational cells, the ratio of brine inflow that
- enters through the borehole versus through inflow from the host rock varies in time and depends
- on the sampled parameter values and scenario considered. This ratio was the only measure of
   brine mixing available to the source term runs in the CCA PA, the CCA PAVT, the CRA-2004
- brine mixing available to the source term runs in the CCA PA, the CCA PAVT, the CRA-2004
  PA, and the CRA-2004-PABC calculations. As an estimate, this ratio (1) does not account for
- 25 compositional changes that occur when H<sub>2</sub>O is consumed by corrosion reactions; (2) does not
- resolve the details of flow, diffusion, and brine interaction with internal pillars and the DRZ; and
- 27 (3) is an average over one-tenth of the repository. It is expected that the fraction of Salado brine
- will be quite high in areas of the repository distant from the borehole and much lower near the
- 29 borehole. Because radionuclide travel up the borehole can lead to significant release, the
- 30 solubility of radionuclides near the borehole is important. Given these uncertainties, the DOE
- 31 decided to use the Castile end-member composition to calculate radionuclide solubilities for
- 32 scenarios where a borehole penetrates a brine reservoir, and to use the Salado end-member
- 33 composition for scenarios where it does not (see Table SOTERM-24).

# 34 SOTERM-5.1.3 Sampling of Uncertain Parameters

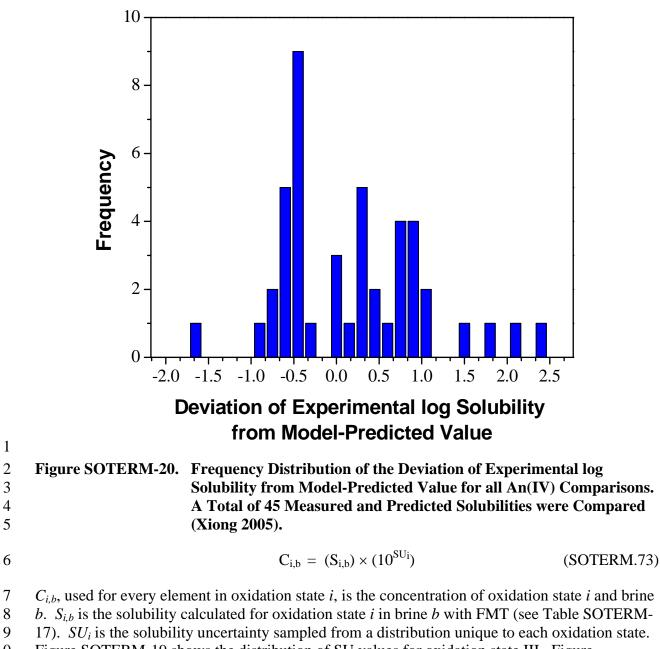
- 35 The parameters to be sampled for the PA were selected based on the expected significance of
- their effect on repository performance. The following four parameters are sampled
- 37 independently (Garner and Leigh 2005, Table 3 and Table 8):
- The solubility uncertainty for oxidation state III (see discussion below and Figure SOTERM 19).
- The solubility uncertainty for oxidation state IV (see discussion below and Figure SOTERM 20).



# Figure SOTERM-19. Frequency Distribution of the Deviation of Experimental log Solubility from Model-Predicted Value for all An(III) Comparisons. A Total of 243 Measured and Predicted Solubilities were Compared (Xiong 2005).

The oxidation state for Pu, Np, and U. The sampled value is a flag that is "low" 50% of the time and "high" 50% of the time. If the flag is set to "high," Pu is assumed to be in the IV oxidation state, Np is assumed to be in the V oxidation state, and U is assumed to be in the VI oxidation state. If the flag is set to "low," Pu is assumed to be in the III oxidation state and Np and U are assumed to be in the IV oxidation state.

- The humic-acid proportionality constant for the III oxidation state in Castile brine (see Table
   SOTERM-22 and Figure SOTERM-21).
- 13 As discussed by Garner and Leigh (2005, Section 2.3), the solubility uncertainty for oxidation
- 14 state V is zero. The solubility uncertainty for oxidation state VI is zero because the EPA
- 15 specified a fixed, maximum solubility of  $1 \times 10^{-3}$  mol/L for U(VI).
- 16 Actinide solubilities for a single realization in the PA depend on (1) the oxidation state; (2) the
- 17 brine for that realization (see Table SOTERM-24); and (3) the solution concentration
- 18 uncertainty, as shown in Equation (SOTERM.73).

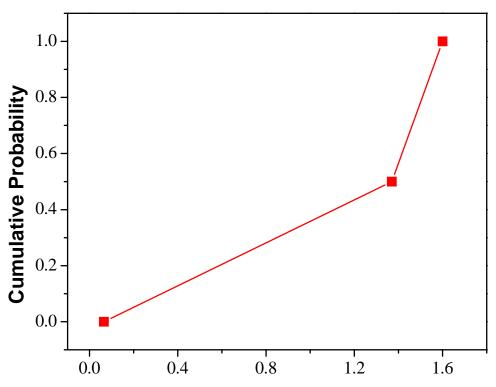


10 Figure SOTERM-19 shows the distribution of SU values for oxidation state III. Figure

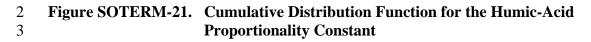
11 SOTERM-20 shows the distribution of SU values for oxidation state IV. These distributions are

- calculated and documented in Xiong (2005). 12
- 13 Figure SOTERM-21 shows the cumulative distribution function for the humic-acid
- proportionality constant. 14

1



Value of Humic Acid Proportionality Constant



# 4 SOTERM-5.1.4 Combining the Transport of Dissolved and Colloidal Species 5 in the Salado

6 Dissolved and colloidal species may transport differently because of different diffusion rates,

7 sorption onto stationary materials, and size-exclusion effects (filtration and hydrodynamic

8 chromatography). With maximum molecular diffusion coefficients of about  $4 \times 10^{-10}$  m<sup>2</sup>/s,

9 actinides are estimated to diffuse about 10 m in 10,000 years, a negligible distance. Sorption and
 10 filtration have beneficial but unquantified effects on performance. Hydrodynamic

11 chromatography may increase colloidal transport over dissolved transport by, at most, a factor of

12 two for theoretically perfect colloidal-transport conditions. In the WIPP, the expected increase is

12 much lower. Given the small or beneficial nature of these effects, they were not included in the

15 Inden lower. Given the small or beneficial nature of these effects, they were not included in the 14 CCA PA, the CCA PAVT, the CRA-2004 PA, or the CRA-2004 PABC calculations of

14 UCA PA, the UCA PAVI, the UKA-2004 PA, or the UKA-2004 PABU calcu 15 redionuclide transport in the repository

15 radionuclide transport in the repository.

# 16 SOTERM-5.2 Construction of the Source Term

- 17 Because there was no modeled mechanism in PA to differentiate dissolved from colloidal
- 18 species, the DOE combined them for transport within the Salado. To model transport within the
- 19 Culebra, however, this simplification was replaced by separating the mobilized actinides
- 20 delivered to the Culebra by Salado transport codes into five components (dissolved, humic,

- 1 microbial, mineral-fragment, and intrinsic colloids) to account for differences in their transport
- 2 behavior. This is important because transport within the repository occurs through, at most,
- 3 hundreds of meters of poorly defined waste undergoing decomposition, whereas transport
- 4 through the Culebra occurs over kilometers in a relatively homogeneous (compared to waste)
- 5 fractured dolomite.
- 6 The parameters required to construct the source term were as follows:
- 7 1. Solubilities for four oxidation states in Salado and Castile brines, the two brine end members.
- 8 2. Uncertainty distributions to be applied to the median solubilities for oxidation states III and
   9 IV.
- 10 3. A scheme for assigning sampled oxidation states ("low" or "high").
- Colloidal concentrations or proportionality constants for each actinide (Th, U, Np, Pu, and Am) and an associated oxidation state for each of four colloid types.
- 13 5. Caps on the actinide concentrations that may be applied to two types of colloids (microbial and humic).
- 15 6. Cm is assigned the source term calculated for Am.

16 Cm and Np are not explicitly transported in NUTS (see Section SOTERM-5.1.1) although they

17 are implicitly lumped with other modeled isotopes. They are, however, included in the PANEL

18 calculations for use with the DBR calculations in PA.

19 These parameters are combined into a single maximum concentration for each modeled actinide

20 in the PA calculations. The term "total mobilized concentration" is used for the combined

21 concentrations of dissolved and colloidal species. The combined concentrations are not

22 necessarily the actual concentrations, because the concentration may be lower as a result of

- 23 inventory limits. Both NUTS and PANEL assume that the actinide concentrations specified by
- the total mobilized concentrations are attained instantaneously as long as sufficient inventory is

available. When the inventory is insufficient, the actual mobilized concentration will be lowerand is said to be inventory limited. The calculation of the total mobilized concentration is

- 27 performed by PANEL for each of 100 sampled vectors in a replicate. A similar methodology to
- 27 performed by PANEL for each of 100 sampled vectors in a replicate. A similar methodology to 28 generate the combined maximum concentrations was also used for the CCA PA, the CCA
- 26 generate the combined maximum concentrations was also used for the CCA FA, in 29 PAVT the CRA-2004 PA and the CRA-2004 PARC
- 29 PAVT, the CRA-2004 PA, and the CRA-2004 PABC.
- 30 All of the source term parameters and their associated distributions are entered into the PA
- 31 parameter database. For each sampled parameter, the Latin Hypercube Sampling code uses the
- 32 distribution from the PA parameter database to create 100 sampled values. These values are
- 33 combined with the parameters that have constant values and stored in computational databases
- 34 for each of the 100 vectors (i.e., 100 realizations), which constitute one replicate. For each
- 35 realization, PANEL uses both the constant and sampled values for all of the source term
- parameters, and constructs the source term for NUTS and PANEL, as shown below. This
   process is repeated for scenarios using the Salado end-member total mobilized concentration an
- process is repeated for scenarios using the Salado end-member total mobilized concentration and for scenarios using the Castile and member total mobilized concentration
- 38 for scenarios using the Castile end-member total mobilized concentration.

1	Dissolved = Base Solubility $\times$ 10 <sup>Sampled from Solubility Distribution</sup>	(SOTERM.74)	
2 3 4	IF (Dissolved × Proportionality Constant < Humic Cap), THEN Humic = Dissolved × Proportionality Constant, ELSE Humic = Humic Cap	(SOTERM.75)	
5 6 7	IF (Total Mobile < Microbial Cap), THEN Microbial = Dissolved × Proportionality Constant, ELSE Microbial = Microbial Cap	(SOTERM.76)	
8	Mineral = Database Concentration (a constant value)	(SOTERM.77)	
9	Intrinsic = Database Concentration (a constant value)	(SOTERM.78)	
10	Total Mobile = Dissolved + Humic + Microbial + Mineral + Intrinsic	(SOTERM.79)	
11 12	For actinides with more than one oxidation state, the oxidation state is specified by the oxidation- state parameter		
13 14	IF (OXSTAT ≤ 0.5); THEN Lower Oxidation State, ELSE Higher Oxidation State	(SOTERM.80)	
15 16	where OXSTAT is the oxidation-state parameter sampled from a uniform distribution between 0 and 1.		
17 18 19 20 21 22 23 24	Similar solubility calculations are performed for Am, U, Th, and Np. The total mobilized concentration and mobile fractions for Cm are set equal to the values for Am. In addition, the PA groups radioisotopes with similar decay and transport properties for the NUTS and SECOTP2D (component radionuclide transport in fractures or granular acquifers) transport calculations, as explained in Section SOTERM-5.1.1. For example, the U solubility is decreased to account for the shared solubility with the low-activity <sup>238</sup> U, which is not explicitly modeled, enabling NUTS to properly represent the effect of the U isotopes on compliance using the single lumped isotope <sup>234</sup> U (the CRA-2004, Appendix PA, Section PA-4.3.3).		
25 26	PANEL also calculates the fraction of each actinide mobilized by the five different as follows:	nt mechanisms,	
27	Fraction dissolved = Dissolved/Total Mobilized Concentration (Conc.)	(SOTERM.81)	
28	Fraction on humics = Humic/Total Mobilized Conc.	(SOTERM.82)	
29	Fraction in/on microbes = Microbe/Total Mobilized Conc.	(SOTERM.83)	
30	Fraction on mineral fragments = Mineral/Total Mobilized Conc.	(SOTERM. 84)	
31	Fraction as intrinsic colloid = Intrinsic/Total Mobilized Conc.	(SOTERM.85)	

### **1** SOTERM-5.3 Example Calculation of Actinide Solubility

- 2 For example, for one realization in Salado brine, the sampled value for OXSTAT was 0.9, so Pu
- 3 would be present in the IV state. The sampled value of the solubility uncertainty distribution
- 4 was 1.8 for the IV state, which has a median brine solubility of  $5.64 \times 10^{-8}$  M. The humic
- 5 proportionality constant for the IV oxidation state in Salado brine is 6.3, the microbial
- 6 proportionality constant for Pu is 0.3, the humic cap is  $1.1 \times 10^{-5}$  M, the microbe cap for Pu is
- 7  $6.8 \times 10^{-5}$  M, the concentration of the actinide on mineral fragments is  $2.6 \times 10^{-8}$  M, and the Pu
- 8 intrinsic-colloid concentration is  $1 \times 10^{-9}$  M.
- 9 For this realization, the maximum dissolved concentration of Pu(IV) used by the PA would be

10 
$$C_{Pu} = (5.64 \times 10^{-8}) \times (10^{1.8}) = 3.6 \times 10^{-6} \text{ M.}$$
 (SOTERM.86)

- 11 (The calculations for this example have been rounded to two significant figures, although the PA
- 12 would not round the intermediate or final values.)  $C_{Pu}$  is the maximum dissolved concentration
- 13 of all combined isotopes of Pu.
- 14 The maximum humic-complexed Pu would be

15 
$$(3.6 \times 10^{-6} \text{ M})(6.3 \text{ mol adsorbed per mol}) = 2.3 \times 10^{-5} \text{ M}.$$
 (SOTERM.87)

- 16 This value, however, exceeds the cap for humic-mobilized Pu,  $1.1 \times 10^{-5}$  M. Therefore, in this
- 17 case, the cap would be used for the maximum humic-mobilized actinide concentration. Note that
- 18 the humic-mobilized concentration of Pu exceeds the maximum dissolved concentration of Pu,
- 19 which is usually the case.
- 20 The maximum microbial-mobilized Pu would be
- 21  $(3.6 \times 10^{-6} \text{ M})(0.3 \text{ mol bioaccumulated per mol}) = 1.1 \times 10^{-6} \text{ M}.$  (SOTERM.88)
- This value is less than the cap,  $6.8 \times 10^{-5}$  M, so the cap does not affect microbial-mobilized Pu for this realization.
- The total mobilized concentration of Pu(IV) for this realization would then be the sum of thedissolved and colloidal contributions (see Equation [SOTERM.79]):

26	Total Mobile = Dissolved + Humic + Microbial + Mineral + Intrinsic, (SOTERM.89)
27	$= 3.6 \times 10^{-6} + 1.1 \times 10^{-5} + 1.1 \times 10^{-6} + 2.6 \times 10^{-8} + 1.0 \times 10^{-9},$
28	$= 1.6 \times 10^{-5}$ M.

### 29 SOTERM-5.4 Calculated Dissolved, Colloidal, and Total Actinide Solubilities

30 The output of the PANEL calculations is a computational database containing the source term

- 31 and effective inventories. NUTS and PANEL both assume instantaneous dissolution and
- 32 colloidal mobilization up to the solubility limits when sufficient inventory is present, as
- 33 discussed in Appendix PA-2009, Section PA-4.3. Table SOTERM-25 shows the dissolved and

34

# Table SOTERM-25.Concentrations (M) of Dissolved, Colloidal, and Total Mobile<br/>Actinides Obtained Using Median Parameter Values for the CCA<br/>PAVT and CRA-2004 PABC<sup>a</sup>

Actinide Oxidation State and Brine	PAVT	CRA-2004 PABC
Pu(III), dissolved, Salado brine	$9.75 imes10^{-8}$	$3.61 \times 10^{-7}$
Pu(III), colloidal, Salado brine	$7.48  imes 10^{-8}$	$2.04 \times 10^{-7}$
Pu(III), total mobile, Salado brine	$1.72 \times 10^{-7}$	$5.64 \times 10^{-7}$
Pu(III), dissolved, Castile brine	$1.06  imes 10^{-8}$	$2.68 \times 10^{-7}$
Pu(III), colloidal, Castile brine	$4.46  imes 10^{-8}$	$4.75  imes 10^{-7}$
Pu(III), total mobile, Castile brine	$5.52  imes 10^{-8}$	$7.44  imes 10^{-7}$
Am(III), dissolved, Salado brine	$9.75 imes10^{-8}$	$3.61 \times 10^{-7}$
Am(III), colloidal, Salado brine	$3.96 \times 10^{-7}$	$1.39  imes 10^{-6}$
Am(III), total mobile, Salado brine	$4.93  imes 10^{-7}$	$1.75  imes 10^{-6}$
Am(III), dissolved, Castile brine	$1.06  imes 10^{-8}$	$2.68 \times 10^{-7}$
Am(III), colloidal, Castile brine	$7.78 imes10^{-8}$	$1.34  imes 10^{-6}$
Am(III), total mobile, Castile brine	$8.83 imes10^{-8}$	$1.61 \times 10^{-6}$
Th(IV), dissolved, Salado brine	$1.06  imes 10^{-8}$	$6.70 imes10^{-8}$
Th(IV), colloidal, Salado brine	$1.25 \times 10^{-7}$	$6.56  imes 10^{-7}$
Th(IV), total mobile, Salado brine	$1.36 \times 10^{-7}$	$7.23  imes 10^{-7}$
Th(IV), dissolved, Castile brine	$3.33\times10^{-8}$	$8.07 imes10^{-8}$
Th(IV), colloidal, Castile brine	$3.39 \times 10^{-7}$	$7.85  imes 10^{-7}$
Th(IV), total mobile, Castile brine	$3.73 \times 10^{-7}$	$8.65 \times 10^{-7}$
U(IV), dissolved, Salado brine	$1.06  imes 10^{-8}$	$6.70 imes10^{-8}$
U(IV), colloidal, Salado brine	$9.26  imes 10^{-8}$	$4.48  imes 10^{-7}$
U(IV), total mobile, Salado brine	$1.03 \times 10^{-7}$	$5.15  imes 10^{-7}$
U(IV), dissolved, Castile brine	$3.33  imes 10^{-8}$	$8.07 imes10^{-8}$
U(IV), colloidal, Castile brine	$2.36 \times 10^{-7}$	$5.35  imes 10^{-7}$
U(IV), total mobile, Castile brine	$2.69 \times 10^{-7}$	$6.15  imes 10^{-7}$
Pu(IV), dissolved, Salado brine	$1.06  imes 10^{-8}$	$6.70 imes10^{-8}$
Pu(IV), colloidal, Salado brine	$9.67  imes 10^{-8}$	$4.69 \times 10^{-7}$
Pu(IV), total mobile, Salado brine	$1.07 \times 10^{-7}$	$5.36  imes 10^{-7}$
Pu(IV), dissolved, Castile brine	$3.33 \times 10^{-8}$	$8.07 imes10^{-8}$
Pu(IV), colloidal, Castile brine	$2.47  imes 10^{-7}$	$5.60  imes 10^{-7}$
Pu(IV), total mobile, Castile brine	$2.80  imes 10^{-7}$	$6.40  imes 10^{-7}$
U(VI), dissolved, Salado brine	$7.07 imes10^{-6}$	$1.00  imes 10^{-3}$
U(VI), colloidal, Salado brine	$8.89 \times 10^{-7}$	$1.31 \times 10^{-5}$

<sup>a</sup> Values are calculated using data retrieved from the WIPP PA Database http://yardbirds.sandia.gov/pview/ and equations SOTERM.75 through SOTERM.79.

4

## Table SOTERM-25.Concentrations (M) of Dissolved, Colloidal, and Total Mobile<br/>Actinides Obtained Using Median Parameter Values for the CCA<br/>PAVT and CRA-2004 PABC<sup>a</sup> (Continued)

Actinide Oxidation State and Brine	PAVT	CRA-2004 PABC
U(VI), total mobile, Salado brine	$7.96  imes 10^{-6}$	$1.01 \times 10^{-3}$
U(VI), dissolved, Castile brine	$7.15 imes10^{-6}$	$1.00 \times 10^{-3}$
U(VI), colloidal, Castile brine	$3.69  imes 10^{-6}$	$1.31 \times 10^{-5}$
U(VI), total mobile, Castile brine	$1.08  imes 10^{-5}$	$1.01 \times 10^{-3}$

Values are calculated using data retrieved from the WIPP PA Database http://yardbirds.sandia.gov/pview/ and equations SOTERM.75 through SOTERM.79.

4

5 colloidal components of the source term and the total mobile actinide concentrations obtained

6 when median parameter values are used. The values from CRA-2004 PABC have been used as

7 the source term in the PA for CRA-2009.

1 2 3

### 1 SOTERM-6.0 References

- 2 Abdelouas, A., W. Lutze, W. Gong, E.H. Nuttall, B.A. Strietelmeier, and B.J. Travis. 2000.
- 3 "Biological Reduction of Uranium in Groundwater and Subsurface Soil." *The Science of the*4 *Total Environment*, vol. 250: 21.
- 5 Allard, B. 1982. "Solubilities of Actinides in Neutral or Basic Solutions." Actinides in
- 6 Perspective (pp. 553-80). N. Edelstein, ed. New York: Pergamon.
- 7 Altmaier, M., V. Metz, V. Neck, R. Muller, and T. Fanghänel. 2003. "Solid-Liquid Equilibria
- of Mg(OH)<sub>2</sub>(cr) and Mg<sub>2</sub>(OH)<sub>3</sub>Cl<sub>4</sub>H<sub>2</sub>O(cr) in the System Mg-Na-H-OH-Cl-H<sub>2</sub>O at 25°C." *Geochimica et Cosmochimica Acta*, vol. 67: 3595–3601.
- 10 Altmaier, M., V. Neck, and Th. Fanghänel. 2004. "Solubility and Colloid formation of Th(IV)
- 11 in concentrated NaCl and MgCl<sub>2</sub> Solutions." *Radiochimica Acta*, vol. 92: 537–43.
- 12 Altmaier, M., V. Neck, R. Müller, and Th. Fanghänel. 2005. "Solubility of ThO<sub>2</sub> xH<sub>2</sub>O(am) in
- 13 Carbonate Solution and the Formation of Ternary Th(IV) Hydroxide-carbonate Complexes."
- 14 *Radiochimica Acta*, vol. 93: 83–92.
- 15 Altmaier, M., V. Neck, M.A. Denecke, R. Yin, and Th. Fanghänel. 2006. "Solubility of ThO<sub>2</sub>
- $16 \cdot xH_2O(am)$  and the Formation of Ternary Th(IV) Hydroxide-Carbonate Complexes in NaHCO<sub>3</sub>-
- 17 Na<sub>2</sub>CO<sub>3</sub> Solutions Containing 0–4M NaCl." *Radiochimica Acta*, vol. 94: 495–500.
- 18 Altmaier, M., V. Neck, and Th. Fanghänel. 2007. *Solubility of Zr(IV), Th(IV) and Pu(IV)*
- 19 Hydrous Oxides in CaCl<sub>2</sub> Solutions and the Formation of Ternary Ca-M(IV)-OH Complexes.
- 20 Manuscript presented at Migration 2007 Conference. 26-31 August 2007. Munich: Germany.
- Asbury, S.M., S.P. Lamont, and S.B. Clark. 2001. "Plutonium Partitioning to Colloidal and
- 22 Particulate Matter in an Acidic, Sandy Sediment: Implications for Remediation Alternatives and
- 23 Plutonium Migration." *Environmental Science and Technology*, vol. 35: 2295–2300.
- 24 Babb, S.C., and C.F. Novak. 1995. Users Manual for FMT, Version 2.0. ERMS 228119.
- 25 Albuquerque: Sandia National Laboratories, WIPP Performance Assessment.
- 26 Babb, S.C., and C.F. Novak. 1997. User's Manual for FMT Version 2.3: A Computer Code
- 27 Employing the Pitzer Activity Coefficient Formalism for Calculating Thermodynamic
- 28 Equilibrium in Geochemical Systems to High Electrolyte Concentrations. ERMS 243037.
- 29 Albuquerque: Sandia National Laboratories, WIPP Performance Assessment.
- 30 Banaszak, J.E., D.T. Reed, and B.E. Rittmann. 1998. "Speciation-Dependent Toxicity of
- 31 Neptunium(V) Towards Chelatobacter heintzii." *Environmental Science and Technology*, vol.
- 32 32: 1085–91.
- 33 Banaszak, J.E., B.E. Rittmann, and D.T. Reed. 1998. Subsurface Interactions of Actinide
- 34 Species and Microorganisms: Implications for the Bioremediation of Actinide-Organic
- 35 *Mixtures*. ANL-98/26. Argonne, IL: Argonne National Laboratory.

- 1 Banaszak, J.E., S.M. Webb, B.E. Rittmann, J.-F. Gaillard, and D.T. Reed. 1999. "Fate of
- 2 Neptunium in Anaerobic, Methanogenic Microcosm." Scientific Basis for Nuclear Waste
- 3 *Management XXII*, vol. 556: 1141–49.
- 4 Barton, L.L., K. Choudhury, B.M. Thomson, K. Steenhoudt, and A.R. Groffman. 1996.
- 5 "Bacterial Reduction of Soluble Uranium: The First Step of In Situ Immobilization of Uranium."
- 6 *Radioactive Waste Management and Environmental Restoration*, vol. 20: 141–51.
- 7 Behrends, T., and P. Van Cappellen. 2005. Competition Between Enzymatic and Abiotic
- Reduction of Uranium(VI) under Iron Reducing Conditions. *Chemical Geology*, vol. 220: 315–
  27.
- 10 Bender, J., M.C. Duff, P. Phillips, and M. Hill. 2000. "Bioremediation and Bioreduction of
- 11 Dissolved U(VI) by Microbial Mat Consortium Supported on Silica Gel Particles."
- 12 Environmental Science and Technology, vol. 34: 3235–41.
- 13 Borkowski, M., J.-F. Lucchini, M.K. Richmann, and D.T. Reed. 2008. Actinide (III) Solubility
- *in WIPP Brine: Data Summary and Recommendations.* LCO-ACP-08, LANL\ACRSP Report.
- 15 Los Alamos, NM: Los Alamos National Laboratory.
- 16 Brendebach, B., M. Altmaier, J. Rothe, V. Neck, and M.A. Denecke. 2007. "EXAFS Study of
- 17 Aqueous Zr(IV) and Th(IV) Complexes in Alkaline  $CaCl_2$  Solutions:  $Ca_3[Zr(OH)_6]^{4+}$  and
- 18  $Ca_4[Th(OH)_8]^{4+}$ ." *Inorganic Chemistry*, vol. 46: 6804–10.
- 19 Brush, L.H. 1990. Test Plan for Laboratory and Modeling Studies of Repository and
- 20 *Radionuclide Chemistry for the Waste Isolation Pilot Plant*. SAND90-0266. ERMS 226015.
- 21 Albuquerque: Sandia National Laboratories.
- 22 Brush, L.H. 1995. Systems Prioritization Method—Iteration 2 Baseline Position Paper: Gas
- 23 *Generation in the Waste Isolation Pilot Plant* (March 17). ERMS 228740. Albuquerque:
- 24 Sandia National Laboratories.
- 25 Brush, L.H., 2005. Results of Calculations of Actinide Solubilities for the WIPP Performance
- 26 Assessment Baseline Calculations (May 18). ERMS 539800. Carlsbad, NM: Sandia National
- 27 Laboratories.
- 28 Brush, L. H., R.C. Moore, and N.A. Wall. 2001. *Response to EEG-77, Plutonium Chemistry*
- 29 under Conditions Relevant for WIPP Performance Assessment: Review of Experimental Results
- 30 and Recommendations for Future Work, by V. Oversby. ERMS 517373. Carlsbad, NM: Sandia
- 31 National Laboratories.
- 32 Brush, L.H., and Y. Xiong. 2003a. *Calculation of Actinide Solubilities for the WIPP*
- 33 Compliance Recertification Application, Rev. 1 (Revision 1). AP-098. ERMS 527714.
- 34 Carlsbad, NM: Sandia National Laboratories.
- 35 Brush, L.H., and Y. Xiong. 2003b. Calculation of Organic Ligand Concentrations for the WIPP
- 36 *Compliance Recertification Application*. ERMS 527567. Carlsbad, NM: Sandia National
- 37 Laboratories.

- 1 Brush, L.H., and Y. Xiong. 2003c. Calculation of Organic Ligand Concentrations for the WIPP
- 2 Compliance Recertification Application and for Evaluating Assumptions of Homogeneity in
- 3 WIPP PA. ERMS 531488. Carlsbad, NM: Sandia National Laboratories.
- 4 Brush, L.H., and Y. Xiong. 2005a. *Calculation of Organic-Ligand Concentrations for the*
- *WIPP Performance Assessment Baseline Calculations* (May 4). ERMS 539635. Carlsbad, NM:
  Sandia National Laboratories.
- 7 Brush, L.H., and Y. Xiong. 2005b. *Calculation of Actinide Solubilities for the WIPP*
- 8 Performance Assessment Baseline Calculations, Analysis AP-120, Rev. 0 (Rev. 0). AP-120.
- 9 ERMS 539255. Carlsbad, NM: Sandia National Laboratories.
- 10 Brush, L.H., and J. Garner. 2005. Letter to D. Kessel (Subject: Additional Justification for the
- 11 Insignificant Effect of Np on the Long-Term Performance of the WIPP). 21 February 2005.
- 12 ERMS 538533. U.S. Department of Energy, Sandia National Laboratories, Albuquerque, NM.
- 13 Brush, L.H., Y. Xiong, J.W. Garner, A. Ismail, and G.T. Roselle. 2006. Consumption of Carbon
- 14 Dioxide by Precipitation of Carbonate Minerals Resulting from Dissolution of Sulfate Minerals
- 15 in the Salado Formation in Response to Microbial Sulfate Reduction in the WIPP. ERMS
- 16 544785. Carlsbad, NM: Sandia National Laboratories.
- 17 Bundschuh, T., R. Knopp, R. Müller, J.I. Kim, V. Neck, and Th. Fanghänel. 2000. "Application
- 18 of LIBD to the Determination of the Solubility Product of Thorium(IV)-Colloids."
- 19 *Radiochimica Acta*, vol. 88: 625–629.
- 20 Büppelmann, K., S. Magirius, Ch. Lierse, and J.I. Kim. 1986. "Radiolytic Oxidation of Am (III)
- to Am (V) and Pu(IV) to Pu (VI) in Saline Solution." *Journal of Less- Common Metals*, vol.
- 22 122: 329–36.
- Büppelmann, K., J.I. Kim, and Ch. Lierse. 1988. "The Redox Behavior of Pu in Saline
  Solutions under Radiolysis Effects." *Radiochimica Acta*, vol. 44/45: 65–70.
- 25 Casas, I., J. De Pablo, J. Gimenez, M.E. Torrero, J. Bruno, E. Cera, R.J. Finch, and R.C. Ewing.
- 26 1998. "The Role of pe, pH, and Carbonate on the Solubility of UO2 and Uraninite under
- 27 Nominally Reducing Conditions." *Geochimica et Cosmochimica Acta*, vol. 62: 2223–31.
- Choppin, G.R. 1983. "Solution Chemistry of the Actinides," *Radiochimica Acta*, vol. 32: 43–
  53.
- Choppin, G.R. 1988. Letter to L.H. Brush. 29 December 1988. WIPP Central Files,
  Tallahassee, FL.
- 32 Choppin, G.R., and L.F. Rao. 1992. "Reduction of Neptunium(VI) by Organic Compounds."
- 33 Transuranium Elements: A Half Century (pp. 262–75). L.R. Morss and J. Fuger, eds.
- 34 Washington, DC: American Chemical Society.
- 35 Choppin, G.R. 1999. "Utility of Oxidation State Analogs in the Study of Plutonium Behavior."
- 36 *Radiochimica Acta*, vol. 85: 89–95.

- 1 Choppin, G.R., A.H. Bond, M. Borkowski, M.G. Bronikowski, J.G. Chen, S. Lis, J. Mizera, O.
- 2 Pokrovski, N.A. Wall, Y.X. Xia, and R.C. Moore. 1999. WIPP Actinide Source Term Test
- 3 *Program: Solubility Studies and Development of Modeling Parameters.* SAND 99-0943.
- 4 Albuquerque: Sandia National Laboratories.
- 5 Choppin, G.R., J. Liljenzin, and J.O. Rydberg. 2004. *Radiochemistry and Nuclear Chemistry*.
- 6 3<sup>rd</sup> ed. Woburn, MA: Butterworth-Heinenmann.
- Clark, D.L., D.E. Hobart, and M.P. Neu. 1995. "Actinide Carbonate Complexes and Their
  Importance in Actinide Environmental Chemistry." *Chemical Rev*iews, vol. 95: 25.
- 9 Clark, D.L., and C.D. Tait. 1996. Monthly reports under Sandia National Laboratories Contract 10 AP2274. Sandia WIPP Central File A: WBS 1.1.10.1.1. WPO 31106.
- Cleveland, J.M. 1979a. *The Chemistry of Plutonium*. La Grange Park, IL: American Nuclear
  Society.
- 13 Cotsworth, E. 2005. Letter to I. Triay (1 Enclosure). 4 March 2005. ERMS 538858. U.S.
- 14 Environmental Protection Agency, Office of Air and Radiation, Washington, DC.
- Cotton, F.A., and G. Wilkinson. 1988. *Advanced Inorganic Chemistry*. 5th ed. New York:Wiley.
- 17 Crawford, B.A., and C.D. Leigh. 2003. Estimate of Complexing Agents in TRU Waste for
- 18 the Compliance Recertification Application (August 28). ERMS 531107. Carlsbad, NM: Los
- 19 Alamos National Laboratory.
- Cui, D., and K. Spahiu. 2002. "The Reduction of U(VI) on Corroded Iron under Anoxic
  Conditions." *Radiochimica Acta*, vol. 90: 623–28.
- 22 Dai, M., J.M. Kelly, and K.O. Buesseler. 2002. "Sources and Migration of Plutonium in
- Groundwater at Savannah River Site." *Environmental Science and Technology*, vol 36: 3690–
  99.
- Dai, M., K.O. Buesseler, and S.M. Pike. 2005. "Plutonium in Groundwater at the 100K-Area of
  the U.S. DOE Hanford Site." *Journal of Contaminant Hydrology*, vol. 76: 167–89.
- 27 David, F., A.G. Maslennikov, and V.P. Peretrukhin. 1990. "Electrochemical Reduction of
- 28 Actinides ions in Aqueous solution: Application to Separations and Some Intermetallic
- 29 Compound Synthesis." Journal of Radioanalytical Nuclear Chemistry, vol. 143: 415–26.
- Degueldre, C., and A. Kline. 2007. "Study of Thorium Association and Surface Precipitation on
   Colloids." *Earth and Planetary Science Letters*, vol. 264: 104–13.
- 32 Deng, H., S. Johnson, Y. Xiong, G.T. Roselle, and M. Nemer. 2006. Analysis of Martin
- *Marietta MagChem 10 WTS-60 MgO*. ERMS 544712. Carlsbad, NM: Sandia National
- 34 Laboratories.

- 1 Diaz Arocas, P., and B. Grambow. 1998. "Solid-liquid Phase Equilibria of U(VI) in NaCl
- 2 Solutions." *Geochimica et Cosmochimica Acta*, vol. 62: 245–63.
- 3 Dodge, C.J., A.J. Francis, J.B. Gillow, G.P. Halada, C. Eng, and C.R. Clayton. 2002.
- 4 "Association of Uranium with Iron Oxides Typically Formed on Corroding Steel Surfaces."
- 5 Environmental Science and Technology, vol. 36: 3504–11.
- 6 Downes, P.S. 2003a. Memorandum to L.H. Brush. Subject: Spreadsheet Calculations of
- 7 Actinide Solubilities for the WIPP Compliance Recertification Application. 21 April 2003.
- 8 ERMS 528395. Carlsbad, NM: Sandia National Laboratories.
- 9 Downes, P.S. 2003b. Spreadsheet Calculations of Actinide Solubilities for the WIPP
- 10 *Compliance Recertification Application in Support of AP-098*, Calculation of Actinide
- 11 Solubilities for the WIPP Compliance Recertification Application, Analysis Plan AP-098,
- 12 Rev. 1. ERMS 530441. Carlsbad, NM: Sandia National Laboratories.
- 13 Draganic, I.G., and Z.D. Draganic. 1971. "Primary Products of Water Radiolysis: Oxidizing
- 14 Species-the Hydroxyl Radical and Hydrogen Peroxide." The Radiation Chemistry of Water (pp.
- 15 91–121). New York: Academic.
- 16 Drez, P.E. 1991. "Preliminary Nonradionuclide Inventory of CH-TRU Waste," *Preliminary*
- 17 Comparison with 40 CFR Part 191, Subpart B for the Waste Isolation Pilot Plant, December
- 18 1991. Volume 3: Reference Data (pp. A-43 through A-53). Eds. R.P. Rechard, A.C. Peterson,
- 19 J.D. Schreiber, H.J. Iuzzolino, M.S. Tierney, and J.S. Sandha. SAND91-0893/3. Albuquerque:
- 20 Sandia National Laboratories, WIPP Performance Assessment Division.
- 21 Ekberg, C., Y. Albinsson, M.J. Comarmond, and P.L. Brown. 2000. "Studies on the Behavior
- 22 of Thorium(IV)." Journal of Solution Chemistry, vol. 29, no. 1: 63-86.
- Eriksen, T.E., P. Ndamamba, D. Cui, J. Bruno, M. Caceci, and K. Spahiu. 1993. *SKB Technical Report 93-18*. Stockholm: Svensk Kärnbränsleforsorjning AB.
- 25 Ershov, B.G., M. Kelm, E. Janata, A.V. Gordeev, and E. Bohnert. 2002. "Radiation-Chemical
- 26 Effects in the Near-Field of a Final Disposal Site: Role of Bromine on the Radiolytic Processes
- 27 in NaCl-Solutions." Radiochimica Acta, vol. 90: 617.
- 28 Fanghänel, Th., V. Neck, and J.I. Kim. 1995. "Thermodynamics of Neptunium(V) in
- 29 Concentrated Salt Solutions: II. Ion Interaction (Pitzer) Parameters for Np(V) Hydrolysis
- 30 Species and Carbonate Complexes." *Radiochimica Acta*, vol. 69: 169–76.
- Fanghänel, Th., and I.J. Kim. 1998. "Spectoscopic Evaluation of Thermodynamics of Trivalent
  Actinides in Brines." *Journal of Alloys and Compounds*, vol. 271–273: 728–737.
- 33 Fanghänel, T., and V. Neck. 2002. "Aquatic Chemistry and Solubility Phenomena of Actinide
- 34 Oxides/hydroxides." *Pure Applied Chemistry*, vol. 74: 1895–1907.
- 35 Farrell, J., W.D. Bostick, R.J. Jarabeck, and J.N. Fiedor. 1999. "Uranium Removal from
- 36 Ground Water Using Zero Valent Iron Media." Ground Water, vol. 37: 618–24.

- 1 Felmy, A.R., D. Rai, J.AS. Schramke, and J.L. Ryan. 1989. "The Solubility of Plutonium
- Hydroxide in Dilute Solution and in High-Ionic Strength Chloride Brines." *Radiochimica Acta*,
   vol 48: 29–35
- 3 vol. 48: 29–35.
- 4 Felmy, A.R., D. Rai, and R.W. Fulton. 1990. "The Solubility of AmOHCO<sub>3</sub>(cr) and the
- 5 Aqueous Thermodynamics of the System  $Na^+-Am^{3+}-HCO_3^--CO_3^{2-}-OH^-H_2O$ ." *Radiochim. Acta*, vol. 50: 193–204.
- 7 Felmy, A.R., M.J. Mason, and D. Rai, 1991. "The Solubility of Hydrous Thorium(IV) Oxide in
- 8 Chloride Media: Development of an Aqueous Ion-Interaction Model." *Radiochimica Acta*, vol.
- 9 55: 177–85.
- 10 Felmy, A.R., D. Rai, S.M. Sterner, M.J. Mason, N.J. Hess, and S.D. Conradson. 1996.
- 11 Thermodynamic Models for Highly Charged Aqueous Species: The Solubility of Th(IV) Hydrous
- 12 Oxide in Concentrated NaHCO<sub>3</sub> and Na<sub>2</sub>CO<sub>3</sub> Solutions (August 14). ERMS 240226. Carlsbad,
- 13 NM: Sandia National Laboratories.
- 14 Fiedor, J.N., W.D. Bostick, R.J. Jarabek, and J. Farrell. 1998. "Understanding the Mechanism
- 15 of Uranium Removal from Groundwater by Zero-Valent Iron Using X-Ray Photoelectron
- 16 Spectroscopy." *Environmental Science and Technology*, vol. 32: 1466–73.
- Francis, A.J. 1990. "Microbial Dissolution and Stabilization of Toxic Metals and Radionuclides
  in Mixed Wastes." *Experentia*, vol. 46: 840–51.
- Francis, A.J. 1998. "Biotransformation of Uranium and Other Actinides in Radioactive
  Wastes." *Journal of Alloys and Compounds*, vol. 271–273: 78–84.
- 21 Francis, A.J., and J.B. Gillow. 1994. Effects of Microbial Processes on Gas Generation Under
- 22 Expected Waste Isolation Pilot Plant Repository Conditions. Progress Report through 1992.
- 23 SAND93-7036. WPO 26555. Albuquerque: Sandia National Laboratories.
- 24 Francis, A.J., C.J. Dodge, J.B. Gillow, and H.W. Papenguth. 2000. "Biotransformation of
- 25 Uranium Compounds in High Ionic Strength Brine by a Halophilic Bacterium under Denitrifying
- 26 Conditions." *Environmental Science and Technology*, vol. 34: 2311.
- 27 Francis, A.J., C.J. Dodge, and J. B. Gillow. 2008. "Reductive Dissolution of Pu(IV) by
- Costridium sp. under Anaerobic Conditions." *Environmental Science and Technology.*, vol. 42:
  2355–60.
- 30 Fredrickson, J.K., J.M. Zachara, D.W. Kennedy, M.C. Duff, Y.A. Gorby, S.W. Li, and K.M.
- 31 Krupka. 2000. "Reduction of U(VI) in Goethite ( $\alpha$ -FeOOH) Suspensions by a Dissimilatory
- 32 Metal-Reducing Bacteria." *Geochimica et. Cosmochimica Acta*, vol. 64: 3085–98.
- 33 Garner, J.W. 1996. *Radioisotopes to be Used in the 1996 CCA Calculations*. ERMS 540572.
- 34 Carlsbad, NM: Sandia National Laboratories.

- 1 Garner, J., and C. Leigh. 2005. *Analysis Package for PANEL: CRA-2004 Performance*
- 2 Assessment Baseline Calculation (Revision 0). ERMS 540572 Albuquerque: Sandia National
- 3 Laboratories.
- 4 Gayer, K.H., and H. Leider. 1957. "The Solubility of Uranium (IV) Hydroxide in Solutions of
- Sodium Hydroxide and Perchloric Acid at 25°C." *Canadian Journal of Chemistry*, vol. 35: 5–
  7.
- 7 Giambalvo, E.R. 2002a. Memorandum to L.H. Brush (Subject: Recommended Parameter
- 8 Values for Modeling An(III) Solubility in WIPP Brines). 25 July 2002. ERMS 522982. U.S.
- 9 Department of Energy, Sandia National Laboratories, Carlsbad, NM.
- 10 Giambalvo, E.R. 2002b. Memorandum to L.H. Brush (Subject: Recommended Parameter
- Values for Modeling Organic Ligands in WIPP Brines). 25 July 2002. ERMS 522981. U.S.
   Department of Energy, Sandia National Laboratories, Carlsbad, NM.
- 13 Giambalvo, E.R. 2002c. Memorandum to L.H. Brush (Subject: Recommended Parameter
- Values for Modeling An(IV) Solubility in WIPP Brines). 26 July 2002. ERMS 522986. U.S.
- 15 Department of Energy, Sandia National Laboratories, Carlsbad, NM.
- 16 Giambalvo, E.R. 2002d. Memorandum to L.H. Brush (Subject: Recommended Parameter
- 17 Values for Modeling An(V) Solubility in WIPP Brines). 26 July 2002. ERMS 522990. U.S.
- 18 Department of Energy, Sandia National Laboratories, Carlsbad, NM.
- 19 Giambalvo, E.R. 2002e. Memorandum to L.H. Brush. (Subject: Recommended  $\mu^0/RT$  Values
- 20 for Modeling the Solubility of Oxalate Solids in WIPP Brines). 31 July 2002. ERMS 523057.
- 21 U.S. Department of Energy, Sandia National Laboratories, Carlsbad, NM.
- 22 Giambalvo, E.R., 2003. Memorandum to L.H. Brush (Subject: Release of FMT Database
- 23 FMT\_021120.CHEMDAT). 10 March 2003. ERMS 526372. U.S. Department of Energy,
- 24 Sandia National Laboratories, Carlsbad, NM.
- 25 Gillow, J.B., M. Dunn, A.J. Francis, D. A. Lucero, and H.W. Papenguth. 2000. "The Potential
- 26 of Subterranean Microbes in Facilitating Actinide Migration at the Grimsel Test Site and Waste
- 27 Isolation Pilot Plant." *Radiochimica Acta*, vol. 88: 769–74.
- 28 Grambow, B., E. Smailos, H. Geckeis, R. Muller, and H. Hentschel. 1996. "Sorption and
- 29 Reduction of Uranium (VI) on Iron Corrosion Products under Reducing Saline Conditions."
- 30 *Radiochimica Acta*, vol. 74: 149–54.
- 31 Grenthe, I., D. Ferri, F. Salvatore, and G. Riccio. 1984. "Studies on Metal Carbonate Equilibria.
- 32 Part 10. A Solubility Study of the Complex Formation in the Uranium (VI)-Water-Carbon
- 33 Dioxide (g) System at 25°C" *Journal of Chemical Society*, Dalton Trans.: 2439–43.
- Gu, B., L. Liang, M.J. Dickey, X. Yin, and S. Dai. 1998. "Reductive Precipitation of Uranium
- 35 (VI) by Zero-Valent Iron." *Environmental Science and Technology*, vol. 32: 3366–73.

- 1 Guillaumont, R., T. Fanghänel, J. Fuger, I. Grenthe, V. Neck, D.A. Palmer, and M.H. Rand.
- 2 2003. "Update on the Chemical Thermodynamics of Uranium, Neptunium, Plutonium,
- 3 Americium and Technetium." F.I. Mompean, M. Illemassene, C. Domenech-Orti, and K. Ben
- 4 Said, eds. Chemical Thermodynamics. Vol. 5. Amsterdam: Elsevier.
- 5 Harvie, C.E., N. Møller, and J.H. Weare. 1984. "The Prediction of Mineral Solubilities in
- Natural Waters, The Na-K-Mg-Ca-H-Cl-SO<sub>4</sub>-OH-HCO<sub>3</sub>-CO<sub>2</sub>-H<sub>2</sub>O System to High Ionic 6
- 7 Strengths at 25°C." Geochimica et Cosmochimica Acta, vol. 48: 723–51.
- 8 Haschke, J.M., and T.E. Ricketts. 1995. Plutonium Dioxide Storage: Conditions for Preparing
- 9 and Handling. LA-12999. Los Alamos, NM: Los Alamos National Laboratory.
- 10 Haschke, J.M., T.H. Allen, and L.A. Morales. 2000. "Reaction of Plutonium Dioxide with
- 11 Water: Formation and Properties of PuO<sub>2+x</sub>." *Science*, vol. 287: 285–87.
- 12 Hobart, D.E., K. Samhoun, and J. R. Peterson. 1982. "Spectroelectrochemical Studies of the
- 13 Actinides: Stabilization of Americium (IV) in Aqueous Carbonate Solution." Radiochimica
- 14 Acta, vol. 31: 139–45.
- 15 Hobart, D.E., 1990. "Actinides in the Environment." Proceedings of the Robert A. Welch
- Foundation Conference on Chemical Research, No. XXXIV: 50 Years With Transuranium 16 17
- Elements (pp. 378–436). Houston, TX: Robert A. Welch Foundation.
- 18 Hobart, D.E., and R.C. Moore. 1996. Analysis of Uranium (VI) Solubility Data for WIPP
- 19 Performance Assessment. (May 28, 1996). AP-028. Unpublished report. Albuquerque: Sandia
- 20 National Laboratories.
- 21 Huang, F.Y C., P.V. Brady, E.R. Lindgren, and P. Guerra. 1998. "Biodegradation of Uranium-
- 22 Citrate Complexes: Implications for Extraction of Uranium from Soils." Environmental Science
- 23 and Technology, vol. 32: 379.
- 24 Icopini, G.A., J. Boukhalfa, and M.P. Neu. 2007. "Biological Reduction of Np(V) and Np(V) 25 Citrate by Metal-Reducing Bacteria." Environmental, Science, & Technology, vol. 41: 2764-69.
- Ionova, G., C. Madic, and R. Guillamount. 1998. "About the Existence of Th(III) in Aqueous 26 27 Solution." Polyhedron, vol. 17: 1991–95.
- 28 Itagaki, H., S. Nakayama, S. Tanaka, and M. Yamawaki. 1992. "Effect of Ionic Strength on the 29 Solubility of Neptunium(V) Hydroxide." Radiochimica Acta, vol. 58/59: 61-66.
- 30 Johnson, G.L., and L.M. Toth. 1978. Plutonium(IV) and Thorium(IV) Hydrous Polymer
- Chemistry. ORNL/TM-6365. Oak Ridge, TN: Oak Ridge National Laboratory, Chemistry 31 32 Division.
- Katz, J.J., G.T. Seaborg, and L.R. Morss. 1986. The Chemistry of the Actinide Elements. 2<sup>nd</sup> 33
- 34 ed. New York: Chapman and Hall.

- Keller, C. 1971. *The Chemistry of Transuranium Elements*. Weinheim, Germany: Verlag
   Chemie.
- 3 Kelm, M., I. Pashalidis, and J.I. Kim. 1999. "Spectroscopic Investigation on the Formation of
- 4 Hypochlorite by Alpha Radiolysis in Concentrated NaCl Solutions." *Applied Radiation and*
- 5 *Isotopes*, vol. 51: 637–42.
- 6 Kersting, A.B., D.W. Efurd, D.L. Finnegan, D.J. Rokop, D.K. Smith, and J.L. Thompson. 1999.
- 7 "Migration of Plutonium in Grand Water at the Nevada Test Site." *Nature*, vol. 397: 56–59.
- 8 Khasanova, A.B., N.S. Shcherbina, S.N. Kalmykov, Yu.A. Teterin, and A.P. Novikov. 2007.
- 9 "Sorption of Np(V), Pu(V), and Pu(VI) on Colloids of Fe(III) Oxides and Hydrous Oxides and
  10 MnO<sub>2</sub>." *Radiochemistry*, vol. 49: 419–25.
- 11 Kim, J.I., M. Bernkopf, Ch. Lierse, and F. Koppold. 1984. "Hydrolysis Reactions of Am(III)
- 12 and Pu(VI) Ions in Near-Neutral Solutions." *Geochemical Behavior of Disposed Radioactive*
- Waste (pp. 115–34). G.S. Barney, J.D. Navratill, and W.W. Schultz, eds. ACS Symposium
- 14 Series No. 246. Washington, DC: American Chemical Society.
- 15 Kim, J.I., Ch. Apostolidis, G. Buckau, K. Buppelmann, B. Kanellakopulos, Ch. Lierse, S.
- 16 Magirius, R. Stumpe, I. Hedler, Ch. Rahner, and W. Stoewer. 1985. Chemisches Verhalten von
- 17 Np, Pu und Am in verschiedenen konzentrierten Salzloesunger = Chemical Behaviour of Np, Pu,
- 18 and Am in Various Brine Solutions. RCM 01085. Munich, Germany: Institut für Radiochemie
- 19 der Technische Universitaet Muenchen. (Available from National Technical Information
- 20 Service, 555 Port Royal Road, Springfield, VA 22161, 703/487-4650 as DE857 2334.)

Kim, J.I. 1991. "Actinide Colloid Generation in Groundwater." *Radiochimica Acta*, vol. 52/53:
71–81.

- 23 Kim, W.H., K.C. Choi, K.K. Park, and T.Y. Eom. 1994. "Effects of Hypochlorite Ion on the
- 24 Solubility of Amorphous Schoepite at 25°C in Neutral to Alkaline Aqueous Solutions."
- 25 *Radiochimica Acta*, vol. 66/67: 45–49.
- 26 Klapötke, T.M., and A. Schulz. 1997. "The First Observation of a Th<sup>3+</sup> ion in Aqueous
- 27 Solution." Polyhedron, vol. 16: 989–91.
- 28 Korpusov, G.V., E.N. Patrusheva, and M.S. Dolidze. 1975. "The Study of Extraction Systems
- 29 and the Method of Separation of Trivalent Transuranium Elements Cm, Bk, and Cf." *Soviet*
- 30 *Radiochemistry*, vol. 17: 230–36.
- 31 Kramer-Schnabel, U., H. Bischoff, R.H. Xi, and G. Marx. 1992. "Solubility Products and
- 32 Complex Formation Equilibria in the Systems Uranyl Hydroxide and Uranyl Carbonate at 25°C
- 33 and I=0.1M." *Radiochimica Acta*, vol. 56: 183–88.
- 34 Langmuir, D., and J.S. Herman. 1980. "Mobility of Thorium in Natural Waters at Low
- 35 Temperatures." Geochimica et. Cosmochimica Acta, vol. 44: 1753–66.

- 1 Larson, K.L. 1996. Memorandum to R. V. Bynum. Subject: Brine Waste Contact Volumes for
- 2 Scoping Analysis of Organic Ligand Concentration. 13 March 1996. ERMS 236044.
- LaVerne, J.A., and L. Tandon. 2002. "H<sub>2</sub> Production in the Radiolysis of Water on CeO<sub>2</sub> and ZrO<sub>2</sub>." *Journal of Physical Chemistry B*, vol. 106: 380–86.
- 5 Leigh, C., J. Trone, and B. Fox. 2005. TRU Waste Inventory for the 2004 Compliance
- 6 Recertification Application Performance Assessment Baseline Calculation (Revision 0). ERMS
- 7 541118. Carlsbad, NM: Sandia National Laboratories.
- 8 Leigh, C., J. Kanney, L. Brush, J. Garner, R. Kirkes, T. Lowry, M. Nemer, J. Stein, E. Vugrin, S.
- 9 Wagner, and T. Kirchner. 2005. 2004 Compliance Recertification Application Performance
- 10 Assessment Baseline Calculation (Revision 0). ERMS 541521. Carlsbad, NM: Sandia National
- 11 Laboratories.
- 12 Lemire, R.J., J. Fuger, H. Nitsche, P. Potter, M.H. Rand, J. Rydberg, K. Spahiu, J.C. Sullivan,
- W.J. Ullman, P. Vitorge, and H. Wanner. 2001. *Chemical Thermodynamics of Neptunium and Plutonium*. Amsterdam: Elsevier.
- 15 Lieser, K.H., R. Hill, U. Mühlenweg, R.N. Singh, T. Shu-De, and Th. Steinkopff. 1991.
- "Actinides in the Environment." *Journal of Radioanalytical and Nuclear Chemistry*, vol. 147:
  117–31.
- 18 Lin, M.R., P. Paviet-Hartmann, Y. Xu, and W.H. Runde. 1998. "Uranyl Compounds in NaCl
- 19 Solutions: Structure, Solubility and Thermodynamics." 216<sup>th</sup> ACS National Meeting: Preprints
- 20 of Extended Abstracts, vol. 38: 208. Abstract for the National Meeting of the American
- 21 Chemical Society, Division of Environmental Chemistry, Boston: 23-27 August.
- 22 Lloyd, J.R., P. Yong, and L.E. Macaskie. 2000. "Biological Reduction and Removal of Np(V)
- by Two Microorganisms." *Environmental Science and Technology*, vol. 34: 1297–1301.
- 24 LoPresti, V., S.D. Conradson, and D.L. Clark. 2007. "XANES Identification of Plutonium
- 25 Speciation in RFETSI Samples." Journal of Alloys and Compounds, vol. 444–445: 540–43.
- Lovley, D.R., E.J.P. Phillips, Y.A. Gorbi, and E.R. Landa. 1991. "Microbial Reduction of Uranium." *Nature*, vol. 350: 413.
- Lovley, D.R., E.E. Roden, E.J.P. Phillips, and J.C. Woodward. 1993. "Enzymatic Iron and
- 29 Uranium Reduction by Sulfate-Reducing Bacteria." *Marine Geology*, vol. 113: 41.
- 30 Lucchini, J.-F., M. Borkowski, M.K. Richmann, S. Ballard, and D.T. Reed. 2007. "Solubility of
- 31  $Nd^{3+}$  and  $UO_2^{2+}$  in WIPP Brine as Oxidation-State Invariant Analogs for Plutonium." *Journal of*
- 32 Alloys and Compounds, vol. 444/445: 506–11.
- 33 Lucchini, J.-F., H. Khaing, M. Borkowski, M.K. Richmann, and D.T. Reed. 2009. Actinide (VI)
- 34 Solubility in Carbonate-free WIPP Brine: Data Summary and Recommendations. LCO-ACP-10,
- 35 LANL\ACRSP Report. Los Alamos: Los Alamos National Laboratory.

- 1 Magirus, S., W.T. Carnall, and J.I. Kim. 1985. "Radiolytic Oxidation of Am(III) to Am(V) in
- 2 NaCl Solution." *Radiochimical Acta*, vol. 38: 29–32.
- Marinot, L., and J. Fuger. 1985. "The Actinides." *Standard Potentials in Aqueous Solution* (pp. 631–674).
  A.J. Bard, R. Parsons, and J. Jordan, eds. New York: Dekker.
- 5 Meinrath, G., and J.I. Kim. 1991. "The Carbonate Complexation of the Am(III) Ion."
- 6 *Radiochimica Acta*, vol. 52/53: 29–34.
- Meinrath, G., and T. Kimura. 1993. "Carbonate Complexation of the Uranyl (VI) Ion." *Journal of Alloys and Compounds*, vol. 202: 89–93.
- 9 Meyer, D., S. Fouchard, E. Simoni, and C. DenAuwer. 2002. "Selective Dissolution of Am in
- Basic Media in the Presence of Ferricyanide Ions: a Mechanistic and Structural Study on Am(V)
   and Am(VI) Compounds." *Radiochimica Acta*, vol. 90: 253–58.
- 12 Molecke, M.A. 1983. A Comparison of Brines Relevant to Nuclear Waste Experimentation.
- 13 SAND83-0516. Albuquerque: Sandia National Laboratories.
- 14 Moriyama, H., T. Sasaki, T. Kobayashi, and I. Takagi. 2005. "Systemics of Hydrolysis
- Constants of Tetravalent Actinide Ions." *Journal of Nuclear Science and Technology*, vol. 42-7:
  626–35.
- Morss, L.R., N. Edelstein, and J. Fuger, 2006. *The Chemistry of the Actinide and Transactinide Elements.* 3<sup>rd</sup> ed. New York: Springer.
- 19 Moulin, C., B. Amekraza, S. Hubert, and V. Moulin. 2001. "Study of Thorium Hydrolysis
- Species by Electrospray-Ionization Mass Spectrometry." *Analytica Chimica Acta*, vol. 441:
   269–79.
- 22 Munson, D.E., R.L. Jones, D.L. Hoag, and J.R. Ball. 1987. Heated Axisymmetric Pillar Test
- 23 (Room H): In Situ Data Report (February 1985–April 1987); Waste Isolation Pilot Plant
- 24 (WIPP) Thermal/Structural Interactions Program. SAND87-2488. Albuquerque: Sandia
- 25 National Laboratories.
- 26 Nakata, K., S. Nagasaki, S. Tanaka, Y. Sakamoto, T. Tanaka, and H. Ogawa. 2004. "Reduction
- Rate of Neptunium(V) in Heterogeneous Solution with Magnetite." *Radiochimica Acta*, vol. 92:
  145–49.
- Neck, V., J.I. Kim, and B. Kanellakopulos. 1992. "Solubility and Hydrolysis Behavior of Neptunium (V)." *Radiochimica Acta*, vol. 56:, 25–30.
- 31 Neck, V., W. Runde, and J.I. Kim. 1995. "Solid-Liquid Equilibria of Np(V) in Carbonate
- Solutions at Different Ionic Strengths: II." *Journal of Alloys and Compounds*, vol. 225: 295–33 302.
- 34 Neck, V., and J.I. Kim. 2001. "Solubility and Hydrolysis of Tetravalent Actinides."
- 35 *Radiochimica Acta*, vol. 89: 1–16.

- 1 Neck, V., R. Müller., M. Bouby, M. Altmaier, J. Rothe, M.A. Denecke, and J.I. Kim. 2002.
- 2 "Solubility of Amorphous Th(IV) Hydroxide: Application of LIBD to Determine the Solubility
- 3 Product and EXAFS for Aqueous Speciation." *Radiochimica Acta*, vol. 90: 485–94.

4 Neck, V., M. Altmaier, R. Müller, A. Bauer, Th. Fanghänel, and J.I. Kim. 2003. "Solubility of
5 Crystalline Thorium Dioxide." *Radiochimica Acta*, vol. 91: 253–62.

- 6 Neck, V., M. Altmaier, and Th. Fanghänel. 2006. "Ion Interaction (SIT) Coefficients for the
- 7 Th<sup>4+</sup> Ion and Trace Activity Coefficients in NaClO<sub>4</sub>, NaNO<sub>3</sub> and NaCl Solution Determined by
- 8 Solvent Extraction with TBP." *Radiochimica Acta*, vol. 94: 501–07.
- 9 Nemer, M.B., and J.S. Stein. 2005. *Analysis Package for BRAGFLO: 2004 Compliance*
- 10 Recertification Application Performance Assessment Baseline Calculation. ERMS 540527.
- 11 Carlsbad, NM: Sandia National Laboratories.
- 12 Nemer, M.B., J.S. Stein, and W.P. Zelinski. 2005. Analysis Report of BRAGFLO Preliminary
- 13 Modeling Results with New Gas Generation Rates Based on Recent Experimental Results.
- 14 ERMS 539437. Carlsbad, NM: Sandia National Laboratories.
- 15 Neretnieks, I. 1982. The Movement of a Redox Front Downstream From a Repository for
- 16 *Nuclear Waste*. KBS Report TR 82-16. Stockholm: Svensk Kärnbränsleforsorjning AB.
- 17 Neu, M.P., C.E. Ruggiero, and A.J. Francis. 2002. "Bioinorganic Chemistry of Plutonium and
- 18 Interactions of Plutonium with Microorganisms in Plants." Advances in Plutonium Chemistry
- 19 (pp. 1967-2000). La Grange Park, IL: American Nuclear Society.
- 20 National Institute of Standards and Technology (NIST). 2004. "Critical Stability Constants."
- 21 Standard Reference Database 46 (Version 8.0).
- 22 Nitsche, H., K. Roberts, R.C. Gatti, T. Prussin, K. Becraft, S.C. Leung, S.A. Carpenter, and C.F.
- 23 Novak. 1992. Plutonium Solubility and Speciation Studies in a Simulant of Air Intake Shaft
- 24 Water from the Culebra Dolomite at the Waste Isolation Pilot Plant. SAND92-0659. WPO
- 25 23480. Albuquerque: Sandia National Laboratories.
- 26 Nitsche, H., K. Roberts, R. Xi, T. Prussin, K. Becraft, I. Al Mahamid, H.B. Silber, S.A.
- 27 Carpenter, R.C. Gatti, and C.F. Novak. 1994. "Long-Term Plutonium Solubility and Speciation
- 28 Studies in a Synthetic Brine." *Radiochimica Acta*, vol. 66/67: 3.
- 29 Nitsche, H., K. Roberts, K. Becraft, T. Prussin, D. Keeney, S. Carpenter, and D. Hobart. 1995.
- 30 Solubility and Speciation Results from Over- and Under-saturation Experiments on Neptunium,
- 31 Plutonium and Americium in water from Yucca Mountain Region Well UE-25p#1. Report LA-
- 32 13017-MS. Los Alamos, NM: Los Alamos National Laboratory.
- 33 Novak, C.F. 1995. The WIPP Actinide Source Term: Test Plan for the Conceptual Model and
- 34 the Dissolved Concentration Submodel. SAND95-1985. WPO 27860. Albuquerque: Sandia
- 35 National Laboratories.

- 1 Novak, C.F., R.C. Moore, and R.V. Bynum. 1996. "Prediction of Dissolved Actinide
- 2 Concentrations in Concentrated Electrolyte Solutions: A Conceptual Model and Model Results
- 3 for the Waste Isolation Pilot Plant (WIPP)." *Proceedings of the International Conference on*
- 4 Deep Geological Disposal of Radioactive Waste. Winnipeg, Manitoba, 16–19 September 1996.
- 5 Novak, C.F., and R.C. Moore. 1996. Sandia National Laboratories Technical Memo. Subject:
- 6 Estimates of Dissolved Concentrations for III, IV, V, and VI Actinides in Salado and Castile
- 7 Brine Under Anticipated Repository Conditions. 28 March 1996. WIPP Central File A: WBS
- 8 1.2.0.7.1; WBS 1.1.10.1.1: WPO 36207.
- 9 Novikov, A.P., S.N. Kalmykov, S. Utsunomiya, C. Ewing, F. Horreard, A. Merkulov, S.E. Clark,
- 10 V.V. Tkachev, and B.F. Myasoedov. 2006. "Colloid Transport of Plutonium in the Far-Field of
- 11 the Mayak Production Association, Russia." *Science*, vol. 314: 638–41.
- 12 O'Loughlin, E.J., S.D. Kelly, R.E. Cook, R. Csencsits, and K.M. Kemner. 2003. "Reduction of
- 13 Uranium (VI) by Mixed Iron (II)/ Iron (III) Hydroxide (Green Rust): Formation of UO<sub>2</sub>
- 14 Nanoparticles." *Environmental Science and Technology*, vol. 37: 721–27.
- Okajima, S., and D.T. Reed. 1993. "Initial Hydrolysis of Pu(VI)." *Radiochimica Acta*, vol. 60:
  173–84.
- 17 Okamoto, Y., Y. Mochizuki, and S. Tsushim. 2003. "Theoretical Study of Hydrolysis Reactions
- 18 of Tetravalent Thorium Ion." *Chemical Physics Letters*, vol. 373: 213–17.
- Orlandini, J.A., W.R. Penrose, and D.M. Nelson. 1986. "Pu(V) as the Stable form of Oxidized
  Plutonium in Natural Waters." *Marine Chemistry*, vol. 18: 49–57.
- 21 Östhols, E., J. Bruno, and I. Grenthe. 1994. "On the Influence of Carbonate on Mineral
- Dissolution: III: The Solubility of Microcrystalline ThO<sub>2</sub> in CO<sub>2</sub>-H<sub>2</sub>O Media." *Geochimica et. Cosmochimica Acta*, vol. 58: 613–623.
- 24 Oversby, V.M. 2000. Plutonium Chemistry under Conditions Relevant for WIPP Performance
- 25 Assessment: Review of Experimental Results and Recommendations for Future Work
- 26 (September). EEG-77. Albuquerque, NM: Environmental Evaluation Group.
- 27 Papenguth, H.W., and Y.K. Behl. 1996. Test Plan for Evaluation of Colloid-Facilitated
- 28 Actinide Transport at the Waste Isolation Pilot Plant (16 January). TP 96-01. ERMS 417319.
- 29 Carlsbad, NM: Sandia National Laboratories.
- 30 Papenguth, H.W. 1996a. Letter to Christine T. Stockman (Subject: Parameter Record Package
- 31 for Colloidal Actinide Source Term Parameters, Attachment A: Rationale for Definition of
- 32 Parameter Values for Microbes). 7 May 1996. ERMS 235856. U.S. Department of Energy,
- 33 Sandia National Laboratories, Carlsbad, NM.
- 34 Papenguth, H.W. 1996b. Letter to Christine T. Stockman (Subject: Parameter Record Package
- 35 for Colloidal Actinide Source Term Parameters, Attachment A: Rationale for Definition of
- 36 Parameter Values for Humic Substances). 7 May 1996. ERMS 235855. U.S. Department of
- 37 Energy, Sandia National Laboratories, Carlsbad, NM.

- 1 Papenguth, H.W. 1996c. Letter to Christine T. Stockman (Subject: Parameter Record Package
- 2 for Colloidal Actinide Source Term Parameters, Attachment A: Rationale for Definition of
- 3 Parameter Values for Mineral Fragment Type Colloids). 7 May 1996. ERMS 235850. U.S.
- 4 Department of Energy, Sandia National Laboratories, Carlsbad, NM.
- 5 Pashalidis, I., J.I. Kim, Ch. Lierse, and J. Sullivan. 1993. "The Chemistry of Pu in Concentrated
- Aqueous NaCl Solution: Effects of Alpha Self-Radiolysis and the Interaction Between 6
- 7 Hypochlorite and Dioxoplutonium (VI)." Radiochimica Acta, vol. 60: 99.
- 8 Pazukhin, E.M., and S.M. Kochergin. 1989. "Stability Constants of Hydrolyzed Forms of
- 9 Americium(III) and Solubility Product of its Hydroxide." Soviet Radiochemistry vol. 31: 430-36.
- 10
- 11 Peper, S.M., L.F. Brodnax, S.E. Field, R.A. Zehnder, and S.N. Valdez, and W.H. Runde. 2004.
- 12 "Kinetic Study of the Oxidative Dissolution of UO<sub>2</sub> in Aqueous Carbonate Media." Industrial
- 13 Engineering Chemical Research, vol. 43: 8188–93.
- 14 Popielak, R.S., R.L. Beauheim, S.R. Black, W.E. Coons, C.T. Ellingson, and R.L. Olsen. 1983.
- Brine Reservoirs in the Castile Formation, Waste Isolation Pilot Plant Project, Southeastern 15
- 16 *New Mexico*. TME 3153. Carlsbad, NM: U.S. Department of Energy.
- 17 Powers, D.W., S.J. Lambert, S.E. Shaffer, I.R. Hill, and W.D. Weart, eds. 1978. Geological
- 18 Characterization Report, Waste Isolation Pilot Plant (WIPP) Site, Southeastern New Mexico.
- 19 SAND78-1596. 2 vols. ERMS 205448. Albuquerque: Sandia National Laboratories.
- 20 Pryke, D.C., and J.H. Rees. 1986. "Understanding the Behaviour of the Actinides Under
- 21 Disposal Conditions: A Comparison between Calculated and Experimental Solubilities."
- 22 Radiochimica Acta, vol. 40: 27–32.
- 23 Qui, S. R., C. Amrhein, M.L. Hunt, R. Pfeffer, B. Yakshinskiy, L. Zhang, T.E. Madey, and J.A.
- 24 Yarmoff. 2001. "Characterization of Uranium Oxide Thin Films Grown from Solution onto Fe 25 Surfaces." Applied Surface Science, vol. 181: 211-34.
- 26 Rabindra, N.R., K.M. Vogel, C.E. Good, W.B. Davis, L.N. Roy, D.A. Johnson, A.R. Felmy, and 27 K.S. Pitzer. 1992. "Activity Coefficients in Electrolyte Mixtures:  $HCl + ThCl_4 + H_2O$  for 5–55
- 28 °C." Journal of Physical Chemistry, vol. 96: 11,065–072.
  - 29 Rai, D., R.G. Strickert, and G.L. McVay. 1982. "Neptunium Concentrations in Solutions 30 Contacting Actinide-Doped Glass." Nuclear Technology, vol. 58: 69-76.
  - 31 Rai, D., and J.L. Ryan. 1982. "Crystallinity and Solubility of Pu(IV) Oxide and Hydrous Oxide 32 in Aged Aqueous Suspensions." Radiochimica Acta, vol. 30: 213-16.
  - 33 Rai, D., J.L. Ryan, D.A. Moore, and R.G. Strickert. 1983. "Am(III) Hydrolysis Constants and 34 Solubility of Am(III) Hydroxide." Radiochimica Acta, vol. 33: 201-06.
  - 35 Rai, D., and J.L. Ryan. 1985. "Neptunium (IV) Hydrous Oxide Solubility under Reducing and 36 Carbonate Conditions." Inorganic Chemistry, vol. 24: 247-51.

- 1 Rai, D., A.R. Felmy, and J.L. Ryan. 1990. "Uranium (VI) Hydrolysis Constants and Solubility
- 2 Products of UO<sub>2</sub>.xH<sub>2</sub>O (am)." *Inorganic Chemistry*, vol. 29: 260–64.
- Rai, D., A.R. Felmy, and R.W. Fulton. 1995. " $Nd^{3+}$  and  $Am^{3+}$  Ion Interaction with Sulfate Ion and Their Influence on NdPO<sub>4</sub>(c) Solubility." *Journal of Solution Chemistry*, vol. 24: 879–95.
- 5 Rai, D., A.R. Felmy, S.M. Sterner, D.A. Moore, M.J. Mason, and C.F. Novak. 1997. "The
- 6 Solubility of Th(IV) and U(IV) Hydrous Oxides in Concentrated NaCl and MgCl<sub>2</sub> Solutions."
- 7 *Radiochimica Acta*, vol. 79: 239–47.
- 8 Rai, D., A.R. Felmy, N.J. Hess, and D.A. Moore. 1998. "A Thermodynamic Model for the
- 9 Solubility of  $UO_2(am)$  in the Aqueous K<sup>+</sup>-Na<sup>+</sup>-HCO<sub>3</sub><sup>-</sup>-CO<sub>3</sub><sup>-2</sup>-OH<sup>-</sup>-H2O System." *Radiochimica* 10 *Acta*, vol. 82: 17–25.
- 11 Rai, D., D.A. Moore, C.S. Oakes, and M. Yui. 2000. "Thermodynamic Model for the Solubility
- of Thorium Dioxide in the Na<sup>+</sup>-Cl<sup>-</sup>-OH<sup>-</sup>-H<sub>2</sub>O System at 23 °C and 90°C." *Radiochimica Acta*,
  vol. 88: 297–306.
- 14 Rao, L., D. Rai, A.R. Felmy, R.W. Fulton, and C.F. Novak. 1996. "Solubility of
- NaNd(CO<sub>3</sub>)<sub>2</sub>·6H<sub>2</sub>O(c) in Concentrated NaCO<sub>3</sub> and NaHCO<sub>3</sub> Solutions." *Radiochimica Acta*, vol.
   75: 141–47.
- 17 Reed, D.T., S. Okajima, L.H. Brush, and M.A. Molecke. 1993. "Radiolytically Induced Gas
- 18 Production in Plutonium-Spiked WIPP Brine." Materials Research Society Symposium
- 19 *Proceedings* (pp. 431–38). Vol. 294. Warrendale, PA: Materials Research Society.
- Reed, D.T., S. Okajima, and M.K. Richmann. 1994. "Stability and Speciation of Plutonium(VI)
  in WIPP Brine." *Radiochimica Acta*, vol. 66/67: 95–101.
- 22 Reed, D.T., and D.R. Wygmans. 1997. Actinide Stability/Solubility in Simulated WIPP Brines
- (March 21). WPO44625. Argonne, IL: Argonne National Laboratory, Actinide Speciation and
   Chemistry Group, Chemical Technology Group.
- Reed, D.T., S.B. Aase, D. Wygmans, and J. E. Banaszak. 1998. "The Reduction of Np(VI) and
  Pu(VI) by Organic Chelating Agents." *Radiochimica Acta*, vol. 82: 109-14.
- Reed, D.T., J.-F. Lucchini, S.B. Aase, and A.J. Kropf. 2006. "Reduction of Plutonium (VI) in
  Brine under Subsurface Conditions." *Radiochimica Acta*, vol. 94: 591–97.
- 29 Reed, D.T., S.E. Pepper, M.K. Richmann, G. Smith, R. Deo, and B.E. Rittmann. 2007.
- 30 "Subsurface Bio-Mediated Reduction of Higher-Valent Uranium and Plutonium." *Journal of*
- 31 *Alloys and Compounds*, vol. 444/445: 376–82.
- 32 Reed, D.T., J.-F. Lucchini, M. Borkowski, and M.K. Richmann. 2009. *Pu(VI) Reduction by*
- 33 Iron under WIPP-Relevant Conditions: Data Summary and Recommendations. LCO-ACP-09,
- 34 LANL\ACRSP Report. Los Alamos, NM: Los Alamos National Laboratory.

- 1 Refait, Ph., and J.-M.R. Génin. 1994. "The Transformation of Chloride-Containing Green Rust
- 2 One into Sulphated Green Rust Two by Oxidation in Mixed Cl<sup>-</sup> and  $SO_4^2$  Aqueous Media."
- 3 *Corrosion Science*, vol. 36, no. 1: 55–65.
- 4 Richmann, M.K. 2008. Letter report to D. Reed (Subject: Eh/pH Diagrams for Am(III), Th(IV)
- 5 and Np(V) Based on the FMT Database and Current PA Assumptions). 21 November 2008. Los
- 6 Alamos National Laboratory, Carlsbad Operations, Carlsbad, NM.
- 7 Rittmann, B.E., J.E. Banaszak, and D.T. Reed. 2002. "Reduction of Np(V) and Precipitation of
- 8 Np(IV) by an Anaerobic Microbial Consortium." *Biodegradation*, vol. 13: 329–42.
- 9 Rösch, F., T. Reimmann, G.V. Buklanov, M. Milanov, V.A. Khalin, and R. Dryer. 1989.
- 10 "Electromigration of Carrier-Free Radionuclides. 13. Ion Mobilities and Hydrolysis of
- 11 <sup>241</sup>Am(III) in Aqueous Inert Electrolytes." *Journal of Radioanalytical Nuclear Chemistry*, vol.
- 12 134: 109–28.
- 13 Runde, W., and J.I. Kim. 1994. Untersuchungen der Übertragbarkeit von Labordaten
- 14 natürliche Verhältnisse. Chemisches Verhalten von drei- und fünfwertigem Americium in
- 15 salinen NaCl-Lösungen. Report RCM-01094, Munich: Institut für Radiochemie, Technische
- 16 Universität München. (Available from National Technical Information Service, 555 Port Royal
- 17 Road, Springfield, VA, 22161, 703/487-4650 as DE 95752244.)
- Runde, W. 2000: "The Chemical Interactions of Actinides in the Environment." *Los Alamos Science*, vol. 26: 330.
- 20 Runde, W., S.D. Conradson, D.W. Efurd, N. Lu, D.E. VanPelt, and C.D. Tait. 2002. "Solubility
- 21 and Sorption of Redox-Sensitive Radionuclides (Np,Pu) in j-13 Water from the Yucca Mountain
- 22 Site: Comparison Between Experiment and Theory." *Applied Geochemistry*, vol. 17: 837–53.
- Ryan, J.L, and D. Rai. 1983. "The Solubility of Uranium (IV) Hydrous Oxide in Sodium
  Hydroxide Solutions under Reducing Conditions." *Polyhedron*, vol. 2: 947–52.
- Sanchez, A.L., J.W. Murray, and T.H. Sibley. 1985. "The Adsorption of Plutonium IV and V
   on Geothite." *Geochimica Cosmochimica Acta*, vol. 49: 2297.
- 27 Sanchez, L.C., and H.R. Trellue. 1996. Memorandum to T. Hicks (Subject: Estimation of
- 28 Maximum RH-TRU Thermal Heat Load for WIPP). 17 January 1996. WPO 31165. U.S.
- 29 Department of Energy, Sandia National Laboratories, Albuquerque, NM.
- 30 Sandino, M.C.A., and B. Grambow. 1994. "Solubility Equilibria in the U(VI)-Ca-K-Cl-H<sub>2</sub>O
- System: Transformation of Schoepite into Becquerelite and Compreignacite." *Radiochim. Acta*,
  vol. 66/67: 37-43.
- 33 Santschi, P.H., K.A. Roberts, and L. Guo. 2002. "Organic Nature of Colloidal Actinides
- Transported in Surface Water Environments." *Environmental Science and Technology*, vol. 36:
   3711–19.

- 1 Schuessler, W., B. Kienzler, S. Wilhelm, V. Neck, and J.I. Kim. 2001. Modeling of Near Field
- 2 Actinide Concentrations in Radioactive Waste Repositories in Salt Formations: Effect of Buffer
- 3 Materials. *Materials Research Society Symposium Proceedings*, vol. 663: 791-98.
- Shannon, R.D. 1976. "Revised Effective Ionic Radii and Systematic Studies of Interatomic
  Distances in Halides and Chalcogenides." *Acta Cryst*, vol. A32: 751–67.
- 6 Siekierski, S. "Comparison of Yttrium, Lanthanides and Actinides in Respect to Unit Cell
- 7 Volumes of Isostructural Compounds and Thermodynamic Functions of Complex Formation."
- 8 Journal of Radioanalytical Nuclear Chemistry, vol. 122: 279–84.
- 9 Silva, R.J., G. Bidoglio, M.H. Rand, P.B. Robouch, H. Wanner, and I. Puigdomenech. 1995.
- 10 Chemical Thermodynamics of Americium. Chemical Thermodynamics Series 2. New York
- 11 Elsevier.
- 12 Skokan, C.K., M.C. Pfeifer, G.V. Keller, and H.T. Anderses. 1987. Studies of Electrical and
- 13 Electromagnetic Methods for Characterizing Salt Properties at the WIPP Site, New Mexico.
- 14 SAND87-7174. Carlsbad NM: Sandia National Laboratories.
- Snider, A.C. 2003a. Verification of the Definition of Generic Weep Brine and the Development
   of a Recipe for This Brine. ERMS 527505. Carlsbad, NM: Sandia National Laboratories.
- 17 Snider A.C. 2003b. "Hydration of Magnesium Oxide in the Waste Isolation Pilot Plant."
- Materials Research Society Symposium Proceedings (pp. 665–70). Vol. 757. Warrendale, PA:
   Materials Research Society.
- Spinks, J.W.T., and R.J. Woods. 1990. "Radiation Sources: The Interaction of Radiation with
  Matter." *Introduction to Radiation Chemistry* (pp. 243–313). New York: Wiley 1990.
- Stadler, S., and J.I. Kim. 1988. "Hydrolysis reactions of Am(III) and Am(V)." *Radiochim. Acta*, 44/45: 39–44.
- 24 Stein, J.S. 2005. Memorandum to L.H. Brush (Subject: Estimate of Volume of Brine in
- Repository that Leads to a Brine Release). 13 April 2005. ERMS 539372. U.S. Department of
   Energy, Sandia National Laboratories, Carlsbad, NM.
- 27 Stoelzel, D.M., and D.G. O'Brien. 1996. Analysis Package for the BRAGFLO Direct Release
- 28 Calculations (Task 4) of the Performance Assessment Analyses Supporting the Compliance
- 29 Certification Application. AP-029. ERMS 240520. Albuquerque: Sandia National
- 30 Laboratories.
- 31 Telander, M.R., and R.E. Westerman. 1993. *Hydrogen Generation by Metal Corrosion in*
- 32 Simulated Waste Isolation Pilot Plant Environments: Progress Report for the Period November
- 33 1989 Through December 1992. SAND92-7347. ERMS 223456. Albuquerque: Sandia National
- 34 Laboratories.

- 1 Telander, M.R., and R.E. Westerman. 1997. *Hydrogen Generation by Metal Corrosion in*
- 2 Simulated Waste Isolation Pilot Plant Environments. SAND96-2538. Albuquerque: Sandia
   2 National Laboratorias
- 3 National Laboratories.
- 4 Torrero, M.E., I. Casas, J. de Pablo, M.C.A. Sandino, and B.A. Grambow. 1994. "Comparison
- 5 Between Unirradiated UO<sub>2</sub>(s) and Schoepite Solubilities in 1 M NaCl Medium." *Radiochimica*
- 6 Acta, vol. 66/67: 29–35.
- 7 Torretto, P., K. Becraft, T. Prussin, K. Roberts, S. Carpenter, D. Hobart, and H. Nitsche. 1995.
- 8 Solubility and Speciation Results from Oversaturation Experiments on Neptunium, Plutonium
- 9 and Americium in a Neutral Electrolyte with a Total Carbonate Similar to Water from Yucca
- 10 *Mountain Region Well UE-25p#1*. Report LA-13018-MS. Los Alamos: Los Alamos National
- 11 Laboratory.
- 12 Tremaine, P.R., J.D. Chen, G.J. Wallace, and W.A. Boivin. 1981. "Solubility of Uranium (IV)
- Oxide in Alkaline Aqueous Solutions to 300°C." *Journal of Solution. Chemistry*, vol. 10: 221–
  30.
- 15 Trolard, F., J.M.R. Genin, M. Abdelmoula, G. Bourrie, B. Humbert, and A. Herbillon. 1997.
- 16 "Identification of a Green Rust mineral in a Reductomorphic Soil by Mossbauer and Raman
- 17 Spectroscopies." *Geochimica Cosmochimica Acta*, vol. 63: 1107–11.
- 18 U.S. Department of Energy (DOE). 1996. *Title 40 CFR Part 191 Compliance Certification*
- 19 Application for the Waste Isolation Pilot Plant (October). 21 vols. DOE/CAO-1996-2184.
- 20 Carlsbad, NM: Carlsbad Area Office.
- 21 U.S. Department of Energy (DOE). 2004. Title 40 CFR Part 191 Compliance Recertification
- 22 Application for the Waste Isolation Pilot Plant (March). 10 vols. DOE/WIPP 2004-3231.
- 23 Carlsbad, NM: Carlsbad Field Office.
- U.S. Department of Energy (DOE). 2006. *Transuranic Waste Baseline Inventory Report*—2004
  (Revision 0). DOE/TRU-2006-3344. Carlsbad, NM: Carlsbad Field Office.
- 26 U.S. Environmental Protection Agency (EPA). 1993. "40 CFR Part 191: Environmental
- 27 Radiation Protection Standards for the Management and Disposal of Spent Nuclear Fuel, High-
- 28 Level and Transuranic Radioactive Wastes; Final Rule." Federal Register, vol. 58 (December
- 29 20, 1993): 66398–416.
- 30 U.S. Environmental Protection Agency (EPA). 2005. Teleconference with U.S. Department of
- 31 Energy (DOE), Sandia National Laboratories (SNL), and Los Alamos National Laboratory
- 32 (LANL) (Subject: Change in U(VI) Solubility Assumption to a Concentration to 1 M). 2 March
   33 2005.
- 34 U.S. Environmental Protection Agency (EPA). 2006. Technical Support Document for Section
- 35 194.24: Evaluation of the Compliance Recertification Actinide Source Term and Culebra
- 36 Dolomite Distribution Coefficient Values (March). Washington, DC: Office of Radiation and
- 37 Indoor Air.

- 1 Van Luik, A.E., M.J. Apted, W.J. Bailey, J.H. Haberman, J.S. Shade, R.E. Guenther, R.J. Serne,
- 2 E.R. Gilbert, R. Peters, and R.E. Williford. 1987. Spent Nuclear Fuel as a Waste Form for
- 3 Geologic Disposal: Assessment and Recommendations on Data and Modeling Needs. PNL-
- 4 6329. Richland, WA: Pacific Northwest Laboratories.
- 5 Villareal, R., J.M. Bergquist, and S.L. Leonard. 2001. *The Actinide Source-Term Waste Test*
- 6 Program (STTP): Final Report. 3 vols. LA-UR-01-6822, LA-UR-01-6912, and LA-UR-01-
- 7 6913. Los Alamos: Los Alamos National Laboratory.
- 8 Wall, N.A., and S.A. Mathews. 2005. "Sustainability of Humic Acids in the Presence of
  9 Magnesium Oxide." *Applied Geochemistry*, vol. 20: 1704–13.
- 10 Walther, C. 2003. "Comparison of Colloid Investigations by Single Particle Analytical
- 11 Techniques: A Case Study on Thorium-Oxyhydroxides." *Colloids and Surfaces A:*
- 12 *Physicochemical Engineering Aspects*, vol. 217: 81–92.
- 13 Wang, Y., and L. Brush. 1996a. Memorandum to M.S. Tierney (Subject: Estimates of Gas-
- 14 Generation Parameters for the Long-Term WIPP Performance Assessment). 26 January 1996.
- 15 ERMS 231943. U.S. Department of Energy, Sandia National Laboratories, Carlsbad, NM.
- 16 Wang, Y., and L.H. Brush. 1996b. Memorandum to M.S. Tierney (Subject: Modify the
- 17 Stoichiometric Factor y in the BRAGFLO to Include the Effect of MgO Added to WIPP
- 18 Repository as a Backfill). 23 February 1996. ERMS 232286. U.S. Department of Energy,
- 19 Sandia National Laboratories, Albuquerque, NM.
- 20 Weiner, R. 1996. Technical memorandum to SWCF-A: Records Center (Subject:
- 21 Documentation Package For: Oxidation State Distribution of Actinides in the Repository). 27
- 22 March 1996. ERMS 235194. U.S. Department of Energy, Sandia National Laboratories,
- 23 Albuquerque, NM.
- White, A.F., A. Yee, and S. Flexser. 1985. "Surface Oxidation-Reduction Kinetics Associated
  with Experimental Basalt-Water Reactions at 25 °C." *Chemical Geology*, vol. 49: 73.
- 26 Wolery, T.J. 1992. EQ3/6, A Software Package for Geochemical Modeling of Aqueous Systems:
- 27 Package Overview and Installation Guide (Version 7.0). UCRL-MA-110662 PT 1. Livermore,
- 28 CA: Lawrence Livermore National Laboratory.
- 29 Wolery, T.J., and S.A. Daveler. 1992. EQ3/6, A Computer Program for Reaction Path
- 30 Modeling of Aqueous Geochemical Systems: Theoretical Manual, User's Guide, and Related
- 31 Documentation (Version 7.0). UCRL-MA-110662-Pt. 4. Livermore, CA: Lawrence Livermore
- 32 National Laboratory.
- 33 Xiong, Y. 2005. E-mail to J.F. Kanney and J.J. Long (Subject: Release of
- 34 FMT\_050405.CHEMDAT). 5 April 2005. ERMS 539304. U.S. Department of Energy, Sandia
- 35 National Laboratories, Carlsbad, NM.

- 1 Xiong, Y., E.J. Nowak, and L.H. Brush. 2005. Updated Uncertainty Analysis of Actinide
- 2 Solubilities for the Response to EPA Comment C-23-16, Rev. 1. ERMS 539595 (supersedes
- 3 ERMS 538219). Carlsbad, NM: Sandia National Laboratories.
- 4 Xiong, Y., and A.S. Lord. 2008. "Experimental Investigations of the Reaction Path in the MgO-
- 5  $CO_2$ -H<sub>2</sub>O System in Solution with Various Ionic Strengths, and Their Applications to Nuclear
- 6 Waste Isolation." Applied Geochemistry, vol. 23: 1634–59.
- 7 Yajima, T., Y. Kawamura, and S. Ueta. 1995. "Uranium(IV) Solubility and Hydrolysis
- 8 Constants Under Reduced Conditions." Materials Research Society Symposium Proceedings,
- 9 (pp. 1137–42). Vol. 353. Warrendale, PA: Materials Research Society.
- 10 Yamamura, T., A. Kitamura, A. Fukui, S. Nishikawa, T. Yamamoto, and H. Moriyama. 1998.
- 11 "Solubility of U(VI) in Highly Basic Solutions." *Radiochimica Acta*, vol. 83: 139–146.
- 12 Yamazaki, H., B. Lagerman, V. Symeopoulos, and G.R. Choppin. 1992. "Solubility of Uranyl
- 13 in Brine." Radioactive Waste Management, vol. 1992: 1607–11.
- 14 Zavarin, M., A.B. Kersting, P. Zhao, E.R. Sylwester, P.G. Allen, and R.W. Williams. 2003.
- 15 "Plutonium Colloid-Facilitated Transport in the Environment-Experimental and Transport
- 16 Modeling: Evidence for Plutonium Migration Mechanisms." *Plutonium Futures—The Science*
- 17 Conference Proceedings (pp. 102–04.), G.D. Jarvinen, ed.
- 18 Zitomer, D.H., and R.E. Speece. 1993. "Sequential Environments for Enhanced
- Biotransformation of Aqueous Contaminants." *Environmental Science and Technology*, vol. 27:
   227.